





2021 HOCKEY EAST MEN'S SEMIFINALS MEDIA INFORMATION







PRESS RELEASE

contact: Brian Smith I bsmith@hockeyeastonline.com I 339.227.2988 I @BriSmi22 The Hockey East Association I 591 North Avenue #2 I Wakefield, MA I 01880 I

FOR IMMEDIATE RELEASE: MARCH 16, 2021

Spencer Knight Named Hockey East Player of the Year

Lopina, Nesterenko Tabbed Co-Rookies of the Year, York is Top Coach

WAKEFIELD, Mass. - The Hockey East Association announced today that Boston College sophomore goaltender **Spencer Knight** (Darien, Conn.) has been awarded the honor of 2020-21 Hockey East Player of the Year.

Alongside Knight, two first-year forwards, Massachusetts' **Josh Lopina** (Minook, III.) and Boston College's **Nikita Nesterenko** (Brooklyn, N.Y.) have been tabbed Pro Ambitions Co-Rookies of the Year, while Eagles Head Coach **Jerry York** was voted the league's best coach for the fifth time in his career.

Knight becomes the first Boston College netminder to win the league's top individual award outright after Thatcher Demko shared the honors in 2015-16. During the Hockey East regular season, Knight led the league with 15 wins, five more than any other goalie, and a 15-2-1 record. His .937 save percentage was tied for tops in Hockey East and was third-best in the NCAA while he carried a 1.99 goals against average which was second-best among all league backstops. Knight faced 570 shots in his 18 starts, the third-highest total of any league netminder, making 534 saves across 1087:35 of work to average nearly 30 saves per game. He began the season with an 11-game personal unbeaten streak (10-0-1) and did not drop a game until February 6. The sophomore netminder posted 10 games of at least 30 saves, including four straight to start the year, including consecutive shutouts of then-No. 12 Providence College. He was tabbed the Stop It Goaltender of the Month for November and December 2020 and Hockey East Army ROTC Player of the Week on December 7. He was named a finalist for the Mike Richter Award, given annually to the top men's goaltender in NCAA Ice Hockey, for the second straight year on February 26. Knight spent a month of the season with the U.S. National Junior Team where he won the gold medal as the starting goaltender at the World Junior Championship. During the tournament, the recorded three shutouts for the red, white, and blue, the most by any goaltender in the history of a single tournament. The 13th overall selection of the Florida Panthers in the 2019 NHL Entry Draft stopped all 34 shots he faced in the gold medal game, marking the first shutout in the championship game of the World Juniors since 2012. The shutout also marked the first shutout by a USA team in the World Junior Championship medal round and gave Knight sole ownership of the most career shutouts for a Team USA netminder in the tournament.

Lopina is the first Massachusetts Minuteman to be named Hockey East Pro Ambitions Rookie of the Year. The first-year center won more faceoffs than any other rookie in the NCAA during the 2020-21 regular season, claiming victory at the dot 244 times. His 244 wins were third-most of any player in Hockey East and the 10th-highest total of any skater nationally. His seven goals tied for the most among his league classmates and included more power-play strikes than any other conference first-year player. The Minooka, Illinois native led all national freshman with 116 faceoff wins across November and December, 53 more wins than the next closest rookie. In the first two months of the year, Lopina paced all Hockey East rookies with four goals, seven assists, three power-play goals, four power-play points, and 116 faceoff wins. He netted the first game-winning goal of his career on Dec. 20 against Vermont and enjoyed a three-game point streak during which he has compiled five points and four assists, including one game-winning helper.

Nesterenko led all Hockey East freshmen in goals (7), assists (11), points (18), points per game (0.86), and shorthanded goals (1) during the regular season. The Brooklyn, New York native began his Eagles career with a five-game point streak during which he racked up three goals and four assists for seven points and netted a goal in three consecutive contests. He posted five games with at least two points, including consecutive outings on December 5 and 11 with one goal and three assists. In the 14 games in which Nesterenko has recorded a point, the Eagles are 12-2-0. He posted a plus-14 on-ice rating during the regular season, finishing seventh among all skaters in the conference. His 18 points were the 14th-highest total in Hockey East while is 0.86 points per game finished 10th among all national first-year players in the NCAA during the regular season. Nesterenko was named Pro Ambitions Rookie of the Week on Jan. 18 after a one-goal, two-point night in a 5-3 win at Merrimack. He scored a shorthanded tally just 55 seconds into the second period before assisting on the game-winning goal with just four minutes left in regulation. He was honored again after scoring the game-winning goal in Sunday's Hockey East Quarterfinal win over New Hampshire

York has earned his fifth nod as the league's top coach after leading the Eagles to a 16-4-1 record and the top seed in the Hockey East Tournament for the 10th time during his tenure. York's offense scored 3.90 goals per game, the second highest total in the NCAA during the regular season, while allowing just 2.19 goals per game, second-best in Hockey East. The Eagles' penalty kill operated at a rate of 85.8%, good for second in the conference and 11th nationally and scored a national-best eight shorthanded goals, nearly double any another team in the country.

All four award winners can be seen in action on Wednesday during the Hockey East Semifinals. Boston College will host UMass Lowell at 4:30 p.m. while Providence visits Massachusetts at 7:00 p.m. Both games will air live on NESN and stream worldwide on SportsLive. **Tom Caron** and **Billy Jaffe** will be on the call in Chestnut Hill before **Tyler Murray** and **Jim Connelly** will handle duties in Amherst. **Adam Pellerin** and **Andrew Raycroft** will serve as intermission hosts.

HOCKEY EAST

























PRESS RELEASE

contact: Brian Smith I bsmith@hockeyeastonline.com I 339.227.2988 I @BriSmi22
The Hockey East Association I 591 North Avenue #2 I Wakefield, MA I 01880 I

FOR IMMEDIATE RELEASE: MARCH 11, 2021

Hockey East Names Men's Pro Ambitions All-Rookie Team

Six Other Award Winners Announced for 2020-21 Season

WAKEFIELD, Mass. - The Hockey East Association today announced the 2020-21 Pro Ambitions All-Rookie Team and six other season-long awards as voted by the men's league's 11 head coaches as part of the celebration of the 36th annual Hockey East Tournament.

The 2020-21 Pro Ambitions All-Rookie Team consists of seven players, including one unanimous selection in Boston University forward **Luke Tuch** (Baldwinsville, N.Y.) The rest of the team includes goaltender **Drew Commesso** (Norwell, Mass./Boston University), defenseman **Eamon Powell** (Marcellus, N.Y./Boston College), and forwards **Gunnarwolfe Fontaine** (East Greenwich, R.I./Northeastern), **Alex Jefferies** (Lunenberg, Mass./Merrimack), **Josh Lopina** (Minooka, III./Massachusetts) and **Nikita Nesterenko** (Brooklyn, N.Y./Boston College).

Also recognized is a pair of defensive awards, as Boston College sophomore **Drew Helleson** (Farmington, Minn.) has been named the '47 Best Defensive Defenseman and Boston College junior captain **Marc McLaughlin** (North Billerica, Mass.) was voted Gladiator Custom Mouthquards Best Defensive Forward.

Two statistical awards have been formally announced, including the league's top scorer in UConn junior forward **Jonny Evans** (North Delta, B.C./14g, 14a, 28p.) The PNC Bank Three Stars Award ended in a three-way tie between Evans, McLaughlin, and Northeastern sophomore forward **Aidan McDonough** (Milton, Mass.) Each player racked up 20 points in the PNC Bank Three Stars Award rankings, compiling the total number of points earned when named a first, second, or third star of the game in Hockey East contests.

Hockey East's two sportsmanship awards have been bestowed upon New Hampshire senior forward **Patrick Grasso** (Ankeny, Iowa), who will be presented with the Len Ceglarski Sportsmanship Award, given by the league to one player who has consistently demonstrated superior conduct and sportsmanship on the ice. The Massachusetts Minutemen will be acknowledged with the Charlie Holt Team Sportsmanship Award for accruing the fewest average penalty minutes per Hockey East game.

The 2021 Men's Tournament continues with quarterfinals on Sunday, March 14 at the campus of the higher seeds. Semifinals are slated to take place on Wednesday, March 17 with the championship game held on Saturday, March 20 to determine the winner of the 2021 Lamoriello Trophy and an automatic berth into the NCAA Tournament. For a full schedule and television information, visit HockeyEastOnline.com.

Hockey East will announce the 2020-21 All-Star Teams tomorrow, Friday, March 12 at 11:00 a.m. The league will then announce finalists for the Player, Rookie, and Coach of the Year awards on Sunday, March 14 prior to the start of the quarterfinals. The winners of those awards will be revealed on Wednesday, March 17 at 1:00 p.m.

Pro Ambitions All-Rookie Team (7)

G: Drew Commesso, Boston University

D: Eamon Powell, Boston College

F: Gunnarwolfe Fontaine, Northeastern

F: Alex Jefferies, Merrimack

F: Josh Lopina, Massachusetts

F: Nikita Nesterenko, Boston College

F: Luke Tuch, Boston University *

*unanimous selection

Len Ceglarski Sportsmanship Award

Patrick Grasso, New Hampshire (Sr., F; Ankeny, Iowa)

Runner-up:

Marc McLaughlin, Boston College (Jr., F; North Billerica, Mass.)

Charlie Holt Team Sportsmanship Award

Massachusetts Minutemen

Runner-up: Vermont Catamounts

47 Best Defensive Defenseman Award

Drew Helleson, Boston College (So., Farmington, Minn.)

Runner-up:

Marc Del Gaizo, Massachusetts (Jr., Basking Ridge, N.J.)

Hockey East Scoring Champion

Jonny Evans, UConn (Jr., F; North Delta, B.C.) 14g. 14a. 28p

Runners-up:

Matt Boldy, Boston College (So., F; Millis, Mass./10g, 14a)

Zach Solow, Northeastern (Sr., F; Naples, Fla./11g, 13a)

Bobby Trivigno, Massachusetts (Jr., F; Setauket, N.Y./8g, 16a)

Gladiator Custom Mouthguards Best Defensive Forward Award

Marc McLaughlin, Boston College (Jr., North Billerica, Mass.)

Runner-up:

Logan Cockerill, Boston University (Sr., Brighton, Mich.)

PNC Bank Three Stars Award

Jonny Evans, UConn (Jr., F; North Delta, B.C.)

Aidan McDonough, Northeastern (So., F; Milton, Mass.)

Marc McLaughlin, Boston College (Jr., F; North Billerica, Mass.)

HOCKEY EAST

























PRESS RELEASE

contact: Brian Smith I bsmith@hockeyeastonline.com I 339.227.2988 I @BriSmiHE The Hockey East Association I 591 North Avenue #2 I Wakefield, MA I 01880

FOR IMMEDIATE RELEASE: MARCH 12, 2021

Hockey East Names 2020-21 Men's All-Star Teams

League Honors Three All-Star Teams During 36th Annual Tournament

WAKEFIELD, Mass. - The Hockey East Association announced its 2020-21 Men's All-Star Teams as voted by the league's 11 head coaches as part of the celebration of the 36th annual Hockey East Tournament.

The lone unanimous selection as a 2020-21 Hockey East First Team All-Star was Boston College sophomore goaltender **Spencer Knight** (Darien, Conn.), who also picks up Stop It Goaltender of the Year accolades for his accomplishment. The rest of the First Team is rounded out by defensemen **David Farrance** (Victor, N.Y./Boston University) and **Drew Helleson** (Farmington, Minn./Boston College) and forwards **Matt Boldy** (Millis, Mass./Boston College), **Jonny Evans** (North Delta, B.C./UConn), and **Bobby Trivigno** (Setauket, N.Y./Massachusetts.)

Comprising the Hockey East All-Star Second Team are goaltender **Filip Lindberg** (Espoo, Finland/Massachusetts), defensemen **Jordan Harris** (Haverhill, Mass./Northeastern) and **Zac Jones** (Glen Allen, Va./Massachusetts), and forwards **Jackson Pierson** (Zionsville, Indiana/New Hampshire), **Zach Solow** (Naples, Fla./Northeastern), and **Tyce Thompson** (Milford, Conn./Providence.)

Recognized as Hockey East All-Star Third Team members are **Tomáš Vomáčka** (Trutnov, Czech Republic/UConn), defensemen **Marc Del Gaizo** (Basking Ridge, N.J./Massachusetts) and **Matt Kessel** (Bloomfield Hills, Mich./Massachusetts), and forwards **Angus Crookshank** (North Vancouver, B.C./New Hampshire), **Jachym Kondelik** (Budějovice, Czech Republic/UConn), and **Marc McLaughlin** (North Billerica, Mass../Boston College.)

The 2021 Men's Tournament continues with quarterfinals on Sunday, March 14 at the campus of seeds 1-4. Semifinals are slated to take place on Wednesday, March 17 with the championship game held on Saturday, March 20 to determine the winner of the 2021 Lamoriello Trophy and an automatic berth into the NCAA Tournament. For a full schedule and television information, visit HockeyEastOnline.com.

Hockey East will announce the finalists for the Player, Rookie, and Coach of the Year awards on Sunday, March 14 prior to the start of the guarterfinals. The winners of those awards will then be revealed on Wednesday, March 17 at 1:00 p.m.

2020-21 HOCKEY EAST ALL-STARS

First-Team All-Stars

- G: Spencer Knight, Sophomore, Boston College *
- D: David Farrance, Senior, Boston University
- D: Drew Helleson, Sophomore, Boston College
- F: Matt Boldy, Sophomore, Boston College
- F: Jonny Evans, Junior, UConn
- F: Bobby Trivigno, Junior, Massachusetts

Second-Team All-Stars

- G: Filip Lindberg, Junior, Massachusetts D: Jordan Harris, Junior, Northeastern
- D: Zac Jones, Sophomore, Massachusetts
- F: Jackson Pierson, Junior, New Hampshire
- 1. Jackson Fleison, Junior, New Hampshire
- F: Zach Solow, Senior, Northeastern
- F: Tyce Thompson, Junior, Providence

Third-Team All-Stars

- G: Tomas Vomacka, Junior, UConn
- D: Marc Del Gaizo, Junior, Massachusetts
- D: Matt Kessel, Sophomore, Massachusetts
- F: Angus Crookshank, Junior, New Hampshire
- F: Jachym Kondelik, Junior, UConn
- F: Marc McLaughlin, Junior, Boston College

2021 Hockey East Men's Tournament Schedule

		-			
Day	Date	Away	Home	Time	TV/Streaming
Sun.	March 14	#7 UMass Lowell	#2 Boston University	1:00 p.m.	NESN+/SportsLive
Sun.	March 14	#5 Providence	#4 UConn	3:30 p.m.	SportsLive
Sun.	March 14	#9 New Hampshire	#1 Boston College	4:30 p.m.	NESN/SportsLive
Sun.	March 14	#6 Northeastern	#3 Massachusetts	4:30 p.m.	NESN+/SportsLive
Wed.	March 17	Semifinal #1		4:30 p.m.	NESN/SportsLive
Wed.	March 17	Semifinal #2		7:00 p.m.	NESN/SportsLive
Sat.	March 20	Championship Game		7:00 p.m.	NESN/SportsLive

all games tentative and subject to change

HOCKEY EAST























^{*}denotes unanimous selection

TOURNAMENT QUICK REFERENCE

YEAR	CHAMPIONSHIP GAME	TOURNAMENT MVP
1985	Providence 2, Boston College 1 (20T)	Chris Terreri - PC
1986	Boston University 9, Boston College 4	Peter Marshall - BU
1987	Boston College 4, Maine 2	Brian Leetch - BC
1988	Northeastern 4, Maine 3	Bruce Racine - NU
1989	Maine 5, Boston College 4	Bob Beers - Maine
1990	Boston College 4, Maine 3	Scott LaGrand - BC
1991	Boston University 4, Maine 3 (OT)	Shawn McEachern - BU
1992	Maine 4, New Hampshire 1	Scott Pellerin - Maine
1993	Maine 5, Boston University 2	Jim Montgomery - Maine
1994	Boston University 3, UMass Lowell 2	Dwayne Roloson - UML
1995	Boston University 3, Providence 2	Bob Bell - PC
1996	Providence 3, Maine 2	Joe Hulbig - PC
1997	Boston University 4, New Hampshire 2	Michel Larocque - BU
1998	Boston College 3, Maine 2	Marty Reasoner - BC
1999	Boston College 5, New Hampshire 4 (OT)	Blake Bellefeuille - BC
2000	Maine 2, Boston College 1	Niko Dimitrakos - Maine
2001	Boston College 5, Providence 3	Chuck Kobasew - BC
2002	New Hampshire 3, Maine 1	Darren Haydar - UNH
2003	New Hampshire 1, Boston University 0 (OT)	Sean Fields - BU
2004	Maine 2, UMass 1 (3OT)	Jimmy Howard - Maine
2005	Boston College 3, New Hampshire 1	Brian Boyle - BC
2006	Boston University 2, Boston College 1 (OT)	David Van der Gulik - BU
2007	Boston College 5, New Hampshire 2	Brock Bradford - BC
2008	Boston College 4, Vermont 0	Nathan Gerbe - BC
2009	Boston University 1, UMass Lowell 0	Kieran Millan - BU
2010	Boston College 7, Maine 6 (OT)	Matt Lombardi - BC
2011	Boston College 5, Merrimack 3	Cam Atkinson - BC
2012	Boston College 4, Maine 1	Johnny Gaudreau - BC
2013	UMass Lowell 1, Boston University 0	Connor Hellebuyck - UML
2014	UMass Lowell 4, New Hampshire 0	Connor Hellebuyck - UML
2015	Boston University 5, UMass Lowell 3	Jack Eichel - BU
2016	Northeastern 3, UMass Lowell 1	Kevin Boyle - UML
2017	UMass Lowell 4, Boston College 3	C.J. Smith - UML
2018	Boston University 2, Providence 0	Jake Oettinger - BU
2019	Northeastern 3, Boston College 2	Cayden Primeau - NU
2020	No Tournament Held (COVID-19 Pandemic)	

TOURNAMENT BREAKDOWN

Team	App.	Record	Titles	Last	2nd	Semis	MVPs
Boston College	36	74-34-2	11	2012	7	26	11
Boston University	36	76-42-1	9	2018	3	25	8
UConn	5	0-9-0	0	-	-	-	-
Maine	34	56-45-0	5	2004	9	19	5
Massachusetts	23	15-37-0	0	_	1	5	0
UMass Lowell	32	48-51-3	3	2017	4	19	5
Merrimack	23	15-42-0	0	_	1	2	0
New Hampshire	34	55-49-2	2	2003	6	17	1
Northeastern	29	31-45-1	3	2019	0	10	2
Providence	33	42-51-1	2	1996	3	16	3
Vermont	13	18-26-0	0	_	1	3	0

2019 HOCKEY EAST TOURNAMENT

QUARTERFINALS (best-of-three series)

No. 1 Massachusetts def. No. 8 New Hampshire, 5-4 (2OT), 6-0 No. 7 Boston College def. No. 2 Providence, 4-5 (OT), 4-3 (OT), 2-1 No. 3 Northeastern def. No. 6 Maine, 2-1 (OT), 2-1 No. 5 Boston University def. No. 4 UMass Lowell, 3-0, 4-6, 4-1

SEMIFINALS

No. 7 Boston College def. No. 1 Massachusetts, 3-0 No. 3 Northeastern def. No. 2 Boston University, 2-1 OT

CHAMPIONSHIP

No. 3 Northeastern def. No. 7 Boston College, 3-2 $\,$

Steve Nazro All-Tournament Team

- G: Cayden Primeau, NU (So.) MVP
- D: Jeremy Davies, NU (Jr.)
- D: Ryan Shea, NU (Jr.)
- F: David Cotton, BC (Jr.)
- F: Brandon Hawkins, NU (Sr.)
- F: Zach Solow, NU (So.)

The 2020 Hockey East Tournament was canceled due to the COVID-19 pandemic.

REGULAR SEASON QUICK REFERENCE

Year	Season	Player	Rookie	Coach	Scoring	GAA
	Champion	of the Year	of the Year	of the Year	Leader	<u>Leader</u>
1984-85	Boston College	Chris Terreri	Ken Hodge	Len Ceglarski	Tim Army, PC	Chris Terreri, PC
	24-9-1	Providence	Boston College	Boston College	60 points	3.49 GAA
1985-86	Boston College	Scott Harlow	Scott Young, BU	Jack Parker	Scott Harlow, BC	Scott Gordon, BC
	23-9-2	Boston College	Al Loring, ME	Boston University	67 points	3.42 GAA
1986-87	Boston College	Brian Leetch	Brian Leetch	Bill Riley, Jr.	Craig Janney, BC	Scott King, ME
	26-6-0	Boston College	Boston College	Lowell	74 points	3.06 GAA
1987-88	Maine	Mike McHugh	Mario Thyer	Shawn Walsh	David Capuano, ME	Scott King, ME
	20-4-2	Maine	Maine	Maine	59 points	2.97 GAA
1988-89	Boston College	Greg Brown	Rob Gaudreau, PC	Fern Flaman	Tim Sweeney, BC	David Littman, BC
	16-6-4	Boston College	Scott Pellerin, ME	Northeastern	48 points	3.04 GAA
1989-90	Boston College	Greg Brown	Scott Cashman	Shawn Walsh (2)	David Emma, BC	Scott King, ME
	15-6-0	Boston College	Boston University	Maine	44 points	2.35 GAA
1990-91	Boston College 16-5-0	David Emma Boston College	Jeff Levy New Hampshire	Dick Umile New Hampshire	David Emma, BC 51 points	Scott LaGrand, BC 3.02 GAA
1991-92	New Hampshire	Scott Pellerin	Ian Moran, BC	Jack Parker (2)	Mike Boback, PC	Derek Herlofsky, BU
	15-4-2	Maine	Craig Darby, PC	Boston University	39 points	2.45 GAA
1992-93	Maine	Paul Kariya	Paul Kariya	Shawn Walsh (3)	Paul Kariya, ME	Garth Snow, ME
	22-1-1	Maine	Maine	Maine	63 points	2.01 GAA
1993-94	Boston University	Dwayne Roloson	Greg Bullock	Bruce Crowder	Mike Pomichter, BU	Derek Herlofsky, BU
	21-3-0	UMass Lowell	UMass Lowell	UMass Lowell	33 points	2.27 GAA
1994-95	BU 16-5-3	Chris Imes	Mark Mowers	Shawn Walsh (4)	Greg Bullock, UML	Blair Allison, ME
	Maine 15-3-6	Maine	New Hampshire	Maine	47 points	2.72 GAA
1995-96	Boston University	Jay Pandolfo	Marty Reasoner	Bruce Crowder (2)	Chris Drury, BU	Tom Noble, BU
	17-5-2	Boston University	Boston College	UMass Lowell	42 points	2.89 GAA
1996-97	BU 16-4-4	Chris Drury	Greg Koehler	Dick Umile (2)	Chris Drury, BU	Michel Larocque, BU
	UNH 18-6-0	Boston University	UMass Lowell	New Hampshire	41 points	2.57 GAA
1997-98	Boston University	Chris Drury	Brian Gionta	Bruce Crowder (3)	Tom Nolan, UNH (42)	Michel Larocque, BU
	18-4-2	Boston University	Boston College	Northeastern	Marty Reasoner, BC	1.74 GAA
1998-99	New Hampshire	Jason Krog	Darren Haydar	Dick Umile (3)	Jason Krog, UNH	Ty Conklin, UNH
	18-3-3	New Hampshire	New Hampshire	New Hampshire	53 points	1.64 GAA
1999-00	Boston University	Ty Conklin, UNH	Rick DiPietro	Jack Parker (3)	Cory Larose, ME	Scott Clemmensen, BC
	15-3-6	Mike Mottau, BC	Boston University	Boston University	33 points	1.98 GAA
2000-01	Boston College	Brian Gionta	Chuck Kobasew	Paul Pooley	Brian Gionta, BC	Ty Conklin, UNH
	17-5-2	Boston College	Boston College	Providence	35 points	1.83 GAA
2001-02	New Hampshire	Darren Haydar	Sean Collins	Dick Umile (4)	Darren Haydar, UNH	Mike Ayers, UNH
	17-4-3	New Hampshire	New Hampshire	New Hampshire	42 points	1.79 GAA
2 002-03	BC 16-6-2	Mike Ayers, UNH	Jimmy Howard	Don Cahoon	Ben Eaves, BC	Matti Kaltiainen, BC
	UNH 15-5-4	Ben Eaves, BC	Maine	Massachusetts	42 points	2.20 GAA, .898 save%
2003-04	Boston College	Steve Saviano	Michel Léveillé	Jerry York	Ryan Shannon, BC	Jimmy Howard, ME
	17-4-3	New Hampshire	Maine	Boston College	Tony Voce, BC (27 points)	1.15 GAA, .953 save%
2004-05	Boston College	Patrick Eaves	Peter Vetri	Jack Parker (4)	Jason Guerriero, NU	Matti Kaltiainen, BC
	14-3-7	Boston College	UMass Lowell	Boston University	34 points	1.81 GAA, .921 save%

REGULAR SEASON QUICK REFERENCE

Year	Season	Player	Rookie	Coach	Scoring	GAA
	Champion	of the Year	of the Year	of the Year	Leader	Leader
2005-06	Boston University	Chris Collins	Brandon Yip	Jack Parker (5)	Chris Collins, BC	Cory Schneider, BC
	17-7-3	Boston College	Boston University	Boston University	39 points	1.96 GAA, .932 save%
2006-07	New Hampshire	John Curry	Teddy Purcell	Dick Umile (5)	Brian Boyle, BC	John Curry, BU
	18-7-2	Boston University	Maine	New Hampshire	37 points	1.85 GAA, .934 save%
2007-08	New Hampshire	Kevin Regan	Colin Wilson	Kevin Sneddon	Bryan Ewing, BU	Kevin Regan, UNH
	19-5-3	New Hampshire	Boston University	Vermont	35 points	1.83 GAA, .940 save%
2008-09	Boston University	Brad Thiessen	Kieran Millan	Greg Cronin	James Marcou, UMass	Brad Thiessen, NU
	18-5-4	Northeastern	Boston University	Northeastern	Colin Wilson, BU 35 points	2.09 GAA, .932 save%
2009-10	New Hampshire	Bobby Butler	Stephane Da Costa	Mark Dennehy, MC	Bobby Butler, UNH	Carter Hutton, UML
	15-6-6	New Hampshire	Merrimack	Dick Umile, UNH (6)	Gustav Nyquist, ME 41 points	2.35 GAA, .925 save%
2010-11	Boston College	Paul Thompson	Charlie Coyle	Jerry York (2)	Paul Thompson, UNH	John Muse, BC
	20-6-1	New Hampshire	Boston University	Boston College	42 points	1.84 GAA, .933 save%
2011-12	Boston College	Spencer Abbott	Scott Wilson	Norm Bazin	Spencer Abbott, ME	Parker Milner, BC
	19-7-1	Maine	UMass-Lowell	UMass Lowell	38 points	1.85 GAA, .928 save%
2012-13	UMass Lowell	Johnny Gaudreau	Jon Gillies	Norm Bazin (2)	Johnny Gaudreau, BC	Connor Hellebuyck
	16-9-2	Boston College	Providence	UMass Lowell	36 points	1.38 GAA, .948 save%
2013-14	Boston College 16-2-2	Johnny Gaudreau Boston College	Mario Puskarich Vermont	Jerry York (3) Boston College	Johnny Gaudreau, BC 36 points	Thatcher Demko, BC 1.35 GAA, .948 save%
2014-15	Boston University	Jack Eichel	Jack Eichel	David Quinn	Jack Eichel, BU	Jon Gillies, PC
	14-5-3	Boston University	Boston University	Boston University	44 points	1.74 GAA, .939 save%
2015-16	BC 15-2-5	Thatcher Demko - BC	Colin White	Nate Leaman	Andrew Poturalski, UNH	Nick Ellis, PC
	PC 16-3-3	Kevin Boyle - UML	Boston College	Providence	31 points	1.80 GAA, .936 save%
2016-17	UML 14-7-1 BU 13-6-3 BC 13-6-3	Zach Aston-Reese Northeastern	Clayton Keller Boston University	Norm Bazin (3) UMass Lowell	Tyler Kelleher, UNH 37 points	Jake Oettinger, BU 2.09, .927 save%
2017-18	Boston College	Adam Gaudette	Logan Hutsko	Jerry York (4)	Adam Gaudette, NU	Cayden Primeau, NU
	18-6-0	Northeastern	Boston College	Boston College	35 points	1.79 GAA, .937 save%
2018-19	Massachusetts	Cale Makar	Joel Farabee	Greg Carvel	Mitchell Chaffee, UMass	Hayden Hawkey, PC
	18-6-0	Massachusetts	Boston University	Massachusetts	31 points	1.74 GAA, .923 save%
2019-20	Boston College	Jeremy Swayman	Alex Newhook	Dennis "Red" Gendron	Jack Dugan, PC	Matt Murray, UMA
	17-6-1	Maine	Boston College	Maine	35 points	1.88 GAA, .917 save%
2020-21	No Champion Awarded (COVID-19)				Jonny Evans, UConn 28 points	Filip Lindberg, UMA 1.61 GAA, .937 save%

All-Time Regular Season Records

School	Seasons	Games	W	L	T	OW-OL	SW
Boston College	37	922	544	289	89	3-2	0
Boston University	37	915	508	293	114	3-1	1
UConn	7	160	61	80	19	1-4	2
Maine	37	916	457	361	98	0-1	2
Massachusetts	27	660	215	379	66	1-1	1
UMass Lowell	37	917	378	448	91	1-1	0
Merrimack	32	767	211	469	87	0-1	0
New Hampshire	37	922	422	361	118	3-2	2
Northeastern	37	921	352	453	116	1-0	3
Notre Dame*	4	86	46	27	13		
Providence	37	924	381	422	121	0-0	2
Vermont	16	386	126	194	66	0-0	0

^{*}former member as of March 10, 2021

TOURNAMENT COACHING RECORDS

Coach	School	Years	Games	Record	Titles
Jerry York *	Boston College	1995-	88	64-23-1	9 ('98, '99, '01, '05, '07, '08, '10, '11, '12)
Jack Parker	Boston University	1985 - 2013	98	62-35-1	7 ('86, '91, '94, '95, '97, '06, '09)
Dick Umile	New Hampshire	1991 - 2018	93	51-41-1	2 ('02, '03)
Shawn Walsh	Maine	1985 - 2001 ^	45	31-14	4 ('89, '92, '93, '00)
Tim Whitehead	Career <i>UMass Lowell</i>	1997 - 2013 <i>1997-2001</i>	49 <i>14</i>	24-24-1 <i>6-7-1</i>	1 ('04)
	Maine	2001-2013	35	18-17-0	1 ('04)
Norm Bazin *	UMass Lowell	2012 -	33	22-11	3 ('13, '14, '17)
Kevin Sneddon	Vermont	2004 - 2020	43	18-25	
Nate Leaman *	Providence	2012 -	29	17-12	
Jim Madigan *	Northeastern	2012 -	23	15-8	2 ('16, '19)
Paul Pooley	Providence	1995 - 2005	32	13-19	1 ('96)
David Quinn	Boston University	2013 - 2018	16	12-4	2 ('15, '18)
Mark Dennehy	Merrimack	2006 - 2018	29	12-17	
Len Ceglarski	Boston College	1985 - 1992	18	10-7-1	2 ('87, '90)
Bruce Crowder	Career	1992-96, 2005-11	29	10-19-1	
	UMass Lowell Northeastern	1992 - 1996 2005 - 11	16 14	8-7-1 2-12-0	
Mike McShane	Providence	1986 - 1994	23	9-13-1	
Jeff Jackson	Notre Dame	2014 -	16	8-8	
Greg Cronin	Career	1996, 2005-11	17	8-9	
-	Maine Northeastern	1996 ^ 2005 - 11	4 13	3-1 5-8	
Don "Toot" Cahoon	Massachusetts	2001 - 2012	25	8-17	
Blaise McDonald	UMass Lowell	2001 - 2011	22	7-15	
Greg Carvel *	Massachusetts	2016 -	11	5-6	
Fern Flaman	Northeastern	1985 - 89	12	5-7	1 ('88)
Fernie Flaman	Northeastern	1985 - 1989	12	5-7	
Bill Riley	UMass Lowell	1985 - 1991	16	5-10-1	
Steve Stirling	Providence	1985	4	4-0	1 ('85)
Steve Cedorchuk	Boston College	1993 - 1994	4	4-0	
Steve Stirling	Providence	1985	4	4-0	
Red Gendron *	Maine	2013 -	17	4-13	
Ron Anderson	Merrimack	1985 - 1998	16	3-13	
Albie O'Connell *	Boston University	2019 -	5	2-3	-
Bob Kullen	New Hampshire	1987-1990	5	2-3	
Don McKenney	Northeastern	1990 - 1991	5	2-3	
Ben Smith	Northeastern	1992 - 1996	10	2-7-1	-
Mike Souza *	New Hampshire	2019 -	4	1-3	-
Charlie Holt	New Hampshire	1985 - 1986	4	1-2	-
John Micheletto	Massachusetts	2013 - 2016	6	1-5	-
Joe Mallen	Massachusetts	1994 - 2000	10	1-9	
Scott Borek *	Merrimack	2019 -	0	0-0	
Todd Woodcroft *	Vermont	2021 -	1	0-1	
Tim Army	Providence	2006 - 2011	6	0-6	
Mike Cavanaugh *	UConn	2014 -	9	0-9	-
Chris Serino	Merrimack	1999 - 2005	12	0-12	-

ALL-TIME TOURNAMENT RESULTS

Season	Opening Round	Quarterfinals	Semifinals	Final	Consolation
1985	-	No. 5 UL def. No. 4 UNH (7-6, 4-8, 1-0) No. 2 BU def. No. 7 ME (7-4, 4-2) No. 3 PC def. No. 6 NU (3-2, 3-0)	No. 3 PC def. No. 2 BU (5-2) No. 1 BC def. No. 5 UL (6-5)	No. 3 PC def. No. 1 BC (2-1, 2OT)	No. 2 BU def. No. 5 UML (6-4)
1986	-	No. 6 UL def. No. 3 NU (4-2, 3-4) No. 2 BU def. No. 7 UNH (1-1, 4-3) No. 4 PC def. No. 5 ME (5-4, 5-2)	No. 2 BU def. No. 4 PC (3-2) No. 1 BC def. No. 6 UL (5-2)	No. 2 BU def. No. 1 BC (9-4)	No. 6 UML 8 def. No. 4 PC (8-5)
1987	-	No. 3 NU def. No. 4 BU (3-2) No. 3 ME def. No. 6 PC (5-2)	No. 3 Maine def. No. 2 UL (5-4) No. 1 BC def. No. 5 NU (9-3)	No. 1 BC def. No. 3 ME (4-2)	-
1988	-	No. 4 UL def. No. 5 BC (3-3, 5-2) No. 6 PC def. No. 3 BU (3-2, 6-4)	No. 2 NU def. No. 4 UL (3-1, 1-2) No. 1 ME def. No. 6 PC (6-5, 11-2)	No. 2 NU def. No. 1 ME (4-3)	-
1989	-	No. 4 PC def. No. 5 BU (3-2) No. 3 NU def. No. 6 UNH (5-4, OT)	No. 1 BC def. No. 4 PC (6-5, 2OT) No. 2 Maine def. No. 3 NU (3-2, OT)	No. 2 Maine def. No. 1 BC (5-4)	No. 4 PC def. No. 3 NU (3-2)
1990	-	No. 1 BC def. No. 8 MC (3-1, 3-6. 8-5) No. 2 ME def. No. 7 UL (7-3, 16-0) No. 3 BU def. No. 6 NU (3-4. 5-2, 5-3) No. 5 UNH def. No. 4 PC (1-5, 2-0, 7-4)	No. 3 ME def. No. 3 BU, 3-1 No. 1 BC def. No. 5 UNH, 5-4 (OT)	No. 1 BC def. No. 3 ME, 4-3	-
1991	-	No. 8 NU def. No. 1 BC (6-5) No. 2 ME def. No. 7 UML (5-3) No. 3 BU def. No. 6 MC (7-1) No. 4 PC def. No. 5 UNH (4-1)	No. 3 BU def. No. 4 PC (7-5) No. 2 ME def. No. 8 NU (4-3, OT)	No. 3 BU def. No. 2 ME (4-3, OT)	-
1992	-	No. 1 ME def. No. 8 MC (7-0) No. 2 UNH def. No. 7 NU (4-2) No. 3 PC def. No. 6 UML (7-0) No. 5 BC def. No. 4 BU (5-2)	No. 1 ME def. No. 5 BC (7-3) No. 2 UNH def. No. 3 PC (5-3)	No. 1 ME def. No. 2 UNH (4-1)	
1993	-	No. 1 ME def. No. 8 NU (6-1, 9-5) No. 2 BU def. No. 7 BC (6-2, 5-1) No. 3 UNH def. No. 6 MC (5-3, 9-2) No. 4 UML def. No. 5 PC (7-4, 3-3, OT)	No. 1 ME def. No. 4 UML (7-5) No. 2 BU def. No. 3 UNH (2-0)	No. 1 ME def. No. 2 BU (5-2)	No. 4 UML def. No. 3 UNH (5-4, OT)
1994	-	No. 1 BU def. No. 8 ME (8-5, 4-3) No. 2 UML def. No. 7 MC (7-1, 3-0) No. 3 UNH def. No. 6 BC (4-1, 6-5, 20T) No. 4 NU def. No. 5 PC (4-3, 2-1, 0T)	No. 1 BU def. No. 4 NU (5-2) No. 2 UML def. No. 3 UNH (4-2)	No. 1 BU def. No. 2 UML (3-2)	No. 3 UNH ties No. 4 NU (4-4)
1995	No. 9 UMA def. No. 8 BC (5-4)	No. 1 ME def. No. 9 UMA (7-4) No. 2 BU def. No. 7 MC (4-3) No. 6 PC def. No. 3 UNH (3-2, OT) No. 5 UML def. No. 4 NU (5-2)	No. 2 BU def. No. 5 UML (4-2) No. 6 PC def. No. 1 ME (7-3)	No. 2 BU def. No. 6 PC (3-2)	No. 1 ME def. No. 5 UML (6-0)
1996	-	No. 1 BU def. No. 8 UMA (5-2, 14-1) No. 2 UML def. No. 7 NU (7-3, 4-3) No. 3 ME def. No. 6 UNH (4-2, 8-4) No. 4 PC def. No. 5 BC (5-2, 4-2)	No. 3 ME def. No. 2 UML (5-2) No. 4 PC def. No. 1 BU (5-4)	No. 4 PC def. No. 3 ME (3-2)	No. 1 BU def. No. 2 UML (7-3)
1997	-	No. 1 BU def. No 8 NU (6-2, 7-1) No. 2 UNH def. No. 7 UMA (5-1, 8-2) No. 6 UML def. No. 3 PC (6-2, 6-5) No. 5 BC def. No. 4 MC (7-6, 5-3)	No. 1 BU def. No. 6 UML (3-2) No. 2 UNH def. No. 5 BC (4-0)	No. 1 BU def. No. 2 UNH (4-2)	No. 5 BC ties No 6 UML (2-2, OT)
1998	-	No. 8 MC def. No. 1 BU (4-1, 5-6, 5-4) No. 2 BC def. No. 7 PC (4-3, 6-3) No. 6 ME def. No. 3 UNH (3-2, 20T, 5-3) No. 5 UML def. No. 4 NU (8-2, 2-3, 5-1)	No. 2 BC def. No. 8 MC (7-2) No. 6 ME def. No. 5 UML (6-2)	No. 2 BC def. No. 6 ME (3-2)	-
1999	-	No. 1 UNH def. No. 8 MC (3-2, 5-4) No. 2 ME def. No. 7 UMA (3-1, 5-2) No. 3 BC def. No. 6 UML (5-0, 5-4) No. 4 PC def. No. 5 BU (8-2, 2-8, 5-1)	No. 3 BC def. No. 2 ME (3-2) No. 1 UNH def. No. 4 PC (6-2)	No. 3 BC def. No. 1 UNH (5-4, OT)	-
2000	-	No. 1 BU def. No. 8 UMA (4-2, 5-2) No. 2 UNH def. No. 7 MC (5-2, 3-2, OT) No. 3 BC def. No. 6 NU (8-4, 3-2) No. 4 ME def. No. 5 PC (5-3, 5-4, OT)	No. 3 BC def. No. 2 UNH (2-1) No. 4 ME def. No. 1 BU (4-2)	No. 4 ME def. No. 3 BC (2-1)	-
2001	-	No. 1 BC def. No. 8 MC (1-0, 5-1) No. 2 ME def. No. 7 NU (2-1, 6-3) No. 3 PC def. No. 6 BU (6-3, 1-2, 4-3, 20T) No. 5 UML def. No. 4 UNH (2-4, 2-1, 2-1)	No. 1 BC def. No. 5 UML (5-1) No. 3 PC def. No. 2 ME (4-3)	No. 1 BC def. No. 3 PC (5-3)	-
2002	_	No. 1 UNH def. No. 8 MC (6-2, 5-4, OT) No. 2 BU def. No. 7 PC (3-2, 4-2) No. 3 ME def. No. 6 BC (7-3, 4-2) No. 4 UML def. No. 5 NU (5-2, 2-4, 3-1)	No. 3 ME def. No. 2 BU (4-3)	No. 1 UNH def. No. 3 ME (3-1)	

ALL-TIME TOURNAMENT RESULTS

Season	Opening Round	Quarterfinals	Semifinals	<u>Final</u>
2003	-	No. 1 UNH def. No. 8 UML (8-4, 8-4) No. 2 BC def. No. 7 MC (4-1, 2-1) No. 6 UMA def. No. 3 ME (5-3, 4-2)	No. 1 UNH def. No. 6 UMA (5-4) No. 5 BU def. No. 2 BC (6-5, 2OT)	No. 1 UNH def. No. 5 BU (1-0 OT)
		No. 5 BU def. No. 4 PC (5-4 OT, 7-1)		
2004		No. 8 BU def. No. 1 BC (3-2, 0-4, 4-2) No. 2 ME def. No. 7 MC (2-1, 3-2) No. 3 UMA def. No. 6 UML (6-3, 3-1) No. 4 UNH def. No. 5 PC (2-1, 3-4 OT, 1-0)	No. 3 UMA def. No. 4 UNH (5-2) No. 2 ME def. No. 8 BU (1-0)	No. 2 ME def. No. 3 UMA (2-1, 3OT)
2005	-	No. 1 BC def. No. 8 UMA (3-2 OT, 5-1) No. 2 BU def. No. 7 PC (1-4, 2-0, 2-0) No. 3 UNH def. No. 6 NU (6-1, 4-0) No. 4 ME def. No. 5 UML (7-2, 5-1)	No. 1 BC def. No. 4 ME (2-1, 2OT) No. 3 UNH def. No. 2 BU (5-2)	No. 1 BC def. No. 3 UNH (3-1)
2006	_	No. 1 BU def. No. 8 UMA (4-1, 4-1) No. 2 ME def. No. 7 UML (4-3 OT, 4-3) No. 3 BC def. No. 6 UVM (3-2 OT, 6-2) No. 4 UNH def. No. 5 PC (4-0, 2-1, 2OT)	No. 3 BC def. No. 2 ME (4-1) No. 1 BU def. No. 4 UNH (4-2)	No. 1 BU def. No. 3 BC (2-1 OT)
2007	-	No. 1 UNH def. No. 8 PC (4-0, 6-0) No. 2 BC def. No. 7 NU (3-0, 7-1) No. 3 BU def. No. 6 UVM (2-3, 2-0, 3-2 OT) No. 4 UMA def. No. 5 ME (3-2, 5-2)	No. 1 UNH def. No. 4 UMA (3-2, 2OT) No. 2 BC def. No. 3 BU (6-2)	No. 2 BC def. No. 1 UNH (5-2)
2008		No. 1 UNH def. No. 8 UMA (4-1, 7-2) No. 2 BU def. No. 7 UML (5-3, 1-4, 4-2) No. 3 UVM def. No. 6 NU (1-0, 1-2 OT, 4-1) No. 4 BC def. No. 5 PC (5-1, 5-1)	No. 4 BC def. No. 1 UNH (5-4, 30T) No. 3 UVM def. No. 2 BU (3-1)	No. 4 BC def. No. 3 UVM (4-0)
2009		No. 1 BU def. No. 8 ME (2-1, 3-6, 6-2) No. 2 NU def. No. 7 UMA (1-2, 4-1, 3-2 OT) No. 6 BC def. No. 3 UNH (5-3, 1-0) No. 5 UML def. No. 4 UVM (4-3 OT, 4-2)	No. 1 BU def. No. 6 BC (3-2) No. 5 UML def. No. 2 NU (3-2 OT)	No. 1 BU def. No. 5 UML (1-0)
2010		No. 8 UVM def. No. 1 UNH (4-7, 1-0, 1-0 OT) No. 2 BC def. No. 7 UMA (6-5, 5-2) No. 3 BU def. No. 6 MC (3-2, 2-3 OT, 3-0) No. 4 ME def. No. UML (1-2, 2-0, 3-2 OT)	No. 4 ME def. No. 3 BU (5-2) No. 2 BC def. No. 8 UVM (3-0)	No. 2 BC def. No. 4 ME (7-6 OT)
2011	-	No. 1 BC def. No. 8 UMA (4-1, 4-2) No. 2 UNH def. No. 7 UVM (3-1, 4-3) No. 6 NU def. No. 3 BU (4-2. 2-5, 5-4) No. 4 MC def. No. 5 ME (5-4, 6-2)	No. 1 BC def. No. 6 NU (5-4) No. 4 MC def. No. 2 UNH (4-1)	No. 1 BC def. No. 4 MC (5-3)
2012	_	No. 1 BC def. No. 8 UMA (2-1, 3-2) No. 7 PC def. No. 2 UML (5-3, 2-3 OT, 1-0) No. 3 BU def. No. 6 UNH (2-3, 2OT, 4-2, 5-4 2OT) No. 4 ME def. No. 5 MC (2-1, 2-5, 2-1)	No. 1 BC def. No. 7 PC (4-2) No. 4 ME def. No. 3 BU (5-3)	No. 1 BC def. No. 4 ME (4-1)
2013	_	No. 1 UML def. No. 8 ME (4-1, 2-1 OT) No. 2 BC def. No. 7 UVM (4-2, 4-1) No. 3 BU def. No. 6 MC (3-0, 5-3) No. 4 PC def. No. 5 UNH (3-2, 1-4, 3-2)	No. 1 UML def. No. 4 PC (2-1) No. 3 BU def. No. 2 BC (6-3)	No. 1 UML def. No. 3 BU (1-0)
2014	No. 6 ME def. No. 11 MC (2-0) No. 7 UVM def. No. 10 UMA (2-1) No. 8 ND def. No. 9 BU (3-2)	No. 8 ND def. No. 1 BC (7-2, 2-4, 4-2) No. 2 UML def. No. 7 UVM (3-2, 2-3 OT, 2-1) No. 3 PC def. No. 6 ME (3-1, 4-2) No. 4 UNH def. No. 5 NU (1-0, 4-5 OT, 5-4)	No. 2 UML def. No. 8 ND (4-0) No. 4 UNH def. No. 3 PC (3-1)	No. 2 UML def. No. 4 UNH (4-0)
2015	No. 5 ND def. No. 12 UMA (3-4 50T, 5-3, 7-0) No. 11 MC def. No. 6 NU (3-2 OT, 2-1 2OT) No. 7 UVM def. No. 10 ME (4-2, 2-4, 3-2 OT) No. 8 UNH def. No. 9 UConn (5-2, 2-0)	No. 1 BU def. No. 11 MC (6-2, 5-0) No. 8 UNH def. No. 2 PC (2-1 OT, 1-2, 2-1 OT) No. 7 UVM def. No. 3 BC (2-4, 3-1, 1-0) No. 4 UML def. No. 5 ND (5-0, 2-4, 6-4)	No. 4 UML def. No. 7 UVM (4-1) No. 1 BU def. No. 8 UNH (4-1)	No. 1 BU def. No. 4 UML (5-3)
2016	No. 5 BU def. No. 12 UMass (2-1 OT, 5-4) No. 6 NU def. No. 11 ME (3-2 OT, 4-3 OT) No. 7 MC def. No. 10 UNH (1-3, 3-2 OT, 2-1) No. 9 UVM def. No. 8 UConn (2-1, 4-3)	No. 1 BC vs. No. 9 UVM (3-0, 2-3, 4-3 OT) No. 2 PC def. No. 7 MC (3-1, 2-0) No. 6 NU def. 3 ND (3-1, 6-4) No. 4 UML def. No. 5 BU (3-2, 5-0)	No. 6 NU def. No. 1 BC (5-4) No. 4 UML def. No. 2 PC (2-1 3OT)	No. 6 NU def. No. 4 UML (3-1)
2017	No. 5 PC def. No. 12 UMA (3-0, 5-1) No. 6 UVM def. No. 11 ME (5-0, 5-1) No. 10 UNH def. No. 7 MC (0-4, 4-0, 5-2) No. 8 NU def. No. 9 UConn (3-1, 6-2)	No. 1 UML def. No. 10 UNH (1-3, 3-1, 8-2) No. 2 BU def. No. 8 NU (3-2 OT, 3-2) No. 3 BC def. No. 6 UVM (7-0, 7-4) No. 4 ND def. No. 5 PC (5-0, 5-2)	No. 1 UML def. No. 4 ND (5-1) No. 3 BC def. No. 2 BU (3-2)	No. 1 UML def. No. 3 BC (4-3)
2018	No. 6 ME def. No. 11 UNH (4-1, 3-2) No. 10 MC def. No. 7 UML (2-1 OT, 3-2 OT) No. 8 UMA def. No. 9 UVM (3-2 OT, 3-4 OT, 5-1)	No. 1 BC def. No. 10 MC (1-0, 4-3 OT) No. 2 NU def. No. 8 UMass (3-2, 7-2) No. 3 PC def. No. 6 ME (4-3, 3-2) No. 4 BU def. No. 5 UConn (5-4 OT, 2-1)	No. 4 BU def. No. 1 BC (4-3 OT) No. 3 PC def. No. 2 NU (3-2 OT)	No. 4 BU def. No. 3 PC (2-0)

ALL-TIME TOURNAMENT RESULTS

Season	Opening Round	Quarterfinals	Semifinals	Final
2019		No. 1 UMA def. No. 8 UNH (5-4 OT, 6-0)	No. 7 BC def. No. 1 UMA (3-0)	No. 3 NU def. No. 7 BC (3-2)
		No. 7 BC def. No. 2 PC (4-5 OT, 4-3 OT, 2-1)	No. 3 NU vs. No. 5 BU (2-1 OT)	
		No. 3 NU def. No. 6 ME (2-1 OT, 2-1)		
		No. 5 BU def. No. 4 UML (3-0, 4-6, 4-1)		
2020	No Tournament Held (COVID-19 Pandemic)			
2021	No. 7 UML def. No. 10 UVM (5-3)	No. 1 BC def. No. 9 UNH (3-2)	No. 1 BC vs. No. 7 UML	
	No. 9 UNH def. No. 8 ME (7-2)	No. 7 UML def. No. 2 BU (2-1)	No. 3 UMA vs. No. 5 PC	
		No. 3 UMA def. No. 6 NU (4-1)		
		No. 5 PC vs. No. 4 UC (6-1)		

HOCKEY EAST TOURNAMENT SKATER SUPERLATIVES

HAT TRICKS

Quarterfinals:

Jon Morris, Lowell! (3/9/85; 8-4 loss at UNH) Ralph Robinson, UNH (3/9/85; 8-4 win vs. UML) Andy May, NU (3/4/89; 5-4 OT win vs. UNH) Andy Heinze, MC (3/4/90; 6-3 win at BC) Marty McInnis, BC (3/5/90; 8-5 win vs. MC) (5 goals) Joe Sacco, BU (3/3/90; 5-2 win vs. NU) (5 goals) Martin Robitaille, Maine (3/3/90; 16-0 win vs. UML) (4 goals) David Emma, BC (2/27/91; 6-5 loss vs. NU) Christian Sbrocca, UML (3/12/93; 7-4 win vs. PC) Mike Pomichter, BU (3/12/93; 6-2 win vs. BC) Peter Ferraro, Maine! (3/14/93; 9-5 win vs. NU) Bob Lachance, BU (3/11/94; 8-5 win vs. Maine) Norm Bazin, UML (3/11/94; 3-0 win vs. MC) Rvan Haggerty, BC (3/12/94: 6-5 2OT loss at UNH) Jacques Joubert, BU (3/12/95; 4-3 win vs. MC) Brad Purdie, Maine (3/8/96; 8-4 win vs. UNH) Matt Wright, BU (3/8/97; 7-1 win vs. NU) Albie O'Connell, BU (3/14/98; 6-5 win vs. MC) Chris Drury, BU (3/15/98; 5-4 loss vs. MC) Jason Krog, UNH (3/13/99; 5-4 win vs. MC) (4 goals) Niko Dimitrakos, Maine (3/9/01; 6-3 win vs. NU) Jim Abbott, UNH (3/7/02; 8-4 win vs. UML) Ken Magowan, BU (3/7/03; 5-4 win at PC) David Van der Gulik, BU (3/10/06; 4-1 win vs. UMass) Chris Collins, BC (3/10/06; 6-2 win vs. UVM) Matt Fornataro, UNH (3/15/08; 7-2 win vs. UMass) Jerry Pollastrone, UNH (3/15/08; 7-2 win vs. UMass) Carter Madsen, MC (3/12/11; 6-2 win vs. Maine) Jimmy Hayes, BC (3/12/11; 4-2 win vs. UMass) Matt Willows, UNH (3/16/13; 4-1 win at PC) Kevin Goumas, UNH (3/16/14; 5-4 win vs. NU)

Bob Corkum, Maine (3/15/87; 5-4 win vs. UML) Mario Thyer, Maine! (3/9/88; 11-2 win vs. PC) Brady Kramer, PC (3/17/95; 7-3 win vs. Maine) Jay Pandolfo, BU (3/15/96; 5-4 loss vs. PC) Chuck Kobasew, BC ! (3/16/01; 5-1 win vs. UML) Justin Maiser, BU (3/14/03; 6-5 OT win vs. BC) David Van der Gulik, BU (3/17/06; 9-2 win vs. UNH)

Championship Game:

Peter Marshall, BU (3/15/86; 9-4 win vs. BC) Matt Lombardi, BC (3/20/10; 7-6 OT win vs. Maine)

Consolation Game:

Rene Boudreault, PC (3/15/86; 8-5 win vs. UML) Dave Pensa, UML (3/20/93; 5-4 win vs. UNH) Eric Boguniecki, UNH! (3/19/94; 4-4 tie vs. NU)

OVERTIME GOALS

Opening Round: Shane Walsh, UMass (3/6/15 at ND) Kyle Singleton, Merrimack (3/6/15 at NU) Mathieu Tibbet, Merrimack (3/7/15 at NU) Jonathan Turk, Vermont (3/8/15 vs. Maine) Ludvig Larsson, Merrimack (3/4/16 vs. UNH) Matt Benning, Northeastern (3/4/16 vs. Maine) Bobo Carpenter, Boston Univ. (3/4/16 vs. UMass) Kevin Roy, Northeastern (3/5/16 vs. Maine) Philip Lagunov, UMass (3/1/18 vs. UVM) Cory Thomas, UVM (3/2/18 at UMass) Ludvig Larsson, MC (3/2/18 at UML) Jace Hennig, MC (3/3/18 at UML)

Quarterfinals: Keith Cyr, NU! (3/4/89 vs. UNH) Eric Boguniecki, UNH! (3/12/94 vs. BC) Tomas Persson, NU (3/12/94 vs. PC) David Green, PC (3/9/95 vs. UNH) Ben Guite, Maine (3/13/98 at UNH)
Mike Souza, UNH (3/10/00 vs. MC)
Brendan Walsh, Maine (3/10/00 vs. PC)
Marc Suderman, PC (3/11/01 vs. BU)
Steve Saviano, UNH (3/9/02 vs. MC)
Bryan Miller, BU * (3/7/03 at PC)
Colin McDonald, PC! (3/12/04 at UNH)
Stephen Gionta, BC (3/11/05 vs. UMass)
Peter Harrold, BC *(3/9/06 vs. UVM)
Keith Johnson, Maine (3/10/06 vs. UML)
Daniel Winnik, UNH (3/10/06 vs. UML)
Daniel Winnik, UNH (3/10/06 vs. UVM)
Dennis McCauley, NU (3/15/08; 2-1 win vs. UVM)
Maury Edwards, UML * (3/13/09; 4-3 win vs. UVM)
Alex Tuckerman, NU (3/15/09; 3-2 win vs. UMAss)
Joe Cucci, MC (3/13/10; 3-2 win at BU)
Jay Anctil, UVM (3/14/10; 1-0 win at UNH)
Tanner House, Maine (3/14/10; 3-2 win vs. UML)
Grayson Downing, UNH (3/9/12; 3-2 win at BU)
Zack Kamrass, UML (3/9/12; 3-2 win vs. UNH)
Derek Arnold, UML (3/15/13; 2-1 win vs. UNH)
Derek Arnold, UML (3/15/13; 2-1 win vs. Maine)
Mike Szmatula, NU! (3/15/14; 5-4 win vs. UNH)
Mario Puskarich, UVM! (3/15/14; 3-2 win at UNL)
Grayson Downing, UNH (3/15/14; 3-2 win at UNL)
Grayson Downing, UNH (3/15/14; 3-2 win at UNL)
Grayson Downing, UNH (3/15/14; 3-2 win vs. Mul)
Bobo Carpenter, BU (3/10/17; 3-2 win vs. UVM)
Jordan Greenway, BU (3/10/17; 3-2 win vs. MC)
Austin Goldstein, NU (3/15/19; 2-1 win vs. ME)
Brandon Duhaime, PC (3/15/19, 5-4 win vs. UNH) Ben Guite, Maine (3/13/98 at UNH) Mike Souza, UNH (3/10/00 vs. MC) Brandon Duhaime, PC (3/15/19, 5-4 win vs. BC) Mitchell Chaffee, UMA (3/15/19, 5-4 win vs. UNH) Logan Hutsko, BC (4-3 win vs. PC)

<u>Semifinals:</u> Steve Heinze, BC! (3/10/89 vs. PC) Steve Heinze, BC! (3/10/89 vs. PC) Luke Vitale, Maine (3/10/89 vs. NU) Bill Guerin, BC! (3/9/90 vs. UNH) Steve Tepper, Maine (3/8/90 vs. NU) Justin Maiser, BU (3/14/03 vs. BC) Andrew Alberts, BC * (3/18/05 vs. Maine) Bobby Butler, UNH! (3/16/07 vs. UMass) Benn Ferriero, BC (3/21/08 vs. UNH) Chris Auger, UML (3/20/09 vs. NU) A.J. White, UML (3/18/16 vs. PC - 3OT) Patrick Curry, BU (3/16/18 vs. BC) Brandon Duhaime, PC (3/16/18 vs. NU) Zach Solow, NU (3/22/19 vs. BU)

Championship Game: Steve Rooney, PC (3/16/85 vs. BC) Shawn McEachern, BU (3/10/91 vs. Maine) Blake Bellefeuille, BC (3/20/99 vs. UNH) Tyson Teplitsky, UNH *(3/15/03 vs. BU) Ben Murphy, Maine (3/20/04 vs. UMass) Brandon Yip, BU! (3/18/06 vs. BC) Matt Lombardi, BC (3/20/10 vs. Maine)

<u>Consolation Game:</u> Mike Murray, UML (3/20/93 vs. UNH) defenseman ! - rookie

HOCKEY EAST TOURNAMENT GOALTENDER SUPERLATIVES

SHUTOUTS

Opening Round: Martin Ouellette, Maine (3/8/14; 2-0 vs. MC - 29 saves) Danny Tirone, UNH! (3/7/15; 2-0 vs. UConn - 19 saves) Cal Petersen, ND! (3/8/15 vs. UMass - 23 saves) Collin Delia, MC (3/3/17 vs. UNH - 25 saves) Stefanos Lekkas, UVM! (3/3/17 vs. ME - 31 saves) Hayden Hawkey, PC (3/3/17 vs. UMA - 22 saves) Danny Tirone, UNH (3/4/17 vs. MC - 44 saves)

Quarterfinals:

Chris Terreri, PC (3/11/85; 3-0 vs. NU - 31 saves) Pat Szturm, UNH (3/2/90; 2-0 at PC - 33 saves) Scott King, Maine (3/3/90; 16-0 vs. UL - 21 saves) Brad Mullahy, PC (3/6/92; 7-0 vs. UML - 15 saves) Dwavne Roloson, UML (3/11/94; 3-0 vs. MC - 34 saves) Scott Clemmensen, BC (3/11/99; 5-0 vs. UML - 26 saves) Scott Clemmensen, BC (3/9/01; 1-0 vs. MC - 23 saves) Matti Kaltiainen, BC (3/12/04; 4-0 vs. BU - 14 saves) Mike Ayers, UNH (3/13/04; 1-0 vs. PC - 19 saves) Jeff Pietrasiak, UNH (3/11/05; 4-0 vs. NU - 29 saves) John Curry, BU (3/12/05; 2-0 vs. PC - 20 saves) John Curry, BU (3/13/05; 2-0 vs. PC - 22 saves) Kevin Regan, UNH (3/9/06; 4-0 vs. PC - 27 saves) Kevin Regan, UNH (3/8/07, 4-0 vs. PC - 42 saves) Cory Schneider, BC (3/8/07, 3-0 vs. NU - 25 saves) Kevin Regan, UNH (3/9/07, 6-0 vs. PC - 42 saves) John Curry, BU (3/9/07, 2-0 vs. UVM - 29 saves) Joe Fallon, UVM (3/14/08, 1-0 vs. NU - 20 saves) John Muse, BC (3/14/09), 1-0 vs. UNH - 31 saves) Rob Madore, UVM (3/13/10), 1-0 vs. UNH - 17 saves) Dave Wilson, Maine (3/13/10), 2-0 vs. UML - 23 saves) Rob Madore, UVM (3/14/10), 1-0 vs. UNH - 34 saves) Kieran Millan, BU (3/14/10, 3-0 vs. Merrimack - 34 saves) Alex Beaudry, PC (3/11/12, 1-0 at UML - 29 saves) Sean Maguire, BU (3/15/13, 3-0 vs. MC - 30 saves) Casey DeSmith, UNH (3/14/14, 1-0 vs. NU - 27 saves) Kevin Boyle, UML (3/13/15, 5-0 vs. ND - 21 saves) Brody Hoffman, UVM (3/15/15, 1-0 at BC - 36 saves) Thatcher Demko, BC (3/11/16, 3-0 vs. UVM - 36 saves) Kevin Boyle, UML (3/12/16, 5-0 vs. BU - 24 saves) Nick Ellis, PC (3/12/16, 2-0 vs. MC - 20 saves) Joseph Woll, BC ! (3/10/17 vs. UVM - 22 saves) Cal Petersen, ND (3/10/17 vs. PC - 43 saves) Joseph Woll, BC (3/8/18 vs. MC - 37 saves) Jake Oettinger, BU (3/15/19 vs. UML - 25 saves) Filip Lindberg, UMA (3/16/19 vs. UNH - 18 saves)

Semifinals:

Derek Herlofsky, BU (3/19/93; 2-0 vs. UNH - 26 saves) Sean Matile, UNH! (3/14/97; 4-0 vs. BC - 30 saves) Jimmy Howard, Maine (3/19/04; 1-0 vs. BU - 21 saves) John Muse, BC (3/19/10; 3-0 vs. UVM - 30 saves) Connor Hellebuyck, UML (3/21/14; 4-0 vs. UND - 35 saves)

Championship Game:

Mike Ayers, UNH (3/15/03; 1-0 vs. BU - 24 saves) John Muse, BC! (3/22/08, 4-0 vs. UVM - 29 saves) Kieran Millan, BU! (3/21/09; 1-0 vs. UML - 32 saves) Connor Hellebuyck, UML! (3/23/13; 1-0 vs. BU - 36 saves) Connor Hellebuyck, UML (3/22/14; 4-0 vs. UNH - 30 saves) Jake Oettinger, BU (3/17/18; 2-0 vs. PC - 30 saves)

! - rookie

40+ Saves						
Date	Goalie	Team	Орр.	Svs.	Result	Rd
3/6/15	Cal Petersen	ND	UMA	87 L	., 3-4 (5OT)	0
3/6/15	Steve Mastalerz	UMA	at ND		/, 4-3 (5OT)	0
3/11/12	Kieran Millan	BU	UNH		/, 5-4 (2OT)	Q
3/16/85	Chris Terreri	PC	BC		/, 2-1 (2OT)	F
3/7/15	Rasmus Tirronen		at NU		W, 2-1 (OT)	0
3/19/04	Jimmy Howard Kevin Regan	ME UNH	UMass BC		/, 2-1 (3OT) L, 4-5 (3OT)	F S
3/21/08 3/9/02	Joe Exter	MC	at UNH	62 62	L, 4-5 (301) L, 4-5 (OT)	Q
3/10/06	Tyler Sims	PC	at UNH		_, 1-2 (2OT)	Q
3/19/04	Gabe Winer	UMA	ME		., 1-2 (3OT)	F
3/18/16	Kevin Boyle	UML	PC		, 2-1 (3OT)	S
3/7/97	Brian Regan	UMA	at UNH	55	L, 1-5	Q
3/11/05	Tyler Sims!	PC	at BU	51	W, 4-1	Q
3/14/15	Rasmus Tirronen		BU	50	L, 0-4	Q
3/8/92	Jeff Levy	UNH	NU	50 50	W, 4-2	Q
3/14/10	Brian Foster	UNH UNH	UVM at BU	50 50 L	L, 0-1	Q Q
3/11/12 3/16/19	Casey DeSmith Mike Robinson	UNH	at UMA	48	., 4-5 (2OT) L, 4-5 (OT)	Q
3/11/01	Sean Fields!	BU	at PC		_, 3-4 (2OT)	Q
3/4/16	Danny Tirone	UNH	MC	47	L, 2-3 (OT)	Õ
3/7/15	Clay Witt	NU	MC	47	L, 1-2 (OT)	0
3/17/95	Bob Bell	PC	ME	47	W, 7-3	S
3/10/00	Tom Welby	MC	at UNH	47	L, 2-3 (OT)	Q
3/9/12	Kieran Millan	BU	UNH		., 2-3 (2OT)	Q
3/4/16	Nic Reynard	UMA	BU	46	L, 1-2 (OT)	0
3/14/03	Sean Fields Danny Tirone	BU UNH	BC at ME	46 W	/, 6-5 (2OT)	S
3/2/18 3/3/16	Danny Tirone	UNH	MC	45 45	L, 1-4 W, 3-1	0
3/4/90	Yannick Gosselin!	MC	at BC	45	W, 6-3	Q
3/13/98	Marc Robitaille	NU	UML	45	W, 3-2	Q
3/4/17	Danny Tirone	UNH	at MC	44	W, 5-2	Ο
3/4/17	Danny Tirone	UNH	at MC	44	W, 4-0	0
3/9/02	Nolan Schaefer	PC	at BU	44	L, 2-4	Q
3/22/13	Sean Maguire	BU	BC	44	W, 6-3	S
3/10/17 3/12/16	Cal Petersen	ND UVM	PC at BC	43 43	W, 5-0 W, 4-2	Q Q
3/11/89	Packy Munson Rich Burchill	NU	PC	43	L, 2-3	C
3/11/89	Matt Delguidice	ME	at BC	43	W, 5-4	F
3/15/98	Martin Fillion	UML	at NU	43	W, 5-1	Q
3/12/99	Markus Helanen	UMA	at ME	43	L, 2-5	Q
3/10/01	Joe Exter!	MC	at BC	43	L, 1-5	Q
3/22/19	Jake Oettinger	BU	vs. NU	42	L, 1-2 (OT)	S
3/17/17	Joseph Woll	BC	vs. BU	42	W, 3-2	S S
3/18/16 3/7/15	Nick Ellis Rob Nichols	PC UConn	UML at UNH	42 L 42	., 1-2 (3OT) L, 0-2	0
3/8/86	Greg Rota	UNH	at BU	42	L, 0-2 L 3-4	Q
3/12/95	Martin Legault	MC	at BU	42	L 3-4	Q
3/7/97	Greg Taylor	BC	at MC	42	W 5-3	Q
3/17/01	Nolan Schaefer	PC	BC	42	L 3-5	F
3/8/02	Joe Exter	MC	at UNH	42	L 1-6	Q
3/15/13	Sam Marotta	MC	at BU	42	L 0-3	Q
3/15/13	Sam Marotta	NC	at BU	42	L, 0-3	Q
3/15/19	Cayden Primeau		vs. ME		W, 2-1 (OT)	Q
3/16/18 3/8/85	Joseph Woll Dana DeMole	BC UML	vs. BU at UNH	41 41	L, 3-4 (OT) W 7-6	S Q
3/7/92	Scott Lagrand	BC	at BU	41	W 7-0 W 5-2	Q
3/13/98	Boyd Ballard!	PC	at BC	41	L 3-6	Q
3/7/03	Nolan Schaefer	PC	BU	41	L+ 4-5	Q
3/9/12	Joe Cannata	MC	at ME	41	L 1-2	Q
3/17/12	Parker Milner	BC	vs. ME	41	W, 4-1	F
3/14/21	Jaxson Stauber	PC	at UC	40	W, 6-1	Q
3/3/18 3/6/16	Danny Tirone Danny Tirone	UNH UNH	at ME MC	40 40	L, 2-3 L, 1-2	0
3/13/15	Rasmus Tirronen		vs. BU	40	L, 1-2 L, 2-6	Q
3/16/87	Al Loring	ME	BC	40	L, 2-4	F
3/10/89	Scott King	ME	NU		W, 3-2 (OT)	S
3/12/94	Greg Taylor!	BC	at UNH		., 5-6 (2OT)	Q
3/18/95	Bob Bell	PC	BU	40	L, 2-3	F
3/6/97	Greg Taylor	BC	at MC	40	W, 7-6	Q
3/13/99	Tom Welby	MC	at UNH	40	L, 4-5	Q
3/11/99 3/15/03	Markus Helanen Sean Fields	UMA BU	at ME UNH	40 40	L, 1-3 L+, 0-1	Q F
3/13/99	Tom Welby	MC	at UNH	40	L+, 0-1 L, 4-5	Q
_, . 5, 55	,				_,	•

Boston College

	OR	QF	Semi	Final	All-Time
vs. BU:	0-0	2-4-0	2-4	0-2	4-10-0
vs. UConn:	0-0	0-0-0	0-0	0-0	0-0-0
vs. Maine:	0-0	0-2-0	3-1	5-2	8-5-0
vs. UMass:	0-1	8-0-0	1-0	0-0	9-1-0
vs. UML:	0-0	2-1-1	3-0	0-1	5-2-2
vs. MC:	0-0	10-1-0	1-0	1-0	12-1-0
vs. UNH:	0-0	3-2-0	3-1	3-0	9-3-0
vs. NU:	0-0	4-1-0	2-1	0-1	6-3-0
vs. ND:	0-0	1-2-0	0-0	0-0	1-2-0
vs. PC:	0-0	6-3-0	2-0	1-1	9-4-0
vs. UVM:	0-0	9-3-0	1-0	1-0	11-3-0
Total:	0-0	45-19-1	18-7	11-7	74-34-2

Playoff appearances (last): 36 (2021)
Quarterfinal appearances: 31 (2021)
Semifinal appearances: 26 (2019)
Consolation appearances: 1 (1997)
Title game appearances: 18 (2019)
Championships: 11 (2012)

MATCH UPS

Number of seasons faced an opponent in a given round (Year of last meeting in parentheses)
All series count as one meeting

	OR	QF	Semi	Final	All-Time
vs. BU	-	3 ('04)	6 ('18)	2 ('06)	11 ('18)
vs. UConn	-	-	-	-	-
vs. Maine	-	1 ('02)	4 ('06)	7 ('12)	12 ('12)
vs. UMA	1 ('95)	4 ('12)	1 ('19)	-	6 ('19)
vs. UML	-	2 ('99)	3 ('01)	1 ('17)	6 ('17)
vs. MC	-	5 ('18)	1 ('98)	1 ('11)	7 ('18)
vs. UNH	-	3 ('21)	4 ('08)	3 ('07)	10 ('21)
vs. NU	-	3 ('07)	3 ('16)	1 ('19)	7 ('19)
vs. ND	-	1 ('14)	-	-	1 ('14)
vs. PC	-	4 ('19)	2 ('12)	2 ('01)	8 ('19)
vs. UVM	-	5 ('17)	1 ('10)	1 ('08)	7 ('17)

SEEDING PERFORMANCE

	Years (Last)	Record
No. 1 Seed	15 (2018)	32-12
No. 2 Seed	5 (2013)	16-2
No. 3 Seed	5 (2017)	14-5
No. 4 Seed	1 (2008)	4-0
No. 5 Seed	4 (1997)	3-5-2
No. 6 Seed	3 (2009)	2-5
No. 7 Seed	2 (2019)	3-4
No. 8 Seed	1 (1995)	0-1
No. 9 Seed	_	_
No. 10 Seed	_	_
No. 11 Seed	_	_

Boston University

	OR	QF	Semi	Final	All-Time
vs. BC:	0-0	4-2-0	4-2	2-0	10-4-0
vs. UConn:	0-0	2-0-0	0-0	0-0	2-0-0
vs. Maine:	0-0	6-1-0	0-6	1-1	7-8-0
vs. UMass:	2-0	6-0-0	0-0	0-0	8-0-0
vs. UML:	0-0	4-5-0	2-0	3-1	11-7-0
vs. MC:	0-0	9-3-0	0-0	0-0	9-3-0
vs. UNH:	0-0	3-1-1	3-1	1-1	7-3-1
vs. NU:	0-0	7-4-0	1-1	0-0	8-5-0
vs. ND:	0-1	0-0-0	0-0	0-0	0-1-0
vs. PC:	0-0	8-8-0	2-2	2-0	12-10-0
vs. UVM:	0-0	2-1-0	0-1	0-0	2-2-0
Total:	2-1	51-25-1	12-13	9-3	76-42-1

Playoff appearances (last): 36 (2021)
Quarterfinal appearances: 34 (2021)
Semifinal appearances: 25 (2019)
Consolation appearances: 2 (1996)
Title game appearances: 12 (2018)
Championships: 9 (2018)

MATCH UPS

Number of seasons faced an opponent in a given round (Year of last meeting in parentheses)
All series count as one meeting

	OR	QF	Semi	Final	All-Time
vs. BC	-	3 ('04)	6 ('18)	2 ('06)	11 ('18)
vs. UConr	ı -	1 ('18)	-	-	1 ('18)
vs. Maine	-	3 ('09)	6 ('12)	2 ('93)	11 ('12)
vs. UMass	s 1 ('16)	3 ('06)	-	-	4 ('16)
vs. UML	-	3 ('21)	2 ('97)	4 ('15)	11 ('21)
vs. MC	-	6 ('15)	-	-	6 ('15)
vs. UNH	-	2 ('12)	4 ('15)	2 ('03)	8 ('15)
vs. NU	-	5 ('17)	2 ('19)	-	7 ('19)
vs. ND	1 ('14)	-	-	-	1 ('14)
vs. PC	-	7 ('05)	4 ('96)	2 ('18)	13 ('18)
vs. UVM	-	1 ('07)	1 ('08)	-	2 ('08)

Years (Last)	Record
8 (2015)	26-5
9 (2021)	20-9-1
8 (2013)	15-13
3 (2018)	4-2
4 (2019)	6-7
1 (2001)	1-2
_	_
1 (2004)	2-2
1 (2014)	0-1
_	_
_	_
	8 (2015) 9 (2021) 8 (2013) 3 (2018) 4 (2019) 1 (2001) - 1 (2004)

UConn

	OR	QF	Semi	Final	All-Time
vs. BC:	0-0	0-0	0-0	0-0	0-0
vs. BU:	0-0	0-2	0-0	0-0	0-2
vs. Maine:	0-0	0-0	0-0	0-0	0-0
vs. UMass:	0-0	0-0	0-0	0-0	0-0
vs. UML:	0-0	0-0	0-0	0-0	0-0
vs. MC:	0-0	0-0	0-0	0-0	0-0
vs. UNH:	0-2	0-0	0-0	0-0	0-4
vs. NU:	0-2	0-0	0-0	0-0	0-2
vs. ND:	0-0	0-0	0-0	0-0	0-0
vs. PC:	0-0	0-1	0-0	0-0	0-1
vs. UVM:	0-2	0-0	0-0	0-0	0-0
Total:	0-6	0-3	0-0	0-0	0-9

Playoff appearances (last): 5 (2021)
Quarterfinal appearances: 2 (2021)
Semifinal appearances: Consolation appearances: Title game appearances: Championships: -

MATCH UPS

Number of seasons faced an opponent in a given round (Year of last meeting in parentheses)
All series count as one meeting

	OR	QF	Semi	Final	All-Time
vs. BC	-	-	-	-	-
vs. BU	-	1 ('18)	-	-	1 ('18)
vs. Maine	-	-	-	-	-
vs. UMass	; -	-	-	-	-
vs. UML	-	-	-	-	-
vs. MC	-	-	-	-	-
vs. UNH	1 ('15)	-	-	-	1 ('15)
vs. NU	1 ('17)	-	-	-	1 ('17)
vs. ND	-	-	-	-	-
vs. PC	-	1 ('21)	-	-	1 ('21)
vs. UVM	1 ('16)	-	-	-	1 ('16)

SEEDING PERFORMANCE

Years (Last)	Record
	_
_	_
_	_
1 (2021)	0-1
1 (2018)	0-2
_	_
_	_
1 (2016)	0-2
2 (2017)	0-4
_	_
_	_
-	-
	1 (2021) 1 (2018) - - 1 (2016)

Maine

	OR	QF	Semi	Final	All-Time
vs. BC:	0-0	2-0	1-3	2-5	5-8-0
vs. BU:	0-0	1-6	6-0	1-1	8-7-0
vs. UConn:	0-0	0-0	0-0	0-0	0-0-0
vs. UMass:	0-0	3-4	0-0	1-0	4-4-0
vs. UML:	0-0	9-3	4-0	0-0	14-3-0
vs. MC:	1-0	5-3	0-0	0-0	6-3-0
vs. UNH:	2-1	4-0	0-0	1-1	7-2-0
vs. NU:	0-2	4-0	2-0	0-1	6-3-0
vs. ND:	0-0	0-0	0-0	0-0	0-0-0
vs. PC:	0-0	3-6	2-2	0-1	5-9-0
vs. UVM:	1-4	0-0	0-0	0-0	1-4-0
Total:	4-7	31-22	15-5	5-9	56-43-0

Playoff appearances (last): 33 (2021)
Quarterfinal appearances: 27 (2018)
Semifinal appearances: 19 (2012)
Consolation appearances: 1 (1995)
Title game appearances: 14 (2012)
Championships: 5 (2004)

MATCH UPS

Number of seasons faced an opponent in a given round (Year of last meeting in parentheses)
All series count as one meeting

	OR	QF	Semi	Final	All-Time
vs. BC	-	1 ('02)	4 ('06)	7 ('12)	12 ('12)
vs. BU	-	3 ('09)	6 ('12)	2 ('93)	11 ('12)
vs. UConr	n -	-	-	-	-
vs. UMass	s -	4 ('07)	-	1 ('04)	5 ('07)
vs. UML	-	6 ('13)	4 ('98)	-	11 ('13)
vs. MC	1 ('14)	4 ('12)	-	-	5 ('14)
vs. UNH	2 ('21)	2 ('98)	-	2 ('02)	6 ('21)
vs. NU	1 ('16)	2 ('01)	2 ('91)	1 ('88)	6 ('16)
vs. ND	-	-	-	-	-
vs. PC	-	5 ('18)	3 ('01)	1 ('96)	9 ('18)
vs. UVM	2 ('17)	-	-	-	2 ('17)

CLLDING! LIN ONIMANOL					
	Years (Last)	Record			
No. 1 Seed	4 (1995)	11-2			
No. 2 Seed	7 (2006)	17-5			
No. 3 Seed	4 (2003)	8-5			
No. 4 Seed	4 (2012)	12-5			
No. 5 Seed	3 (2011)	0-6			
No. 6 Seed	3 (2018)	6-5			
No. 7 Seed	1 (1985)	0-2			
No. 8 Seed	4 (2021)	1-7			
No. 9 Seed	_	_			
No. 10 Seed	1 (2015)	1-2			
No. 11 Seed	2 (2017)	0-4			
No. 12 Seed	-	-			

Massachusetts

	OR	QF	Semi	Final	All-Time
vs. BC:	1-0	0-8	0-1	0-0	1-9-0
vs. BU:	0-2	0-6	0-0	0-0	0-8-0
vs. UConn:	0-0	0-0	0-0	0-0	0-0-0
vs. Maine:	0-0	4-3	0-0	0-1	4-4-0
vs. UML:	0-0	2-0	0-0	0-0	2-0-0
vs. MC:	0-0	0-0	0-0	0-0	0-0-0
vs. UNH:	0-0	2-4	1-2	0-0	3-6-0
vs. NU:	0-0	2-4	0-0	0-0	2-4-0
vs. ND:	1-2	0-0	0-0	0-0	1-2-0
vs. PC:	0-2	0-0	0-0	0-0	0-2-0
vs. UVM:	2-2	0-0	0-0	0-0	2-2-0
Total:	4-8	10-25	1-3	0-1	15-37-0

Playoff appearances (last): 23 (2021)
Quarterfinal appearances: 18 (2021)
Semifinal appearances: 4 (2019)
Consolation appearances: -Title game appearances: 1 (2004)
Championships: --

MATCH UPS

Number of seasons faced an opponent in a given round (Year of last meeting in parentheses)
All series count as one meeting

	OR	QF	Semi	Final	All-Time
vs. BC	1 ('95)	4 ('11)	-	-	5 ('11)
vs. BU	1 ('16)	3 ('06)	1 ('19)	-	5 ('19)
vs. UConr	n -	-	-	-	-
vs. Maine	-	4 ('07)	-	1 ('04)	5 ('07)
vs. UML	-	1 ('04)	-	-	1 ('04)
vs. MC	-	-	-	-	-
vs. UNH	-	3 ('19)	3 ('07)	-	6 ('19)
vs. NU	-	3 ('21)	-	-	3 ('21)
vs. ND	1 ('15)	-	-	-	-
vs. PC	1 ('17)	-	-	-	1 ('17)
vs. UVM	2 ('18)	-	-	-	2 ('18)

SEEDING PERFORMANCE

-		
-	Years (Last)	Record
No. 1 Seed	1 (2019)	2-1
No. 2 Seed	_	_
No. 3 Seed	2 (2004)	4-1
No. 4 Seed	1 (2007)	2-1
No. 5 Seed	_	_
No. 6 Seed	1 (2003)	2-1
No. 7 Seed	4 (2010)	1-8
No. 8 Seed	8 (2018)	2-17
No. 9 Seed	1 (1995)	1-1
No. 10 Seed	1 (2014)	0-1
No. 11 Seed	· - ·	_
No. 12 Seed	3 (2017)	1-6

UMass Lowell

	OR	QF	Semi	Final	All-Time
vs. BC:	0-0	1-2-1	0-3	1-0	2-5-2
vs. BU:	0-0	5-4-0	0-2	1-3	6-9-0
vs. UConn:	0-0	0-0-0	0-0	0-0	0-0-0
vs. Maine:	0-0	3-9-0	0-4	0-0	3-13-0
vs. UMass:	0-0	0-2-0	0-0	0-0	0-2-0
vs. MC:	0-2	2-0-0	0-0	0-0	2-2-0
vs. UNH:	0-0	5-5-0	1-1	1-0	7-6-0
vs. NU:	0-0	8-3-0	2-1	0-1	10-5-0
vs. ND:	0-0	2-1-0	2-0	0-0	4-1-0
vs. PC:	0-0	4-3-1	2-0	0-0	6-3-1
vs. UVM:	1-0	4-1-0	1-0	0-0	6-1-0
Total:	1-2	35-30-2	8-11	3-4	48-50-3

Playoff appearances (last): 32 (2018)
Quarterfinal appearances: 30 (2021)
Semifinal appearances: 18 (2017)
Consolation appearances: 6 (1997)
Title game appearances: 7 (2017)
Championships: 3 (2017)

MATCH UPS

Number of seasons faced an opponent in a given round (Year of last meeting in parentheses)
All series count as one meeting

	OR	QF	Semi	Final	All-Time
vs. BC	-	2 ('99)	3 ('01)	1 ('17)	6 ('17)
vs. BU	-	4 ('21)	2 ('97)	4 ('15)	12 ('21)
vs. UConn	-	-	-	-	-
vs. Maine	-	6 ('13)	4 ('98)	-	11 ('13)
vs. UMass	-	1 ('04)	-	-	1 ('04)
vs. MC	1 ('18)	1 ('94)	-	-	2 ('18)
vs. UNH	-	4 ('17)	2 ('02)	1 ('14)	8 ('17)
vs. NU	-	5 ('02)	2 ('09)	1 ('16)	8 ('16)
vs. ND	-	1 ('15)	2 ('17)	-	3 ('17)
vs. PC	-	4 ('12)	2 ('14)	-	7 ('16)
vs. UVM	1 ('21)	2 ('14)	1 ('15)	-	4 ('21)

SELDING PENFONWANCE					
	Years (Last)	Record			
No. 1 Seed	2 (2017)	8-0			
No. 2 Seed	5 (2014)	10-7			
No. 3 Seed	_	_			
No. 4 Seed	5 (2019)	13-9-2			
No. 5 Seed	7 (2010)	10-14			
No. 6 Seed	5 (2004)	4-8-1			
No. 7 Seed	5 (2018)	3-9			
No. 8 Seed	1 (2003)	0-2			
No. 9 Seed	-	_			
No. 10 Seed	_	_			
No. 11 Seed	_	_			
No. 12 Seed	_	_			

Merrimack

	OR	QF	Semi	Final	All-Time
vs. BC:	0-0	1-10	0-1	0-1	1-12-0
vs. BU:	0-0	3-9	0-0	0-0	3-9-0
vs. UConn:	0-0	0-0	0-0	0-0	0-0-0
vs. Maine:	0-1	3-5	0-0	0-0	3-6-0
vs. UMass:	0-0	0-0	0-0	0-0	0-0-0
vs. UML:	2-0	0-2	0-0	0-0	2-2-0
vs. UNH:	3-3	0-8	1-0	0-0	4-11-0
vs. NU:	2-0	0-0	0-0	0-0	2-0-0
vs. ND:	0-0	0-0	0-0	0-0	0-0-0
vs. PC:	0-0	0-2	0-0	0-0	0-2-0
vs. UVM:	0-0	0-0	0-0	0-0	0-0-0
Total:	7-4	7-36	1-1	0-1	15-42-0

Playoff appearances (last): 23 (2018)
Quarterfinal appearances: 21 (2018)
Semifinal appearances: 2 (2011)
Consolation appearances: Title game appearances: 1 (2011)
Championships: --

MATCH UPS

Number of seasons faced an opponent in a given round (Year of last meeting in parentheses)
All series count as one meeting

	OR	QF	Semi	Final	All-Time
vs. BC	-	5 ('18)	1 ('98)	1 ('11)	7 ('18)
vs. BU	-	6 ('15)	-	-	6 ('15)
vs. UConr	n -	-	-	-	-
vs. Maine	1 ('14)	4 ('12)	-	-	5 ('14)
vs. UMass	s -	-	-	-	-
vs. UML	1 ('18)	1 ('94)	-	-	2 ('18)
vs. UNH	2 ('17)	4 ('02)	1 ('11)	-	7 ('17)
vs. NU	1 ('15)	-	-	-	-
vs. ND	-	-	-	-	-
vs. PC	-	-	-	-	-
vs. UVM	-	-	-	-	-

SEEDING PERFORMANCE

	Years (Last)	Record
No. 1 Seed		_
No. 2 Seed	_	_
No. 3 Seed	_	_
No. 4 Seed	2 (2011)	3-3
No. 5 Seed	1 (2012)	1-2
No. 6 Seed	4 (2013)	1-7
No. 7 Seed	7 (2017)	3-14
No. 8 Seed	6 (2002)	3-11
No. 9 Seed	_	_
No. 10 Seed	1 (2018)	2-2
No. 11 Seed	2 (2015)	2-3
No. 12 Seed	· - ·	_

New Hampshire

	OR	QF	Semi	Final	All-Time
vs. BC:	0-0	2-3-0	1-3	0-3	3-9-0
vs. BU:	0-0	1-3-1	1-3	1-1	3-7-1
vs. UConn:	2-0	0-0-0	0-0	0-0	2-0-0
vs. Maine:	1-2	0-4-0	0-0	1-1	2-7-0
vs. UMass:	0-0	4-0-0	2-1	0-0	6-1-0
vs. UML:	0-0	5-5-0	1-1	0-1	6-7-0
vs. MC:	3-3	8-0-0	0-1	0-0	11-4-0
vs. NU:	0-0	5-2-0	0-0	0-0	5-2-0
vs. ND:	0-0	0-0-0	0-0	0-0	0-0-0
vs. PC:	0-0	11-7-0	3-0	0-0	14-7-0
vs. UVM:	0-0	3-2-0	0-0	0-0	3-2-0
Total:	6-5	39-26-1	8-9	2-6	55-47-2

Playoff appearances (last): 34 (2021) Quarterfinal appearances: 32 (2021) Semifinal appearances: 17 (2015) Consolation appearances: 2 (1994) Title game appearances: 8 (2008) Championships: 2 (2003)

MATCH UPS

Number of seasons faced an opponent in a given round (Year of last meeting in parentheses)
All series count as one meeting

	OR	QF	Semi	Final	All-Time
vs. BC	-	3 ('21)	4 ('08)	3 ('07)	10 ('21)
vs. BU	-	2 ('12)	4 ('15)	2 ('03)	8 ('15)
vs. UConi	n 1 ('15)	-	-	-	-
vs. Maine	2 ('21)	2 ('98)	-	2 ('02)	6 ('21)
vs. UMas	s -	2 ('08)	3 ('07)	-	5 ('08)
vs. UML	-	4 ('17)	2 ('02)	1 ('14)	8 ('17)
vs. MC	2 ('17)	4 ('02)	1 ('11)	-	7 ('17)
vs. NU	-	4 ('14)	-	-	5 ('14)
vs. ND	-	-	-	-	-
vs. PC	-	8 ('15)	3 ('14)	-	11 ('15)
vs. UVM	-	2 ('11)	-	-	2 ('11)

SLEDING PERFORMANCE					
	Years (Last)	Record			
No. 1 Seed	6 (2010)	17-5			
No. 2 Seed	4 (2011)	9-4			
No. 3 Seed	6 (2009)	7-9-1			
No. 4 Seed	6 (2014)	10-10			
No. 5 Seed	2 (1991)	2-3			
No. 6 Seed	3 (2012)	1-5			
No. 7 Seed	1 (1986)	0-1-1			
No. 8 Seed	1 (2015)	2-1			
No. 9 Seed	1 (2021)	1–1			
No. 10 Seed	2 (2017)	4-5			
No. 11 Seed	1 (2018)	0-2			
No. 12 Seed	<u> </u>	_			

Northeastern

	OR	QF	Semi	Final	All-Time
vs. BC:	0-0	1-4	1-2	1-0	2-6-0
vs. BU:	0-0	4-7	1-1	0-0	5-8-0
vs. UConn:	2-0	0-0	0-0	0-0	2-0-0
vs. Maine:	2-0	2-4	0-2	1-0	5-6-0
vs. UMass:	0-0	4-2	0-0	0-0	4-2-0
vs. UML:	0-0	3-8	1-2	1-0	4-10-0
vs. MC:	0-2	0-0	0-0	0-0	0-2-0
vs. UNH:	0-0	2-5	0-0	0-0	2-5-1
vs. ND:	0-0	2-0	0-0	0-0	2-0-0
vs. PC:	0-0	2-2	0-1	0-0	2-4-0
vs. UVM:	0-0	1-2	0-0	0-0	1-2-0
Total:	4-2	21-34	3-8	3-0	31-45-1

Playoff appearances (last): 29 (2021)
Quarterfinal appearances: 27 (2021)
Semifinal appearances: 10 (2019)
Consolation appearances: 2 (1994)
Title game appearances: 3 (2019)
Championships: 3 (2019)

MATCH UPS

Number of seasons faced an opponent in a given round (Year of last meeting in parentheses)
All series count as one meeting

	OR	QF	Semi	Final	All-Time
vs. BC	-	3 ('07)	3 ('16)	1 ('19)	7 ('19)
vs. BU	-	5 ('17)	2 ('19)	-	7 ('19)
vs. UConn	1 ('17)	-	-	-	1 ('17)
vs. Maine	1 ('16)	3 ('19)	2 ('91)	1 ('88)	7 ('19)
vs. UMass	-	3 ('21)	-	-	3 ('21)
vs. UML	-	5 ('02)	2 ('09)	1 ('16)	8 ('16)
vs. MC	1 ('15)	-	-	-	1 ('15)
vs. UNH	-	4 ('14)	-	-	5 ('14)
vs. ND	-	-	-	-	-
vs. PC	-	2 ('94)	1 ('18)	-	3 ('18)
vs. UVM	-	1 ('08)	-	-	1 ('08)

SEEDING PERFORMANCE

	Years (Last)	Record
No. 1 Seed		_
No. 2 Seed	3 (2018)	6-4
No. 3 Seed	3 (2019)	6-3
No. 4 Seed	3 (1998)	3-4-1
No. 5 Seed	3 (2014)	3-5
No. 6 Seed	9 (2021)	10-15
No. 7 Seed	4 (2007)	0-7
No. 8 Seed	4 (2017)	3-7
No. 9 Seed	_	_
No. 10 Seed	_	_
No. 11 Seed	_	_
No. 12 Seed	_	_

Providence

	OR	QF	Semi	Final	All-Time
vs. BC:	0-0	3-6-0	0-2	1-1	4-9-0
vs. BU:	0-0	8-8-0	2-2	0-2	10-12-0
vs. UConn:	0-0	1-0-0	0-0	0-0	1-0-0
vs. Maine:	0-0	6-3-0	2-2	1-0	9-5-0
vs. UMass:	2-0	0-0-0	0-0	0-0	2-0-0
vs. UML:	0-0	3-4-1	0-2	0-0	3-7-1
vs. MC:	0-0	2-0-0	0-0	0-0	2-0-0
vs. UNH:	0-0	7-11-0	0-3	0-0	7-14-0
vs. NU:	0-0	2-2-0	1-0	0-0	4-2-0
vs. ND:	0-0	0-2-0	0-0	0-0	0-2-0
vs. UVM:	0-0	0-0-0	0-0	0-0	0-0-0
Total:	2-0	32-36-1	5-11	2-3	42-51-1

Playoff appearances (last): 33 (2019)
Quarterfinal appearances: 32 (2021)
Semifinal appearances: 15 (2018)
Consolation appearances: 1 (1986)
Title game appearances: 5 (2018)
Championships: 2 (1996)

MATCH UPS

Number of seasons faced an opponent in a given round (Year of last meeting in parentheses)
All series count as one meeting

	OR	QF	Semi	Final	All-Time
vs. BC	-	4 ('19)	2 ('12)	2 ('01)	8 ('19)
vs. BU	-	7 ('05)	4 ('96)	2 ('18)	13 ('18)
vs. UConn	-	1 ('21)	-	-	1 ('21)
vs. Maine	-	5 ('18)	3 ('01)	1 ('96)	9 ('18)
vs. UMass	1 ('17)	-	-	-	1 ('17)
vs. UML	-	4 ('12)	2 ('16)	-	7 ('16)
vs. MC	-	1 ('16)	-	-	1 ('16)
vs. UNH	-	8 ('15)	3 ('14)	-	11 ('15)
vs. NU	-	2 ('94)	1 ('18)	-	3 ('18)
vs. ND	-	1 ('17)	-	-	1 ('17)
vs. UVM	-	-	-	-	-

OLLDING I LI	II OI IIMAITOL	
	Years (Last)	Record
No. 1 Seed		_
No. 2 Seed	3 (2019)	4-5
No. 3 Seed	6 (2018)	13-7
No. 4 Seed	8 (2013)	14-12
No. 5 Seed	8 (2017)	4-13-1
No. 6 Seed	3 (1995)	4-4
No. 7 Seed	4 (2012)	3-8
No. 8 Seed	1 (2007)	0-2
No. 9 Seed	_	_
No. 10 Seed	_	_
No. 11 Seed	_	_
No. 12 Seed	-	-

Vermont

	OR	QF	Semi	Final	All-Time
vs. BC:	0-0	3-9	0-1	0-1	3-11-0
vs. BU:	0-0	1-2	1-0	0-0	2-2-0
vs. UConn:	2-0	0-0	0-0	0-0	2-0-0
vs. Maine:	4-1	0-0	0-0	0-0	4-1-0
vs. UMass:	2-2	0-0	0-0	0-0	2-2-0
vs. UML:	0-1	1-4	0-1	0-0	1-6-0
vs. MC:	0-0	0-0	0-0	0-0	0-0-0
vs. UNH:	0-0	2-3	0-0	0-0	2-3-0
vs. NU:	0-0	2-1	0-0	0-0	2-1-0
vs. UND:	0-0	0-0	0-0	0-0	0-0-0
vs. PC:	0-0	0-0	0-0	0-0	0-0-0
Total:	8-4	9-19	1-2	0-1	18-26-0

Playoff appearances (last): 13 (2021)
Quarterfinal appearances: 11 (2017)
Semifinal appearances: 3 (2015)
Title game appearances: 1 (2008)
Championships: --

MATCH UPS

Number of seasons faced an opponent in a given round (Year of last meeting in parentheses)
All series count as one meeting

	OR	QF	Semi	Final	All-Time
vs. BC	-	4 ('17)	1 ('10)	1 ('08)	7 ('17)
vs. BU	-	1 ('07)	1 ('08)	-	2 ('08)
vs. UConr	n -	-	-	-	-
vs. Maine	2 ('17)	-	-	-	2 ('17)
vs. UMass	s 2 ('18)	-	-	-	2 ('18)
vs. UML	1 ('21)	2 ('14)	1 ('15)	-	4 ('21)
vs. MC	-	-	-	-	-
vs. UNH	-	2 ('11)	-	-	2 ('11)
vs. NU	-	1 ('08)	-	-	1 ('08)
vs. ND	-	-	-	-	-
vs. PC	-	-	-	-	-

	Years (Last)	Record
No. 1 Seed		_
No. 2 Seed	_	_
No. 3 Seed	1 (2008)	3-2
No. 4 Seed	1 (2009)	0-2
No. 5 Seed	-	_
No. 6 Seed	3 (2017)	3-6
No. 7 Seed	4 (2015)	6-9
No. 8 Seed	1 (2010)	2-2
No. 9 Seed	2 (2018)	4-4
No. 10 Seed	1 (2021)	0-1
No. 11 Seed		_
No. 12 Seed	-	-

HOCKEY EAST TOURNAMENT TEAM ADVANCEMENT

Championships:

- 11 Boston College ('87, '90, '98, '99, '01, '05, '07, '08, '10, '11, '12)
- 9 Boston University ('86, '91, '94, '95, '97, '06, '09, '15, '18)
- 5 Maine ('89, '92, '93, '00, '04)
- 3 Northeastern (1988, 2016, 2019)
- 3 UMass Lowell (2013, 2014, 2017)
- 2 New Hampshire (2002, 2003)
- 2 Providence (1985, 1996)

Back-to-Back Championships:

Boston College - Three in a row (2010, 2011 and 2012)

UMass Lowell - 2013 and 2014

Boston College - 2007 and 2008

New Hampshire - 2002 and 2003

Boston College - 1998 and 1999

Boston University - 1994 and 1995

Maine - 1992 and 1993

Championship Game Appearances:

- 18 Boston College ('85, '86, '87, '89, '90, '98, '99, '00, '01, '05, '06, '07, '08, '10, '11, '12, '17, '19)
- 14 Maine ('87, '88, '89, '90, '91, '92, '93, '96, '98, '00, '02, '04, '10, '12)
- 12 Boston University ('86, '91, '93, '94, '95, '97, '03, '06, '09, '13, '15, '18)
- 8 New Hampshire ('92, '97, '99, '02, '03, '05, '07, '14)
- 7 UMass Lowell ('94, '09, '13, '14, '15, '16, '17)
- 5 Providence ('85, '95, '96, '01, '18)
- 3 Northeastern (1988, 2016, 2019)
- 1 Massachusetts (2004)
- 1 Merrimack (2011)
- 1 Vermont (2008)

Consecutive Championship Game Appearances:

- 7 Maine (1987-1993)
- 5 UMass Lowell (2013-17)
- 4 Boston College (1998-2001, 2005-2008)

Semifinal Appearances:

- 25 Boston College ('85, '86, '87, '89, '90, '92, '97, '98, '99, '00, '01, '03, '05, '06, '07, '08, '09, '10, '11, '12, '13, '16, '17, '18, '19)
- 25 Boston University ('85, '86, '90, '91, '93, '94, '95, '96, '97, '00, '02, '03, '04, '05, '06, '07, '08, '09, '10, '12, '13, '15, '17, '18, '19)
- 19 Maine ('87, '88, '89, '90, '91, '92, '93, '95, '96, '98, '99, '00, '01, '02, '04, '05, '06, '10, '12)
- 18 UMass Lowell ('85, '86, '87, '88, '93, '94, '95, '96, '97, '98, '01, '02, '09, '13, '14, '15, '16, '17)
- 17 New Hampshire ('90, '92, '93, '94, '97, '99, '00, '02, '03, '04, '05, '06, '07, '08, '11, '14, '15)
- 15 Providence ('85, '86, '88, '89, '91, '92, '95, '96, '99, '01, '12, '13, '14, '16, '18)
- 10 Northeastern ('87, '88, '89, '91, '94, '09, '11, '16, '18, 19)
- 4 Massachusetts ('03, '04, '07, '19)
- 3 Vermont ('08, '10, '15)
- 2 Merrimack ('98, '11)
- 2 Notre Dame ('14, '17)

Consecutive Semifinal Appearances:

- 9 Boston College (2005-2013)
- 9 Boston University (2002-2010)
- 7 Maine (1987-93)
- 7 New Hampshire (2002-2008)
- 6 UMass Lowell (1993-1998)
- 5 Maine (1998-2002)
- 5 Boston College (1997-2001)
- 5 Boston University (1993-1997)
- 5 UMass Lowell (2013-2017)

HOW SEEDS HAVE FARED IN THE HOCKEY EAST TOURNAMENT

Semifinals: 1985: #1 BC def. #5 Lowell, #3 PC def. #2 BU #1 BC def. #6 Lowell, #2 BU def. #4 PC 1987: #1 BC def. #5 NU, #3 Maine def. #2 Lowell 1988: #1 Maine def. #6 PC (two games, total goals) #2 NU def. #4 Lowell 1989: #1 BC def. #4 PC, #2 Maine def. #3 NU 1990: #1 BC def. #5 UNH, #2 Maine def. #3 BU 1991: #3 BU def. #4 PC, #2 Maine def. #8 NU 1992: #1 Maine def. #5 BC, #2 UNH def. #3 PC 1993: #1 Maine def. #4 UML, #2 BU def. #3 UNH 1994: #1 BU def. #4 NU, #2 UML def. #3 UNH 1995: #2 BU def. #5 UML, #6 PC def. #1 Maine 1996: #4 PC def. #1 BU, #3 Maine def. #2 UML 1997: #1 BU def. #6 UML, #2 UNH def. #5 BC 1998: #2 BC def. #8 Merrimack. #6 Maine def. #5 UML 1999: #1 UNH def. #4 PC, #3 BC def. #2 Maine 2000: #4 Maine def. #1 BU. #3 BC def. #2 UNH 2001: #1 BC def. #5 UML, #3 PC def. #2 Maine 2002: #1 UNH def. #4 UML, #3 Maine def. #2 BU 2003: #1 UNH def. #6 UMass, #5 BU def. #2 BC 2004: #2 Maine def. #8 BU, #3 UMass def. #4 UNH 2005: #1 BC def. #4 Maine, #3 UNH def. #2 BU 2006: #1 BU def. #4 UNH, #3 BC def. #2 Maine 2007: #1 UNH def. #4 UMass, #2 BC def. #3 BU 2008: #4 BC def. #1 UNH, #3 UVM def. #2 BU 2009: #1 BU def. #6 BC, #5 UML def. #2 NU 2010: #2 BC def. #8 UVM, #4 Maine def. #3 BU 2011: #1 BC def. #6 NU, #4 Merrimack def. #2 UNH 2012: #1 BC def. #7 PC, #4 Maine def. #3 BU 2013: #1 UML def. #4 PC, #3 BU def. #2 BC 2014: #2 UML def. #8 ND, #4 UNH def. #3 PC 2015: #4 UML def. #7 UVM, #1 BU def. #8 UNH 2016: #6 NU def. #1 BC, #4 UML def. #2 PC 2017: #1 UML def. #4 ND, #3 BC def. #2 BU 2018: #4 BU def. #1 BC, #3 PC def. #2 NU 2019: #7 BC def. #1 UMA, #3 NU def. #5 BU 2020: No Tournament Held (COVID-19 Pandemic) 1 vs 4: 14 times (No. 1 seed leads 10-4 - last in 2018) 1 vs. 5: 5 times (No. 1 leads 5-0 - last in 2001) 1 vs. 6: 8 times (No. 1 leads 7-1 - last in 2012) 1 vs. 7: 1 time (No. 1 leads 1-0 - last in 2012) 1 vs. 8: 2 times (Tied 1-1 - last in 2019) 2 vs. 3: 19 times (No. 3 leads 13-6 - last in 2018) 2 vs. 4: 3 times (No. 2 leads 2-1 - last in 2011) 2 vs. 5: 4 times (Tied 2-2 - last in 2009) 2 vs. 8: 5 times (No. 2 leads 5-0 - last in 2014) 3 vs. 4: 5 times (No. 3 leads 3-2 - last in 2014) 3 vs. 5: 1 time (No. 3 leads 1-0 - last in 2019) 4 vs. 7: 1 time (No. 4 seed leads 1-0 - last in 2015) 5 vs. 6: 1 time (No. 6 leads 1-0 - last in 1998)

Appearances in semifinals

No. 1: 30 - last in 2019 - 23-7 record (plus one victory for Maine in 1988) No. 2: 32 - last in 2018 - 16-16 record)

(plus one loss for NU in 1988)

No. 3: 25 - last in 2019 - 16-9 record

No. 4: 24 - last in 2017 - 10-14 record

(plus one victory for Lowell in 1988)

No. 5: 11 - last in 2019 - 2-9 record

No. 6: 9 - last in 2016 - 3-6 record (plus one loss for PC in 1988)

No. 7: 3 - last in 2019 - 1-2 record

No. 8: 6 - last in 2014 - 0-6 record

Championship Game:

1985: #3 PC def. #1 BC 1986: #2 BU def. #1 BC 1987: #1 BC def. #3 Maine 1988: #2 NU def. #1 Maine 1989: #2 Maine def. #1 BC 1990: #1 BC def. #2 Maine 1991: #3 BU def. #2 Maine 1992: #1 Maine def. #2 UNH

1993: #1 Maine def. #2 BU 1994: #1 BU def. #2 UML

1995: #2 BU def. #6 PC

1996: #4 PC def. #3 Maine

1997: #1 BU def. #2 UNH 1998: #2 BC def. #6 Maine

1999: #3 BC def. #1 UNH

2000: #4 Maine def. #3 BC

2001: #1 BC def. #3 PC

2002: #1 UNH def. #3 Maine

2003: #1 UNH def. #5 BU

2004: #2 Maine def. #3 UMass

2005: #1 BC def. #3 UNH

2006: #1 BU def. #3 BC

2007: #2 BC def. #1 UNH

2008: #4 BC def. #3 UVM

2009: #1 BU def. #5 UML

2010: #2 BC def. #4 Maine

2011: #1 BC def. #4 Merrimack

2012: #1 BC def. #4 Maine

2013: #1 UML def. #3 BU

2014: #2 UML def. #4 UNH

2015: #1 BU def. #4 UML

2016: #6 NU def. #4 UML

2017: #1 UML def. #3 BC

2018: #4 BU def. #3 PC

2019: #3 NU def. #7 BC

2020: No Tournament Held (COVID-19 Pandemic)

1 vs 2: 9 times (No. 1 leads 5-4 - last in 2007)

1 vs. 3: 9 times (No. 1 leads 7-2 - last in 2017)

1 vs. 4: 3 times (No. 1 leads 3-0 - last in 2015)

1 vs. 5: 2 times (No. 1 leads 2-0 - last in 2009)

2 vs. 3: 2 times (Tied 1-1 - last in 2004)

2 vs. 4: 2 times (No. 2 leads 2-0 - last in 2014)

2 vs. 6: 2 times (No. 2 leads 2-0 - last in 1998)

3 vs. 4: 4 times (No. 4 leads 4-0 - last in 2018)

3 vs. 7: 1 time (No. 3 leads 1-0 - last in 2019)

4 vs. 6: 1 time (No. 6 leads 1-0 - last in 2016)

Championships:

No. 1 seed: 17 titles - last in 2017 No. 2 seed: 9 titles - last in 2014 No. 3 seed: 4 titles - last in 2019 No. 4 seed: 4 titles - last in 2018 No. 6 seed: 1 title - last in 2016

Appearances in Championship Game:

No. 1 seed: 23 - last in 2017 - 17-6 record No. 2 seed: 15 - last in 2014 - 9-6 record No. 3 seed: 16 - last in 2019 - 4-12 record No. 4 seed: 10 - last in 2018 - 4-6 record No. 5 seed: 2 - last in 2009 - 0-2 record No. 6 seed: 3 - last in 2016 -1-2 record No. 7 seed: 1 - last in 2019 - 0-1 record

BOSTON COLLEGE (74-34-2)

Opening Round (0-1)

Year	Game	Result	Site
1995	#8 Boston College 4, #9 Massachusetts 5	L	BC

Quarterfinals (45-19-1) 31 Appearances

Quarte	rfinals (45-19-1) 31 Appearances		
<u>Year</u>		Result_	<u>Site</u>
1988	#5 Boston College 3, #4 Lowell 3 (Gm1)	T	UML
1988	#5 Boston College 2, #4 Lowell 5 (Gm2)	L W	UML
1990 1990	#1 Boston College 3, #8 Merrimack 1 (Gm1) #1 Boston College 3, #8 Merrimack 6 (Gm2)	L VV	BC BC
1990	#1 Boston College 8, #8 Merrimack 6 (Gm3)	W	BC
1991	#1 Boston College 5, #8 Northeastern 6	L	BC
1992	#5 Boston College 5, #4 Boston University 2	w	BU
1993	#7 Boston College 2, #2 Boston University 6 (Gm1		BU
1993	#7 Boston College 1, #2 Boston University 5 (Gm2	,	BU
1994	#6 Boston College 1, #3 New Hampshire 4 (Gm1)	Ĺ	UNH
1994	#6 Boston College 5, #3 UNH 6 (2OT) (Gm2)	L	UNH
1996	#5 Boston College 2, #4 Providence 5 (Gm1)	L	PC
1996	#5 Boston College 2, #4 Providence 4 (Gm2)	L	PC
1997	#5 Boston College 7, #4 Merrimack 6 (Gm1)	W	BC
1997	#5 Boston College 5, #4 Merrimack 3 (Gm2)	W	BC
1998	#2 Boston College 4, #7 Providence 3 (Gm1)	W	ВС
1998	#2 Boston College 6, #7 Providence 3 (Gm2)	W	ВС
1999	#3 Boston College 5, #6 UMass Lowell 0 (Gm1)	W	BC
1999	#3 Boston College 5, #6 UMass Lowell 4 (Gm2)	W	BC
2000	#3 Boston College 8, #6 Northeastern 4 (Gm1)	W	BC
2000	#3 Boston College 3, #6 Northeastern 2 (Gm2)	W W	BC
2001 2001	#1 Boston College 1, #8 Merrimack 0 (Gm1)	W	BC BC
2001	#1 Boston College 5, #8 Merrimack 1 (Gm2) #6 Boston College 3, #3 Maine 7 (Gm1)	L	ME
2002	#6 Boston College 2, #3 Maine 4 (Gm2)	Ĺ	ME
2003	#2 Boston College 4, #7 Merrimack 1 (Gm1)	w	BC
2003	#2 Boston College 2, #7 Merrimack 1 (Gm2)	W	BC
2004	#1 Boston College 2, #8 Boston University 3 (Gm1) L	ВС
2004	#1 Boston College 4, #8 Boston University 0 (Gm2) W	BC
2004	#1 Boston College 2, #8 Boston University 4 (Gm3	Ĺ	BC
2005	#1 Boston College 3, #8 Massachusetts 2 (OT) (Gm	1)W	BC
2005	#1 Boston College 5, #8 Massachusetts 1 (Gm2)	W	BC
2006	#3 Boston College 3, #6 Vermont 2 (OT) (Gm1)	W	BC
2006	#3 Boston College 6, #6 Vermont 2 (Gm2)	W	ВС
2007	#2 Boston College 3, #7 Northeastern 0 (Gm1)	W	BC
2007	#2 Boston College 7, #7 Northeastern 1 (Gm2)	W	BC
2008	#4 Boston College 5, #5 Providence 1 (Gm1)	W	BC
2008 2009	#4 Boston College 5, #5 Providence 1 (Gm2) #6 Boston College 5, #3 New Hampshire 3	W W	BC UNH
2009	#6 Boston College 1, #3 New Hampshire 0	W	UNH
2010	#2 Boston College 6, #7 Massachusetts 5	W	BC
2010	#2 Boston College 5, #7 Massachusetts 2	W	BC
2011	#1 Boston College 4, #8 Massachusetts 1	W	BC
2011	#1 Boston College 4, #8 Massachusetts 2	W	ВС
2012	#1 Boston College 2, #8 Massachusetts 1	W	BC
2012	#1 Boston College 3, #8 Massachusetts 2	W	BC
2013	#2 Boston College 4, #7 Vermont 2	W	BC
2013	#2 Boston College 4, #7 Vermont 1	W	BC
2014	#1 Boston College 2, #8 Notre Dame 7	L	BC
2014	#1 Boston College 4, #8 Notre Dame 2	W	ВС
2014	#1 Boston College 2, #8 Notre Dame 4	L	BC
2015	#3 Boston College 4, #7 Vermont 2	W	BC
2015	#3 Boston College 1, #7 Vermont 3	L	BC
2015	#3 Boston College 0, #7 Vermont 1	L W	BC
2016	#1 Boston College 3, #9 Vermont 0		BC
2016 2016	#1 Boston College 2, #9 Vermont 4 #1 Boston College 4, #9 Vermont 3 (OT)	L W	BC BC
2016	#3 Boston College 7, #6 Vermont 0	W	BC
2017	#3 Boston College 7, #6 Vermont 4	W	BC
2018	#1 Boston College 1, #10 Merrimack 0	W	BC
2018	#1 Boston College 4, #10 Merrimack 3 (OT)	W	BC
2019	#7 Boston College 4, #2 Providence 5 (OT)	Ĺ	PC
2019	#7 Boston College 4, #2 Providence 3 (OT)	W	PC
2019	#7 Boston College 2, #2 Providence 1	W	PC
2021	#1 Boston College 3, #9 New Hampshire 2	W	BC

Boston College (cont.)

Semifinals (18-7) 25 Appearances

Year	Game	Result	Site
1985	#1 Boston College 6, #5 UMass Lowell 5	W	PCC
1986	#1 Boston College 5, #6 UMass Lowell 2	W	PCC
1987	#1 Boston College 9, #5 Northeastern 3	W	BG
1989	#1 Boston College 6, #4 Providence 5 (2OT)	W	BC
1990	#1 Boston College 5, #5 New Hampshire 4 (OT)	W	BC
1992	#5 Boston College 3, #1 Maine 7	L	BG
1997	#5 Boston College 0, #2 New Hampshire 4	L	FC
1998	#2 Boston College 7, #8 Merrimack 2	W	FC
1999	#3 Boston College 3, #2 Maine 2	W	FC
2000	#3 Boston College 2, #2 New Hampshire 1	W	FC
2001	#1 Boston College 5, #5 UMass Lowell 1	W	FC
2003	#2 Boston College 5, #5 Boston University 6 (2OT) L	FC
2005	#1 Boston College 2, #4 Maine 1 (2OT)	W	TD
2006	#3 Boston College 4, #2 Maine 1	W	TD
2007	#2 Boston College 6, #3 Boston University 2	W	TD
2008	#4 Boston College 5, #1 New Hampshire 4 (3OT)	W	TD
2009	#6 Boston College 2, #1 Boston University 3	L	TD
2010	#2 Boston College 3, #8 Vermont 0	W	TD
2011	#1 Boston College 5, #6 Northeastern 4	W	TD
2012	#1 Boston College 4, #7 Providence 2	W	TD
2013	#2 Boston College 3, #3 Boston University 6	L	TD
2016	#1 Boston College 4, #6 Northeastern 5	L	TD
2017	#3 Boston College 3, #2 Boston University 2	W	TD
2018	#1 Boston College 3, #4 Boston University 4 (OT)	L	TD
2019	#7 Boston College 3, #1 Massachusetts 0	W	TD

Championship Game (11-7) 18 Appearances

<u>Year</u>	Game	Result	Site
1985	#1 Boston College 1, #3 Providence 2 (OT)	L	PCC
1986	#1 Boston College 4, #2 Boston University 9	L	PCC
1987	#1 Boston College 4, #3 Maine 2	W	BG
1989	#1 Boston College 4, #2 Maine 5	L	BC
1990	#1 Boston College 4, #2 Maine 3	W	BC
1998	#2 Boston College 3, #6 Maine 2	W	FC
1999	#3 Boston College 5, #1 New Hampshire 4 (OT)	W	FC
2000	#3 Boston College 1, #4 Maine 2	L	FC
2001	#1 Boston College 5, #3 Providence 3	W	FC
2005	#1 Boston College 3, #3 New Hampshire 1	W	TD
2006	#3 Boston College 1, #1 Boston University 2 (OT)	L	TD
2007	#2 Boston College 5, #1 New Hampshire 2	W	TD
2008	#4 Boston College 4, #3 Vermont 0	W	TD
2010	#2 Boston College 7, #4 Maine 6 (OT)	W	TD
2011	#1 Boston College 5, #4 Merrimack 3	W	TD
2012	#1 Boston College 4, #4 Maine 1	W	TD
2017	#3 Boston College 3, #1 UMass Lowell 4	L	TD
2019	#7 Boston College 2, #3 Northeastern 3	L	TD

Consolation Game (0-0-1)

<u>Year</u>	Game	Result	Site
1997	#5 Boston College 2, #6 UMass Lowell 2 (OT)	Т	FC

BOSTON UNIVERSITY (76-42-1)

Opening Round (2-1) 2 Appearances

Year	Game	Result	Site
2014	#9 Boston University 2, #8 Notre Dame 3	L	ND
2016	#5 Boston University 2, #12 Massachusetts 1 (OT) W	BU
2016	#5 Boston University 5, #12 Massachusetts 4	W	BU

Quarte Year	erfinals (51-25-1) 33 Appearances Game	Result	Site
1985	#2 Boston University 7, #7 Maine 4 (Gm1)	W	BU
1985	#2 Boston University 4, #7 Maine 2 (Gm2)	W	BU
1986	#2 Boston University 1, #7 New Hampshire 1 (Gm	1) T	BU
1986	#2 Boston University 4, #7 New Hampshire 3 (Gm	2)W	BU
1987	#4 Boston University 2, #5 Northeastern 3	L	BU
1988	#3 Boston University 2, #6 Providence 3 (Gm1)	L	BU
1988	#3 Boston University 4, #6 Providence 6 (Gm2)	L	BU
1989	#5 Boston University 2, #4 Providence 3	L	PC
1990	#3 Boston University 3, #6 Northeastern 4 (Gm1)	L	BU
1990	#3 Boston University 5, #6 Northeastern 2 (Gm2)	W	BU
1990	#3 Boston University 5, #6 Northeastern 3 (Gm3)	W	BU
1991	#3 Boston University 7, #6 Merrimack 1	W	BU
1992	#4 Boston University 2, #5 Boston College 5	L) W	BU BU
1993 1993	#2 Boston University 6, #7 Boston College 2 (Gm1 #2 Boston University 5, #7 Boston College 1 (Gm2	,	BU
1993	#1 Boston University 8, #8 Maine 5 (Gm1)	W	BU
1994	#1 Boston University 4, #8 Maine 3 (Gm2)	W	BU
1995	#2 Boston University 4, #7 Merrimack 3	W	BU
1996	#1 Boston University 5, #8 Massachusetts 2 (Gm1)		BU
1996	#1 Boston University 14, #8 Massachusetts 1 (Gm/		BU
1997	#1 Boston University 6, #8 Northeastern 2 (Gm1)	w	BU
1997	#1 Boston University 7, #8 Northeastern 1 (Gm2)	W	BU
1998	#1 Boston University 1, #8 Merrimack 4 (Gm1)	L	BU
1998	#1 Boston University 6, #8 Merrimack 5 (Gm2)	W	BU
1998	#1 Boston University 4, #8 Merrimack 5 (Gm3)	L	BU
1999	#5 Boston University 2, #4 Providence 8 (Gm1)	L	PC
1999	#5 Boston University 8, #4 Providence 2 (Gm2)	W	PC
1999	#5 Boston University 1, #4 Providence 5 (Gm3)	L	PC
2000	#1 Boston University 4, #8 Massachusetts 2 (Gm1)		BU
2000	#1 Boston University 5, #8 Massachusetts 2 (Gm2)		BU
2001	#6 Boston University 3, #3 Providence 6 (Gm1)	L	PC
2001	#6 Boston University 2, #3 Providence 1 (Gm2)	W	PC
2001	#6 Boston University 3, #3 Providence 4 2OT (Gm	,	PC
2002	#2 Boston University 3, #7 Providence 2 (Gm1)	W W	BU BU
2002 2003	#2 Boston University 4, #7 Providence 2 (Gm2) #5 Boston University 5, #4 Providence 4 OT	W	PC
2003	#5 Boston University 7, #4 Providence 1	W	PC
2003	#8 Boston University 3, #1 Boston College 2	W	BC
2004	#8 Boston University 0, #1 Boston College 4	Ľ	BC
2004	#8 Boston University 4, #1 Boston College 2	w	BC
2005	#2 Boston University 1, #7 Providence 4	L	BU
2005	#2 Boston University 2, #7 Providence 0	W	BU
2005	#2 Boston University 2, #7 Providence 0	W	BU
2006	#1 Boston University 4, #8 Massachusetts 1	W	BU
2006	#1 Boston University 4, #8 Massachusetts 1	W	BU
2007	#3 Boston University 2, #6 Vermont 3	L	BU
2007	#3 Boston University 2, #6 Vermont 0	W	BU
2007	#3 Boston University 3, #6 Vermont 2 OT	W	BU
2008	#2 Boston University 5, #7 UMass Lowell 3	W	BU
2008	#2 Boston University 1, #7 UMass Lowell 4	L	BU
2008	#2 Boston University 4, #7 UMass Lowell 2	W	BU
2009	#1 Boston University 2, #8 Maine 1	W	BU
2009	#1 Boston University 3, #8 Maine 6	L	BU
2009	#1 Boston University 6, #8 Maine 2	W	BU
2010	#3 Boston University 3, #6 Merrimack 2	W	BU
2010	#3 Boston University 2, #6 Merrimack 3 OT	L	BU
2010	#3 Boston University 3, #6 Merrimack 0	W	BU
2011 2011	#3 Boston University 2, #6 Northeastern 4 #3 Boston University 5, #6 Northeastern 2	L W	BU BU
2011	#3 Boston University 5, #6 Northeastern 2 #3 Boston University 4, #6 Northeastern 5	VV L	BU
2011	#3 Boston University 2, #6 New Hampshire 3 2OT	L	BU
2012	#3 Boston University 4, #6 New Hampshire 2	W	BU
2012	#3 Boston University 4, #6 New Hampshire 2 #3 Boston University 5, #6 New Hampshire 4 2OT	W	BU
2012	#3 Boston University 3, #6 Merrimack 0	W	BU
2013	#3 Boston University 5, #6 Merrimack 3	W	BU
2015	#1 Boston University 6, #11 Merrimack 2	W	BU
2015	#1 Boston University 4, #11 Merrimack 0	W	BU
-	• ,		_

Boston University (cont.)

Quarterfinals (cont.)

Year	Game	Result	Site
2016	#5 Boston University 2, #4 UMass Lowell 3	L	UML
2016	#5 Boston University 0, #4 UMass Lowell 5	L	UML
2017	#2 Boston University 3, #8 Northeastern 2 (OT)	W	BU
2017	#2 Boston University 3, #8 Northeastern 2	W	BU
2018	#4 Boston University 5, #5 UConn 3 (OT)	W	BU
2018	#4 Boston University 2, #5 UConn 1	W	BU
2019	#5 Boston University 3, #4 UMass Lowell 0	W	UML
2019	#5 Boston University 4, #4 UMass Lowell 6	L	UML
2019	#5 Boston University 4, #4 UMass Lowell 1	W	UML
2021	#2 Boston University 2, #7 UMass Lowell 1	L	BU (WBA)

Semifinals (12-13) 25 Appearances

<u>Year</u>	Game	Result	Site
1985	#2 Boston University 2, #3 Providence 5	L	PCC
1986	#2 Boston University 3, #4 Providence 2	W	PCC
1990	#3 Boston University 1, #2 Maine 3	L	ME
1991	#3 Boston University 7, #4 Providence 5	W	BG
1993	#2 Boston University 2, #3 New Hampshire 0	W	BG
1994	#1 Boston University 5, #4 Northeastern 2	W	BG
1995	#2 Boston University 4, #5 UMass Lowell 2	W	BG
1996	#1 Boston University 4, #4 Providence 5	L	FC
1997	#1 Boston University 3, #6 UMass Lowell 2	W	FC
2000	#1 Boston University 2, #4 Maine 4	L	FC
2002	#2 Boston University 3, #3 Maine 4	L	FC
2003	#5 Boston University 6, #2 Boston College 5 (2OT) W	FC
2004	#8 Boston University 0, #2 Maine 1	L	FC
2005	#2 Boston University 2, #3 New Hampshire 5	L	TD
2006	#1 Boston University 9, #4 New Hampshire 2	W	TD
2007	#3 Boston University 2, #2 Boston College 6	L	TD
2008	#2 Boston University 1, #3 Vermont 3	L	TD
2009	#1 Boston University 3, #6 Boston College 2	W	TD
2010	#3 Boston University 2, #4 Maine 5	L	TD
2012	#3 Boston University 3, #4 Maine 5	L	TD
2013	#3 Boston University 6, #2 Boston College 3	W	TD
2015	#1 Boston University 4, #8 New Hampshire 1	W	TD
2017	#2 Boston University 2, #3 Boston College 3	L	TD
2018	#4 Boston University 4, #1 Boston College 3 (OT)	W	TD
2019	#5 Boston University 1, #3 Northeastern 2 (OT)	L	TD

Championship Game (9-3) 12 Appearances

<u>Year</u>	Game	Result	Site
1986	#2 Boston University 9, #1 Boston College 4	W	PCC
1991	#3 Boston University 4, #2 Maine 3 (OT)	W	BG
1993	#2 Boston University 2, #1 Maine 5	L	BG
1994	#1 Boston University 3, #2 UMass Lowell 2	W	BG
1995	#2 Boston University 3, #6 Providence 2	W	BG
1997	#1 Boston University 4, #2 New Hampshire 2	W	FC
2003	#5 Boston University 0, #1 New Hampshire 1 OT	L	FC
2006	#1 Boston University 2, #3 Boston College 1 (OT)	W	TD
2009	#1 Boston University 1, #5 UMass Lowell 0	W	TD
2013	#3 Boston University 0, #1 UMass Lowell 1	L	TD
2015	#1 Boston University 5, #4 UMass Lowell 3	W	TD
2018	#4 Boston University 2, #3 Providence 0	W	TD

Consolation Game (2-0)

<u>Year</u>	Game	Result	Site
1985	#2 Boston University 6, #5 Lowell 4	W	PCC
1996	#1 Roston University 7 #2 HMass Lowell 3	W	FC:

UNIVERSITY OF CONNECTICUT (0-9-0)

Opening Round (0-6) 3 Appearances

Year	Game	Result	Site
2015	#9 UConn 2, #8 New Hampshire 5	L	UNH
2015	#9 UConn 0, #8 New Hampshire 2	L	UNH
2016	#8 UConn 1, #9 Vermont 2	L	UConn
2016	#8 UConn 3, #9 Vermont 4	L	UConn
2017	#9 UConn 1, #8 Northeastern 3	L	NU
2017	#9 UConn 2. #8 Northeastern 6	L	NU

Quarterfinals (0-3) 2 Appearances

<u>Year</u>	Game	Result	<u>Site</u>
2018	#5 UConn 4, #4 Boston University 5 (OT)	L	BU
2018	#5 UConn 1, #4 Boston University 2	L	BU
2021	#4 UConn 1, #5 Providence 6	L	UC (FIF)

UNIVERSITY OF MAINE (56-43-0)

Opening Round (4-7) 6 Appearances

Year	Game	Result	Site
2014	#6 Maine 2, #11 Merrimack 0	W	ME
2015	#10 Maine 2, #7 Vermont 4	L	UVM
2015	#10 Maine 4, #7 Vermont 2	W	UVM
2015	#10 Maine 2, #7 Vermont 3 (OT)	L	UVM
2016	#11 Maine 2, #6 Northeastern 3 (OT)	L	NU
2016	#11 Maine 3, #6 Northeastern 4 (OT)	L	NU
2017	#11 Maine 0, #6 Vermont 5	L	UVM
2017	#11 Maine 1, #6 Vermont 5	L	UVM
2018	#6 Maine 4, #11 New Hampshire 1	W	ME
2018	#6 Maine 3, #11 New Hampshire 2	W	ME
2021	#8 Maine 2, #9 New Hampshire 7	L	ME

	•		
Quarte	rfinals (31-22) 26 Appearances		
<u>Year</u>	Game	Result	Site
1985	#7 Maine 4, #2 Boston University 7 (Gm1)	L	BU
1985	#7 Maine 2, #2 Boston University 4 (Gm2)	L	BU
1986	#5 Maine 4, #4 Providence 5 (Gm1)	L	PC
1986	#5 Maine 2, #4 Providence 5 (Gm2)	L	PC
1987	#3 Maine 5, #6 Providence 2	W	ME
1990	#2 Maine 7, #7 Lowell 3 (Gm1)	W	ME
1990	#2 Maine 16, #7 Lowell 0 (Gm2)	W	ME
1991	#2 Maine 5, #7 Lowell 3	W	ME
1992	#1 Maine 7, #7 Merrimack 0	W	ME
1993	#1 Maine 6, #8 Northeastern 1	W	ME
1993	#1 Maine 9, #8 Northeastern 5	W	ME
1994	#8 Maine 5, #1 Boston University 8 (Gm1)	L	BU
1994	#8 Maine 3, #1 Boston University 4 (Gm2)	L	BU
1995	#1 Maine 7, #9 Massachusetts 4	W	ME
1996	#3 Maine 4, #6 New Hampshire 2	W	ME
1996	#3 Maine 8, #6 New Hampshire 4	W	ME
1998	#6 Maine 3, #3 New Hampshire 2 (2OT)	W W	UNH
1998 1999	#6 Maine 5, #3 New Hampshire 3	W	ME
1999	#2 Maine 3, #7 Massachusetts 1 #2 Maine 5, #7 Massachusetts 2	W	ME
2000	#4 Maine 5, #5 Providence 3	W	ME
2000	#4 Maine 5, #5 Providence 3	W	ME
2000	#2 Maine 2, #7 Northeastern 1	W	ME
2001	#2 Maine 6, #7 Northeastern 3	W	ME
2002	#3 Maine 7, #6 Boston College 3	W	ME
2002	#3 Maine 4, #6 Boston College 2	W	ME
2003	#3 Maine 3, #6 Massachusetts 5	Ĺ	ME
2003	#3 Maine 2, #6 Massachusetts 4	Ĺ	ME
2004	#2 Maine 2, #7 Merrimack 1	W	ME
2004	#2 Maine 3, #7 Merrimack 2	W	ME
2005	#4 Maine 7, #5 UMass Lowell 2	W	ME
2005	#4 Maine 5, #5 UMass Lowell 1	W	ME
2006	#2 Maine 4, #7 UMass Lowell 3 (OT)	W	ME
2006	#2 Maine 4, #7 UMass Lowell 3	W	ME
2007	#5 Maine 2, #4 Massachusetts 3	L	UM
2007	#5 Maine 2, #4 Massachusetts 5	L	UM
2009	#8 Maine 1, #1 Boston University 2	L	BU
2009	#8 Maine 6, #1 Boston University 3	W	BU
2009	#8 Maine 2, #1 Boston University 6	L	BU
2010	#4 Maine 1, #5 UMass Lowell 2	L	ME
2010	#4 Maine 2, #5 UMass Lowell 0	W	ME
2010	#4 Maine 3, #5 UMass Lowell 2 (OT)	W	ME
2011	#5 Maine 4, #4 Merrimack 5	L	MC
2011	#5 Maine 2, #4 Merrimack 6	L	MC
2012	#4 Maine 2, #5 Merrimack 1	W	ME
2012	#4 Maine 2, #5 Merrimack 5	L	ME
2012	#4 Maine 2, #5 Merrimack 1	W	ME
2013	#8 Maine 1, #1 UMass Lowell 4	L	UML
2013	#8 Maine 1, #1 UMass Lowell 2 (OT)	L	UML
2014	#6 Maine 1, #3 Providence 3	L	PC
2014	#6 Maine 2, #3 Providence 4	L	PC PC
2018 2018	#6 Maine 3, #3 Providence 4 #6 Maine 2, #3 Providence 3	L L	PC
2010	TO MAINE 2, TO I TOMOGRICE S	_	10

Maine (cont.)

Semifinals (15-5) 20 Appearances

<u>Year</u>	Game	Result	Site
1987	#3 Maine 5, #2 Lowell 4	W	BG
1988	#1 Maine 6, #6 Providence 5 (Gm1)	W	ME
1988	#1 Maine 11, #6 Providence 2 (Gm2)	W	ME
1989	#2 Maine 3, #3 Northeastern 2 (OT)	W	BC
1990	#2 Maine 3, #3 Boston University 1	W	ME
1991	#2 Maine 4, #8 Northeastern 3 (OT)	W	BG
1992	#1 Maine 7, #5 Boston College 3	W	BG
1993	#1 Maine 7, #4 Lowell 5	W	BG
1995	#1 Maine 3, #6 Providence 7	L	ВG
1996	#3 Maine 5, #2 UMass Lowell 2	W	FC
1998	#6 Maine 6, #5 UMass Lowell 2	W	FC
1999	#2 Maine 2, #3 Boston College 3	L	FC
2000	#4 Maine 4, #1 Boston University 2	W	FC
2001	#2 Maine 3, #3 Providence 4	L	FC
2002	#3 Maine 4, #2 Boston University 3	W	FC
2004	#2 Maine 1, #8 Boston University 0	W	FC
2005	#4 Maine 1, #1 Boston College 2 (2OT)	L	TD
2006	#2 Maine 1, #3 Boston College 4	L	TD
2010	#4 Maine 5, #3 Boston University 2	W	TD
2012	#4 Maine 5, #3 Boston University 3	W	TD

Championship Game (5-9) 14 Appearances

<u>Year</u>	Game	Result	Site
1987	#3 Maine 2, #1 Boston College 4	L	BG
1988	#1 Maine 3, #2 Northeastern 4	L	BG
1989	#2 Maine 5, #1 Boston College 4	W	BC
1990	#2 Maine 3, #1 Boston College 4	L	BC
1991	#2 Maine 3, #3 Boston University 4 (OT)	L	BG
1992	#1 Maine 4, #2 New Hampshire 1	W	BG
1993	#1 Maine 5, #2 Boston University 2	W	BG
1996	#3 Maine 2, #4 Providence 3	L	FC
1998	#6 Maine 2, #2 Boston College 3	L	FC
2000	#4 Maine 2, #3 Boston College 1	W	FC
2002	#3 Maine 1, #1 New Hampshire 3	L	FC
2004	#2 Maine 2, #3 Massachusetts 1 (3OT)	W	FC
2010	#4 Maine 6, #2 Boston College 7 (OT)	L	TD
2012	#4 Maine 1, #1 Boston College 4	L	TD

Consolation Game (1-0)					
Year	Game	Result	Site		
1995	#1 Maine 6, #5 UMass Lowell 0	W	BG		

UNIVERSITY OF MASSACHUSETTS (15-37-0)

Opening Round (3-8) 6 Appearances

<u>Year</u>	Game	Result	Site
1995	#9 Massachusetts 5, #8 Boston College 4	W	BC
2014	#10 Massachusetts 1, #7 Vermont 2	L	UVM
2015	#12 Massachusetts 4, #5 Notre Dame 3 (5OT)	W	ND
2015	#12 Massachusetts 3, #5 Notre Dame 5	L	ND
2015	#12 Massachusetts 0, #5 Notre Dame 7	L	ND
2016	#12 Massachusetts 1, #5 Boston University 2 (OT) L	BU
2016	#12 Massachusetts 4, #5 Boston University 5	L	BU
2017	#12 Massachusetts 0, #5 Providence 3	L	PC
2017	#12 Massachusetts 1, #5 Providence 5	L	PC
2018	#8 Massachusetts 3, #9 Vermont 2 (OT)	W	MA
2018	#8 Massachusetts 3, #9 Vermont 4 (OT)	L	MA
2016	#8 Massachusetts 5, #9 Vermont 1 (OT)	W	MA

Quarterfinals (10-25) 18 Appearances

Year	Game	Result	Site
1995	#9 Massachusetts 4, #1 Maine 7	L	ME
1996	#8 Massachusetts 2, #1 Boston University 5 (Gm	1) L	BU
1996	#8 Massachusetts 1, #1 Boston University 14 (Gn	n2) L	BU
1997	#7 Massachusetts 1, #2 New Hampshire 5 (Gm1)	L	UNH
1997	#7 Massachusetts 2, #2 New Hampshire 8 (Gm2)	L	UNH
1999	#7 Massachusetts 1, #2 Maine 3 (Gm1)	L	ME
1999	#7 Massachusetts 2, #2 Maine 5 (Gm2)	L	ME
2000	#8 Massachusetts 2, #1 Boston University 4	L	BU
2000	#8 Massachusetts 2, #1 Boston University 5	L	BU
2003	#6 Massachusetts 5, #3 Maine 3	W	ME
2003	#6 Massachusetts 4, #3 Maine 2	W	ME
2004	#3 Massachusetts 6, #6 UMass Lowell 3	W	UM
2004	#3 Massachusetts 3, #6 UMass Lowell 1	W	UM
2005	#8 Massachusetts 2, #1 Boston College 3 (OT)	L	BC
2005	#8 Massachusetts 1, #1 Boston College 5	L	BC
2006	#8 Massachusetts 1, #1 Boston University 4	L	BU
2006	#8 Massachusetts 1, #1 Boston University 4	L	BU
2007	#4 Massachusetts 3, #5 Maine 2	W	UM
2007	#4 Massachusetts 5, #5 Maine 2	W	UM
2008	#8 Massachusetts 1, #1 New Hampshire 4	L	UNH
2008	#8 Massachusetts 2, #1 New Hampshire 7	L	UNH
2009	#7 Massachusetts 2, #2 Northeastern 1	W	NU
2009	#7 Massachusetts 1, #2 Northeastern 4	L	NU
2009	#7 Massachusetts 2, #2 Northeastern 3 (OT)	L	NU
2010	#7 Massachusetts 5, #2 Boston College 6	L	BC
2010	#7 Massachusetts 2, #2 Boston College 5	L	BC
2011	#8 Massachusetts 1, #1 Boston College 4	L	BC
2011	#8 Massachusetts 2, #1 Boston College 4	L	BC
2012	#8 Massachusetts 1, #1 Boston College 2	L	BC
2012	#8 Massachusetts 2, #1 Boston College 3	L	BC
2018	#8 Massachusetts 2, #2 Northeastern 3	L	NU
2018	#8 Massachusetts 2, #2 Northeastern 7	L	NU
2019	#1 Massachusetts 5, #8 New Hampshire 4 (OT)	W	UMA
2019	#1 Massachusetts 6, #8 New Hampshire 0	W	UMA
2021	#3 Massachusetts 4, #6 Northeastern 1	W	UMA

Semifinals (1-3)

<u>Year</u>	Game	Result	Site
2003	#6 Massachusetts 4, #1 New Hampshire 5	L	FC
2004	#3 Massachusetts 5, #4 New Hampshire 2	W	FC
2007	#4 Massachusetts 2, #1 New Hampshire 3 (2OT)	L	TD
2019	#1 Massachusetts 0. #7 Boston College 3	L	TD

Championship Game (0-1)

Year	Game	Result	Site
2004	#3 Massachusetts 1, #2 Maine 2 (3OT)	L	FC

UMASS LOWELL (48-50-3)

Opening Round (1-2-0) 2 Appearances

Year	Game	Result	Site
2018	#7 UMass Lowell 1, #10 Merrimack 2 (OT)	L	UML
2018	#7 UMass Lowell 2, #10 Merrimack 3 (OT)	L	UML
2021	#7 UMass Lowell 5. #10 Vermont 2	W	UML

Year		erfinals (34-30-2) 31 Appearances	Recul+	Site
1985				
1986		. ,		
1986				
1988		. ,	L	
1990	1988	#4 Lowell 3, #5 Boston College 3 (Gm1)		UML
1990		, , ,		
1991				
1992		, , ,		
1993 #4 UMass Lowell 7, #5 Providence 4 (Gm1) W UML 1993 #2 UMass Lowell 7, #7 Merrimack 1 (Gm1) W UML 1994 #2 UMass Lowell 7, #7 Merrimack 0 (Gm2) W UML 1994 #2 UMass Lowell 3, #7 Merrimack 0 (Gm2) W UML 1995 #2 UMass Lowell 7, #7 Northeastern 3 (Gm1) W UML 1996 #2 UMass Lowell 6, #3 Providence 2 (Gm1) W UML 1996 #2 UMass Lowell 6, #3 Providence 2 (Gm1) W UML 1996 #2 UMass Lowell 6, #3 Providence 5 (Gm2) W PC 1997 #6 UMass Lowell 8, #4 Northeastern 3 (Gm2) W PC 1998 #5 UMass Lowell 2, #4 Northeastern 1 (Gm3) W NU 1998 #5 UMass Lowell 3, #3 Boston College 5 (Gm1) L BC 2001 #5 UMass Lowell 4, #3 Boston College 5 (Gm1) L BC 2001 #5 UMass Lowell 4, #3 Boston College 5 (Gm2) L BC 2001 #5 UMass Lowell 2, #4 New Hampshire 4 L UNH 2001 #5 UMass Lowell 2, #4 New Hampshire 1				
1993 #4 UMass Lowell 3, #5 Providence 3 (OT) (Gm2) T UML 1994 #2 UMass Lowell 3, #7 Merrimack 1 (Gm1) W UML 1994 #2 UMass Lowell 3, #7 Merrimack 0 (Gm2) W UML 1995 #5 UMass Lowell 7, #7 Northeastern 3 (Gm2) W NU 1996 #2 UMass Lowell 4, #7 Northeastern 3 (Gm2) W UML 1997 #6 UMass Lowell 6, #3 Providence 2 (Gm1) W PC 1997 #6 UMass Lowell 8, #4 Northeastern 2 (Gm1) W PC 1998 #5 UMass Lowell 8, #4 Northeastern 2 (Gm1) W PC 1998 #5 UMass Lowell 8, #4 Northeastern 3 (Gm2) L NU 1998 #5 UMass Lowell 8, #4 Northeastern 3 (Gm2) L NU 1998 #5 UMass Lowell 1, #4 Northeastern 1 (Gm3) W NU 1999 #6 UMass Lowell 1, #3 Boston College 5 (Gm1) L BC 2001 #5 UMass Lowell 2, #4 New Hampshire 4 L UNH 2001 #5 UMass Lowell 2, #4 New Hampshire 8 L UNH 2002 #4 UMass Lowell 3, #5 Northeastern 2				
1994 #2 UMass Lowell 7, #7 Merrimack 1 (Gm1) W UML 1995 #5 UMass Lowell 5, #4 Northeastern 2 W NU 1996 #2 UMass Lowell 7, #7 Northeastern 3 (Gm1) W UML 1996 #2 UMass Lowell 4, #7 Northeastern 3 (Gm1) W UML 1996 #2 UMass Lowell 6, #3 Providence 2 (Gm1) W UML 1996 #2 UMass Lowell 6, #3 Providence 2 (Gm1) W PC 1997 #6 UMass Lowell 8, #4 Northeastern 2 (Gm1) W NU 1997 #6 UMass Lowell 2, #4 Northeastern 3 (Gm2) L NU 1998 #5 UMass Lowell 2, #4 Northeastern 4 (Gm3) W NU 1998 #5 UMass Lowell 3, #3 Boston College 5 (Gm1) L BC 2001 #5 UMass Lowell 4, #3 Boston College 5 (Gm2) L BC 2001 #5 UMass Lowell 2, #4 New Hampshire 4 L UNH 2001 #5 UMass Lowell 2, #4 New Hampshire 1 W UNH 2002 #4 UMass Lowell 3, #5 Northeastern 2 W UML 2002 #4 UMass Lowell 3, #5 Northeastern 1 W <td></td> <td></td> <td></td> <td></td>				
1996 #5 UMass Lowell 5, #4 Northeastern 2 (Gm1) W UML 1996 #2 UMass Lowell 4, #7 Northeastern 3 (Gm2) W UML 1997 #6 UMass Lowell 6, #3 Providence 2 (Gm1) W PC 1997 #6 UMass Lowell 6, #3 Providence 5 (Gm2) W PC 1998 #5 UMass Lowell 8, #4 Northeaster 2 (Gm1) W NU 1998 #5 UMass Lowell 2, #4 Northeastern 3 (Gm2) L NU 1998 #5 UMass Lowell 3, #4 Northeastern 1 (Gm3) W NU 1999 #6 UMass Lowell 4, #3 Boston College 5 (Gm2) L BC 2001 #5 UMass Lowell 2, #4 New Hampshire 4 L UNH 2001 #5 UMass Lowell 2, #4 New Hampshire 1 W UNH 2001 #5 UMass Lowell 2, #4 New Hampshire 1 W UNH 2002 #4 UMass Lowell 3, #5 Northeastern 2 W UML 2002 #4 UMass Lowell 3, #5 Northeastern 1 W UML 2002 #4 UMass Lowell 4, #1 New Hampshire 8 L UNH 2002 #4 UMass Lowell 3, #3 Massachusetts 6 L UM 2004 #6 UMass Lowell 4, #1 New Hampshire 8 L UM 2004 #6 UMass Lowell 4, #4 New Hampshire 9 L ME <		, , , , ,		
1996 #2 UMass Lowell 7, #7 Northeastern 3 (Gm2) W UML 1997 #6 UMass Lowell 6, #3 Providence 2 (Gm1) W PC 1997 #6 UMass Lowell 6, #3 Providence 5 (Gm2) W PC 1998 #5 UMass Lowell 8, #4 Northeastern 2 (Gm1) W NU 1998 #5 UMass Lowell 2, #4 Northeastern 3 (Gm2) L NU 1998 #5 UMass Lowell 2, #4 Northeastern 1 (Gm3) W NU 1999 #6 UMass Lowell 4, #3 Boston College 5 (Gm1) L BC 1999 #6 UMass Lowell 2, #4 New Hampshire 4 L UNH 2001 #5 UMass Lowell 2, #4 New Hampshire 1 W UNH 2001 #5 UMass Lowell 2, #4 New Hampshire 1 W UNH 2001 #5 UMass Lowell 2, #4 New Hampshire 1 W UNH 2002 #4 UMass Lowell 3, #5 Northeastern 2 W UML 2002 #4 UMass Lowell 3, #5 Northeastern 1 W UML 2002 #4 UMass Lowell 4, #1 New Hampshire 8 L UNH 2003 #8 UMass Lowell 4, #1 New Hampshire 8 L UNH 2004 #6 UMass Lowell 3, #3 Massachusetts 6 L UM 2005 #5 UMass Lowell 3, #2 Maine 4 W UM <t< td=""><td>1994</td><td>#2 UMass Lowell 3, #7 Merrimack 0 (Gm2)</td><td>W</td><td>UML</td></t<>	1994	#2 UMass Lowell 3, #7 Merrimack 0 (Gm2)	W	UML
1996 #2 UMass Lowell 4, #7 Northeastern 3 (Gm2) W UML 1997 #6 UMass Lowell 6, #3 Providence 2 (Gm1) W PC 1998 #5 UMass Lowell 8, #4 Northeastern 2 (Gm1) W NU 1998 #5 UMass Lowell 8, #4 Northeastern 3 (Gm2) L NU 1998 #5 UMass Lowell 5, #4 Northeastern 1 (Gm3) W NU 1998 #5 UMass Lowell 0, #3 Boston College 5 (Gm1) L BC 1999 #6 UMass Lowell 4, #3 Boston College 5 (Gm2) L BC 2001 #5 UMass Lowell 2, #4 New Hampshire 4 L UNH 2001 #5 UMass Lowell 2, #4 New Hampshire 1 W UNH 2001 #5 UMass Lowell 2, #4 New Hampshire 1 W UNH 2001 #5 UMass Lowell 2, #4 New Hampshire 1 W UNH 2002 #4 UMass Lowell 3, #5 Northeastern 2 W UML 2002 #4 UMass Lowell 3, #5 Northeastern 4 L UML 2002 #4 UMass Lowell 3, #3 Massachusetts 6 L UM 2003 #8 UMass Lowell 4, #1 New Hampshire 8 L UM 2004 #6 UMass Lowell 3, #3 Massachusetts 6 L UM 2005 #5 UMass Lowell 2, #4 Maine 7 L ME	1995		W	NU
1997 #6 UMass Lowell 6, #3 Providence 2 (Gm1) W PC 1998 #5 UMass Lowell 8, #4 Northeastern 2 (Gm1) W PC 1998 #5 UMass Lowell 8, #4 Northeastern 2 (Gm1) W NU 1998 #5 UMass Lowell 2, #4 Northeastern 1 (Gm3) W NU 1998 #5 UMass Lowell 3, #3 Boston College 5 (Gm2) L BC 1999 #6 UMass Lowell 4, #3 Boston College 5 (Gm2) L BC 2001 #5 UMass Lowell 2, #4 New Hampshire 4 L UNH 2001 #5 UMass Lowell 2, #4 New Hampshire 1 W UNH 2001 #5 UMass Lowell 2, #4 New Hampshire 1 W UNH 2002 #4 UMass Lowell 3, #5 Northeastern 2 W UML 2002 #4 UMass Lowell 3, #5 Northeastern 4 L UML 2002 #4 UMass Lowell 3, #5 Northeastern 1 W UML 2002 #4 UMass Lowell 3, #3 Massachusetts 6 L UNH 2003 #8 UMass Lowell 3, #3 Massachusetts 6 L UM 2004 #6 UMass Lowell 3, #2 Maine 4 L ME				
1997 #6 UMass Lowell 6, #3 Providence 5 (Gm2) W PC 1998 #5 UMass Lowell 8, #4 Northeastern 2 (Gm1) W NU 1998 #5 UMass Lowell 5, #4 Northeastern 1 (Gm3) W NU 1998 #5 UMass Lowell 0, #3 Boston College 5 (Gm1) L BC 1999 #6 UMass Lowell 4, #3 Boston College 5 (Gm2) L BC 1999 #6 UMass Lowell 2, #4 New Hampshire 4 L UNH 2001 #5 UMass Lowell 2, #4 New Hampshire 4 L UNH 2001 #5 UMass Lowell 2, #4 New Hampshire 1 W UNH 2002 #4 UMass Lowell 5, #5 Northeastern 2 W UML 2002 #4 UMass Lowell 3, #5 Northeastern 4 L UML 2002 #4 UMass Lowell 3, #5 Northeastern 1 W UMH 2002 #4 UMass Lowell 3, #3 Massachusetts 6 L UMH 2003 #8 UMass Lowell 4, #1 New Hampshire 8 L UNH 2004 #6 UMass Lowell 3, #3 Massachusetts 6 L UM 2005 #5 UMass Lowell 4, #4 Northeastern 1 L ME <td></td> <td></td> <td></td> <td></td>				
1998 #5 UMass Lowell 8, #4 Northeastern 2 (Gm1) W NU 1998 #5 UMass Lowell 2, #4 Northeastern 1 (Gm2) L NU 1999 #5 UMass Lowell 0, #3 Boston College 5 (Gm1) L BC 2001 #5 UMass Lowell 4, #3 Boston College 5 (Gm2) L BC 2001 #5 UMass Lowell 2, #4 New Hampshire 4 L UNH 2001 #5 UMass Lowell 2, #4 New Hampshire 4 L UNH 2001 #5 UMass Lowell 2, #4 New Hampshire 1 W UNH 2001 #5 UMass Lowell 2, #4 New Hampshire 1 W UNH 2002 #4 UMass Lowell 2, #5 Northeastern 2 W UML 2002 #4 UMass Lowell 3, #5 Northeastern 1 W UML 2002 #4 UMass Lowell 3, #5 Northeastern 1 W UML 2002 #4 UMass Lowell 3, #5 Northeastern 1 W UML 2003 #8 UMass Lowell 3, #1 New Hampshire 8 L UNH 2004 #6 UMass Lowell 3, #3 Massachusetts 6 L UM 2005 #5 UMass Lowell 3, #2 Maine 4 L ME <td></td> <td>, , ,</td> <td></td> <td></td>		, , ,		
1998 #5 UMass Lowell 2, #4 Northeastern 3 (Gm2) L NU 1998 #5 UMass Lowell 5, #4 Northeastern 1 (Gm3) W NU 1999 #6 UMass Lowell 4, #3 Boston College 5 (Gm1) L BC 1999 #6 UMass Lowell 4, #3 Boston College 5 (Gm2) L BC 2001 #5 UMass Lowell 2, #4 New Hampshire 4 L UNH 2001 #5 UMass Lowell 2, #4 New Hampshire 1 W UNH 2002 #4 UMass Lowell 5, #5 Northeastern 2 W UML 2002 #4 UMass Lowell 3, #5 Northeastern 4 L UML 2002 #4 UMass Lowell 3, #5 Northeastern 1 W UML 2003 #8 UMass Lowell 4, #1 New Hampshire 8 L UNH 2004 #6 UMass Lowell 3, #3 Massachusetts 6 L UM 2004 #6 UMass Lowell 1, #3 Massachusetts 3 L UM 2005 #5 UMass Lowell 2, #4 Maine 5 L ME 2006 #7 UMass Lowell 3, #2 Boston University 5 L BU 2008 #7 UMass Lowell 3, #2 Boston University 1 W BU				
1998 #5 UMass Lowell 5, #4 Northeastern 1 (Gm3) W NU 1999 #6 UMass Lowell 0, #3 Boston College 5 (Gm1) L BC 1999 #6 UMass Lowell 2, #4 New Hampshire 4 L UNH 2001 #5 UMass Lowell 2, #4 New Hampshire 1 W UNH 2001 #5 UMass Lowell 2, #4 New Hampshire 1 W UNH 2002 #4 UMass Lowell 5, #5 Northeastern 2 W UML 2002 #4 UMass Lowell 2, #5 Northeastern 4 L UML 2002 #4 UMass Lowell 3, #5 Northeastern 4 L UML 2002 #4 UMass Lowell 3, #5 Northeastern 1 W UML 2002 #4 UMass Lowell 3, #5 Northeastern 1 W UML 2002 #4 UMass Lowell 3, #5 Northeastern 1 W UML 2003 #8 UMass Lowell 3, #3 Massachusetts 6 L UMH 2004 #6 UMass Lowell 3, #3 Massachusetts 6 L UM 2005 #5 UMass Lowell 3, #2 Maine 4 L ME 2006 #7 UMass Lowell 3, #2 Boston University 5 L BU <tr< td=""><td></td><td>, , ,</td><td></td><td></td></tr<>		, , ,		
1999 #6 UMass Lowell 4, #3 Boston College 5 (Gm1) L BC 1999 #6 UMass Lowell 2, #4 New Hampshire 4 L UNH 2001 #5 UMass Lowell 2, #4 New Hampshire 1 W UNH 2001 #5 UMass Lowell 2, #4 New Hampshire 1 W UNH 2001 #5 UMass Lowell 2, #5 Northeastern 2 W UML 2002 #4 UMass Lowell 3, #5 Northeastern 4 L UML 2002 #4 UMass Lowell 3, #5 Northeastern 1 W UML 2002 #4 UMass Lowell 3, #5 Northeastern 1 W UML 2003 #8 UMass Lowell 4, #1 New Hampshire 8 L UNH 2003 #8 UMass Lowell 3, #3 Massachusetts 6 L UM 2004 #6 UMass Lowell 3, #3 Massachusetts 3 L UM 2004 #6 UMass Lowell 2, #4 Maine 7 L ME 2005 #5 UMass Lowell 3, #2 Maine 4 L ME 2006 #7 UMass Lowell 3, #2 Boston University 5 L BU 2008 #7 UMass Lowell 4, #4 Vermont 3 (OT) W UVM <td< td=""><td></td><td></td><td></td><td></td></td<>				
1999 #6 UMass Lowell 2, #4 New Hampshire 4 L UNH 2001 #5 UMass Lowell 2, #4 New Hampshire 4 L UNH 2001 #5 UMass Lowell 2, #4 New Hampshire 1 W UNH 2002 #4 UMass Lowell 5, #5 Northeastern 2 W UML 2002 #4 UMass Lowell 3, #5 Northeastern 4 L UML 2002 #4 UMass Lowell 3, #5 Northeastern 4 L UML 2002 #4 UMass Lowell 3, #5 Northeastern 1 W UML 2003 #8 UMass Lowell 4, #1 New Hampshire 8 L UNH 2003 #8 UMass Lowell 3, #3 Massachusetts 6 L UM 2004 #6 UMass Lowell 3, #3 Massachusetts 3 L UM 2005 #5 UMass Lowell 3, #2 Maine 7 L ME 2006 #7 UMass Lowell 3, #2 Maine 4 L ME 2006 #7 UMass Lowell 3, #2 Boston University 5 L BU 2008 #7 UMass Lowell 4, #2 Boston University 4 L BU 2008 #7 UMass Lowell 4, #4 Vermont 2 W UVM 2009 <td></td> <td></td> <td></td> <td></td>				
2001 #5 UMass Lowell 2, #4 New Hampshire 1 W UNH 2001 #5 UMass Lowell 2, #4 New Hampshire 1 W UNH 2002 #4 UMass Lowell 5, #5 Northeastern 2 W UML 2002 #4 UMass Lowell 3, #5 Northeastern 4 L UML 2002 #4 UMass Lowell 3, #5 Northeastern 1 W UML 2003 #8 UMass Lowell 3, #5 Northeastern 1 W UNH 2003 #8 UMass Lowell 4, #1 New Hampshire 8 L UNH 2004 #6 UMass Lowell 3, #3 Massachusetts 6 L UM 2004 #6 UMass Lowell 3, #3 Massachusetts 3 L UM 2005 #5 UMass Lowell 2, #4 Maine 7 L ME 2006 #5 UMass Lowell 3, #2 Maine 4 L ME 2006 #7 UMass Lowell 3, #2 Boston University 5 L BU 2008 #7 UMass Lowell 4, #2 Boston University 4 L BU 2008 #7 UMass Lowell 2, #2 Boston University 4 L BU 2009 #5 UMass Lowell 4, #4 Vermont 3 (OT) W UVM <td< td=""><td></td><td>#6 UMass Lowell 4, #3 Boston College 5 (Gm2)</td><td>L</td><td></td></td<>		#6 UMass Lowell 4, #3 Boston College 5 (Gm2)	L	
2001 #5 UMass Lowell 2, #4 New Hampshire 1 W UNH 2002 #4 UMass Lowell 5, #5 Northeastern 2 W UML 2002 #4 UMass Lowell 3, #5 Northeastern 4 L UML 2003 #8 UMass Lowell 3, #5 Northeastern 1 W UMH 2003 #8 UMass Lowell 4, #1 New Hampshire 8 L UNH 2004 #6 UMass Lowell 3, #3 Massachusetts 6 L UM 2004 #6 UMass Lowell 1, #3 Massachusetts 3 L UM 2005 #5 UMass Lowell 1, #4 Maine 7 L ME 2006 #7 UMass Lowell 3, #2 Maine 4 L ME 2006 #7 UMass Lowell 3, #2 Maine 4 L ME 2006 #7 UMass Lowell 3, #2 Boston University 5 L BU 2008 #7 UMass Lowell 3, #2 Boston University 4 L BU 2009 #5 UMass Lowell 4, #2 Boston University 4 L BU 2009 #5 UMass Lowell 4, #4 Vermont 3 (OT) W UVM 2010 #5 UMass Lowell 2, #2 Maine 1 W UW 2010	2001	#5 UMass Lowell 2, #4 New Hampshire 4	L	UNH
2002 #4 UMass Lowell 5, #5 Northeastern 2 W UML 2002 #4 UMass Lowell 2, #5 Northeastern 4 L UML 2002 #4 UMass Lowell 3, #5 Northeastern 1 W UML 2003 #8 UMass Lowell 3, #1 New Hampshire 8 L UNH 2004 #6 UMass Lowell 3, #3 Massachusetts 6 L UM 2004 #6 UMass Lowell 1, #3 Massachusetts 3 L UM 2005 #5 UMass Lowell 2, #4 Maine 7 L ME 2005 #5 UMass Lowell 3, #2 Maine 5 L ME 2006 #7 UMass Lowell 3, #2 Boston University 5 L ME 2006 #7 UMass Lowell 3, #2 Boston University 1 W BU 2008 #7 UMass Lowell 4, #2 Boston University 4 L BU 2009 #5 UMass Lowell 4, #4 Vermont 3 (OT) W UVM 2009 #5 UMass Lowell 4, #4 Vermont 2 W UVM 2010 #5 UMass Lowell 2, #4 Maine 1 W ME 2010 #5 UMass Lowell 3, #7 Providence 5 L UML 2012				
2002 #4 UMass Lowell 2, #5 Northeastern 1 W UML 2002 #4 UMass Lowell 3, #5 Northeastern 1 W UML 2003 #8 UMass Lowell 4, #1 New Hampshire 8 L UNH 2004 #6 UMass Lowell 3, #3 Massachusetts 6 L UM 2004 #6 UMass Lowell 1, #3 Massachusetts 3 L UM 2005 #5 UMass Lowell 3, #2 Maine 7 L ME 2005 #5 UMass Lowell 3, #2 Maine 7 L ME 2006 #7 UMass Lowell 3, #2 Maine 4 L ME 2006 #7 UMass Lowell 3, #2 Boston University 5 L BU 2008 #7 UMass Lowell 4, #2 Boston University 1 W BU 2008 #7 UMass Lowell 2, #2 Boston University 4 L BU 2008 #7 UMass Lowell 4, #4 Vermont 3 (OT) W UVM 2008 #7 UMass Lowell 2, #2 Boston University 4 L BU 2009 #5 UMass Lowell 2, #4 Waine 3 (OT) W UVM 2010 #5 UMass Lowell 3, #7 Providence 1 W UML 2010				
2002 #4 UMass Lowell 3, #5 Northeastern 1 W UML 2003 #8 UMass Lowell 4, #1 New Hampshire 8 L UNH 2004 #6 UMass Lowell 3, #3 Massachusetts 6 L UM 2004 #6 UMass Lowell 1, #3 Massachusetts 3 L UM 2005 #5 UMass Lowell 2, #4 Maine 7 L ME 2005 #5 UMass Lowell 3, #2 Maine 7 L ME 2005 #5 UMass Lowell 3, #2 Maine 7 L ME 2006 #7 UMass Lowell 3, #2 Maine 4 L ME 2006 #7 UMass Lowell 3, #2 Boston University 5 L BU 2008 #7 UMass Lowell 3, #2 Boston University 1 W BU 2008 #7 UMass Lowell 4, #2 Boston University 4 L BU 2008 #7 UMass Lowell 4, #4 Vermont 3 (OT) W UVM 2009 #5 UMass Lowell 4, #4 Vermont 2 W UVM 2009 #5 UMass Lowell 4, #4 Vermont 2 W UVM 2010 #5 UMass Lowell 3, #7 Providence 5 L ME 2010 #5 UMass		· ·		
2003 #8 UMass Lowell 4, #1 New Hampshire 8 L UNH 2003 #8 UMass Lowell 4, #1 New Hampshire 8 L UNH 2004 #6 UMass Lowell 3, #3 Massachusetts 6 L UM 2004 #6 UMass Lowell 1, #3 Massachusetts 3 L UM 2005 #5 UMass Lowell 2, #4 Maine 7 L ME 2005 #5 UMass Lowell 3, #2 Maine 4 L ME 2006 #7 UMass Lowell 3, #2 Maine 4 L ME 2006 #7 UMass Lowell 3, #2 Boston University 5 L BU 2008 #7 UMass Lowell 4, #2 Boston University 1 W BU 2008 #7 UMass Lowell 2, #2 Boston University 4 L BU 2009 #5 UMass Lowell 2, #2 Boston University 4 L BU 2009 #5 UMass Lowell 2, #4 Vermont 3 (OT) W UVM 2009 #5 UMass Lowell 4, #4 Vermont 2 W UVM 2010 #5 UMass Lowell 3, #7 Providence L ME 2010 #5 UMass Lowell 3, #7 Providence 5 L UML 2012				
2003 #8 UMass Lowell 4, #1 New Hampshire 8 L UNH 2004 #6 UMass Lowell 3, #3 Massachusetts 6 L UM 2004 #6 UMass Lowell 1, #3 Massachusetts 3 L UM 2005 #5 UMass Lowell 2, #4 Maine 7 L ME 2005 #5 UMass Lowell 3, #2 Maine 5 L ME 2006 #7 UMass Lowell 3, #2 Maine 4 L ME 2006 #7 UMass Lowell 3, #2 Boston University 5 L BU 2008 #7 UMass Lowell 4, #2 Boston University 1 W BU 2008 #7 UMass Lowell 2, #2 Boston University 4 L BU 2008 #7 UMass Lowell 4, #4 Vermont 3 (OT) W UVM 2008 #7 UMass Lowell 2, #2 Boston University 4 L BU 2008 #7 UMass Lowell 3, #2 Vermont 3 (OT) W UVM 2009 #5 UMass Lowell 4, #4 Vermont 2 W UVM 2010 #5 UMass Lowell 2, #4 Maine 1 W ME 2010 #5 UMass Lowell 3, #7 Providence 5 L UML 2012 <t< td=""><td></td><td>· ·</td><td></td><td></td></t<>		· ·		
2004 #6 UMass Lowell 3, #3 Massachusetts 6 L UM 2004 #6 UMass Lowell 1, #3 Massachusetts 3 L UM 2005 #5 UMass Lowell 2, #4 Maine 7 L ME 2005 #5 UMass Lowell 3, #2 Maine 5 L ME 2006 #7 UMass Lowell 3, #2 Maine 4 L ME 2008 #7 UMass Lowell 3, #2 Boston University 5 L BU 2008 #7 UMass Lowell 4, #2 Boston University 1 W BU 2008 #7 UMass Lowell 2, #2 Boston University 4 L BU 2009 #5 UMass Lowell 2, #2 Boston University 4 L BU 2009 #5 UMass Lowell 4, #4 Vermont 3 (OT) W UVM 2009 #5 UMass Lowell 4, #4 Vermont 2 W UVM 2010 #5 UMass Lowell 2, #4 Maine 1 W ME 2010 #5 UMass Lowell 2, #4 Maine 1 W ME 2010 #5 UMass Lowell 3, #7 Providence 5 L UML 2012 #2 UMass Lowell 3, #7 Providence 1 L UML 2012 #2 UMass		•		
2004 #6 UMass Lowell 1, #3 Massachusetts 3 L UM 2005 #5 UMass Lowell 2, #4 Maine 7 L ME 2006 #7 UMass Lowell 3, #2 Maine 4 (OT) L ME 2006 #7 UMass Lowell 3, #2 Maine 4 (OT) L ME 2008 #7 UMass Lowell 3, #2 Boston University 5 L BU 2008 #7 UMass Lowell 3, #2 Boston University 1 W BU 2008 #7 UMass Lowell 4, #2 Boston University 4 L BU 2008 #7 UMass Lowell 2, #2 Boston University 4 L BU 2009 #5 UMass Lowell 2, #2 Boston University 4 L BU 2009 #5 UMass Lowell 4, #4 Vermont 3 (OT) W UVM 2009 #5 UMass Lowell 4, #4 Vermont 2 W UVM 2010 #5 UMass Lowell 2, #4 Maine 1 W ME 2010 #5 UMass Lowell 3, #7 Providence 5 L ME 2010 #5 UMass Lowell 3, #7 Providence 5 L UML 2012 #2 UMass Lowell 4, #8 Maine 1 W UML 2012				
2005 #5 UMass Lowell 1, #4 Maine 5 L ME 2006 #7 UMass Lowell 3, #2 Maine 4 (OT) L ME 2006 #7 UMass Lowell 3, #2 Maine 4 L ME 2008 #7 UMass Lowell 3, #2 Boston University 5 L BU 2008 #7 UMass Lowell 4, #2 Boston University 1 W BU 2009 #5 UMass Lowell 2, #2 Boston University 4 L BU 2009 #5 UMass Lowell 4, #4 Vermont 3 (OT) W UVM 2009 #5 UMass Lowell 4, #4 Vermont 2 W UVM 2010 #5 UMass Lowell 2, #4 Maine 1 W ME 2010 #5 UMass Lowell 2, #4 Maine 2 L ME 2010 #5 UMass Lowell 3, #7 Providence 5 L UML 2012 #2 UMass Lowell 3, #7 Providence 2 (OT) W UML 2012 #2 UMass Lowell 3, #7 Providence 1 L UML 2012 #2 UMass Lowell 4, #8 Maine 1 W UML 2013 #1 UMass Lowell 3, #7 Vermont 2 W UML 2014 #2 UMass Lowell 2	2004	#6 UMass Lowell 1, #3 Massachusetts 3	L	UM
2006 #7 UMass Lowell 3, #2 Maine 4 (OT) L ME 2006 #7 UMass Lowell 3, #2 Maine 4 L ME 2008 #7 UMass Lowell 3, #2 Boston University 5 L BU 2008 #7 UMass Lowell 4, #2 Boston University 1 W BU 2008 #7 UMass Lowell 2, #2 Boston University 4 L BU 2009 #5 UMass Lowell 4, #4 Vermont 3 (OT) W UVM 2009 #5 UMass Lowell 4, #4 Vermont 2 W UVM 2010 #5 UMass Lowell 2, #4 Maine 1 W ME 2010 #5 UMass Lowell 0, #4 Maine 2 L ME 2010 #5 UMass Lowell 3, #7 Providence 5 L UML 2012 #2 UMass Lowell 3, #7 Providence 2 (OT) W UML 2012 #2 UMass Lowell 4, #8 Maine 1 W UML 2013 #1 UMass Lowell 2, #8 Maine 1 (OT) W UML 2014 #2 UMass Lowell 3, #7 Vermont 2 W UML 2014 #2 UMass Lowell 2, #7 Vermont 3 (OT) L UML 2014 #2 UMass	2005	· ·		ME
2006 #7 UMass Lowell 3, #2 Maine 4 L ME 2008 #7 UMass Lowell 3, #2 Boston University 5 L BU 2008 #7 UMass Lowell 4, #2 Boston University 1 W BU 2008 #7 UMass Lowell 2, #2 Boston University 4 L BU 2009 #5 UMass Lowell 2, #2 Boston University 4 L BU 2009 #5 UMass Lowell 4, #4 Vermont 3 (OT) W UVM 2010 #5 UMass Lowell 2, #4 Maine 1 W ME 2010 #5 UMass Lowell 0, #4 Maine 2 L ME 2010 #5 UMass Lowell 3, #7 Providence 2 L ME 2010 #5 UMass Lowell 3, #7 Providence 5 L UML 2012 #2 UMass Lowell 3, #7 Providence 2 (OT) W UML 2012 #2 UMass Lowell 4, #8 Maine 1 W UML 2013 #1 UMass Lowell 2, #8 Maine 1 (OT) W UML 2014 #2 UMass Lowell 3, #7 Vermont 2 W UML 2014 #2 UMass Lowell 2, #7 Vermont 1 W UML 2014 #2 UMass Lowell 5, #5 Notre Dame 4 L UML 2015		· ·		
2008 #7 UMass Lowell 3, #2 Boston University 5 L BU 2008 #7 UMass Lowell 4, #2 Boston University 1 W BU 2008 #7 UMass Lowell 2, #2 Boston University 4 L BU 2009 #5 UMass Lowell 4, #4 Vermont 3 (OT) W UVM 2009 #5 UMass Lowell 4, #4 Vermont 2 W UVM 2010 #5 UMass Lowell 2, #4 Maine 1 W ME 2010 #5 UMass Lowell 0, #4 Maine 2 L ME 2010 #5 UMass Lowell 3, #7 Providence 2 L ME 2012 #2 UMass Lowell 3, #7 Providence 5 L UML 2012 #2 UMass Lowell 3, #7 Providence 2 (OT) W UML 2012 #2 UMass Lowell 3, #7 Providence 1 L UML 2012 #2 UMass Lowell 3, #7 Providence 2 (OT) W UML 2013 #1 UMass Lowell 3, #7 Providence 1 L UML 2014 #2 UMass Lowell 3, #7 Providence 2 (OT) W UML 2013 #1 UMass Lowell 3, #7 Providence 2 (OT) W UML 2014				
2008 #7 UMass Lowell 4, #2 Boston University 1 W BU 2008 #7 UMass Lowell 2, #2 Boston University 4 L BU 2009 #5 UMass Lowell 4, #4 Vermont 3 (OT) W UVM 2009 #5 UMass Lowell 4, #4 Vermont 2 W UVM 2010 #5 UMass Lowell 2, #4 Maine 1 W ME 2010 #5 UMass Lowell 0, #4 Maine 2 L ME 2010 #5 UMass Lowell 3, #7 Providence 2 L ME 2012 #2 UMass Lowell 3, #7 Providence 5 L UML 2012 #2 UMass Lowell 3, #7 Providence 2 (OT) W UML 2012 #2 UMass Lowell 0, #7 Providence 1 L UML 2012 #2 UMass Lowell 4, #8 Maine 1 W UML 2013 #1 UMass Lowell 2, #8 Maine 1 (OT) W UML 2014 #2 UMass Lowell 3, #7 Vermont 2 W UML 2014 #2 UMass Lowell 2, #7 Vermont 3 (OT) L UML 2014 #2 UMass Lowell 5, #5 Notre Dame 0 W UML 2015 #4 UMass Lowell 6, #5 Notre Dame 4 L UML 2016 <t< td=""><td></td><td>· ·</td><td></td><td></td></t<>		· ·		
2008 #7 UMass Lowell 2, #2 Boston University 4 L BU 2009 #5 UMass Lowell 4, #4 Vermont 3 (OT) W UVM 2009 #5 UMass Lowell 4, #4 Vermont 2 W UVM 2010 #5 UMass Lowell 2, #4 Maine 1 W ME 2010 #5 UMass Lowell 0, #4 Maine 2 L ME 2010 #5 UMass Lowell 0, #4 Maine 3 (OT) L ME 2012 #2 UMass Lowell 3, #7 Providence 5 L UML 2012 #2 UMass Lowell 3, #7 Providence 2 (OT) W UML 2012 #2 UMass Lowell 0, #7 Providence 1 L UML 2012 #2 UMass Lowell 2, #8 Maine 1 W UML 2013 #1 UMass Lowell 2, #8 Maine 1 W UML 2014 #2 UMass Lowell 3, #7 Vermont 2 W UML 2014 #2 UMass Lowell 2, #7 Vermont 3 (OT) L UML 2014 #2 UMass Lowell 5, #5 Notre Dame 0 W UML 2015 #4 UMass Lowell 6, #5 Notre Dame 4 L UML 2015 #4 UMass Lowell 3, #5 Boston University 2 W UML 2016 #4				
2009 #5 UMass Lowell 4, #4 Vermont 3 (OT) W UVM 2009 #5 UMass Lowell 4, #4 Vermont 2 W UVM 2010 #5 UMass Lowell 2, #4 Maine 1 W ME 2010 #5 UMass Lowell 0, #4 Maine 2 L ME 2010 #5 UMass Lowell 2, #4 Maine 3 (OT) L ME 2012 #2 UMass Lowell 3, #7 Providence 5 L UML 2012 #2 UMass Lowell 3, #7 Providence 2 (OT) W UML 2012 #2 UMass Lowell 4, #8 Maine 1 W UML 2013 #1 UMass Lowell 2, #8 Maine 1 W UML 2014 #2 UMass Lowell 3, #7 Vermont 2 W UML 2014 #2 UMass Lowell 2, #7 Vermont 3 (OT) L UML 2014 #2 UMass Lowell 5, #5 Notre Dame 0 W UML 2015 #4 UMass Lowell 5, #5 Notre Dame 4 L UML 2015 #4 UMass Lowell 6, #5 Notre Dame 4 W UML 2016 #4 UMass Lowell 3, #5 Boston University 2 W UML 2016 #4 UMass Lowell 3, #10 New Hampshire 3 L UML 2017 #1 U		,		
2009 #5 UMass Lowell 4, #4 Vermont 2 W UVM 2010 #5 UMass Lowell 2, #4 Maine 1 W ME 2010 #5 UMass Lowell 0, #4 Maine 2 L ME 2010 #5 UMass Lowell 2, #4 Maine 3 (OT) L ME 2012 #2 UMass Lowell 3, #7 Providence 5 L UML 2012 #2 UMass Lowell 3, #7 Providence 2 (OT) W UML 2012 #2 UMass Lowell 0, #7 Providence 1 L UML 2013 #1 UMass Lowell 4, #8 Maine 1 W UML 2013 #1 UMass Lowell 2, #8 Maine 1 (OT) W UML 2014 #2 UMass Lowell 3, #7 Vermont 2 W UML 2014 #2 UMass Lowell 2, #7 Vermont 3 (OT) L UML 2014 #2 UMass Lowell 5, #5 Notre Dame 0 W UML 2015 #4 UMass Lowell 5, #5 Notre Dame 4 L UML 2015 #4 UMass Lowell 6, #5 Notre Dame 4 W UML 2016 #4 UMass Lowell 3, #5 Boston University 2 W UML 2016 #4 UMass Lowell 3, #10 New Hampshire 3 L UML 2017 #		· · · · · · · · · · · · · · · · · · ·		
2010 #5 UMass Lowell 0, #4 Maine 2 L ME 2010 #5 UMass Lowell 2, #4 Maine 3 (OT) L ME 2012 #2 UMass Lowell 3, #7 Providence 5 L UML 2012 #2 UMass Lowell 3, #7 Providence 2 (OT) W UML 2012 #2 UMass Lowell 0, #7 Providence 1 L UML 2013 #1 UMass Lowell 4, #8 Maine 1 W UML 2013 #1 UMass Lowell 2, #8 Maine 1 (OT) W UML 2014 #2 UMass Lowell 3, #7 Vermont 2 W UML 2014 #2 UMass Lowell 2, #7 Vermont 3 (OT) L UML 2014 #2 UMass Lowell 2, #7 Vermont 1 W UML 2015 #4 UMass Lowell 5, #5 Notre Dame 0 W UML 2015 #4 UMass Lowell 6, #5 Notre Dame 4 L UML 2015 #4 UMass Lowell 3, #5 Boston University 2 W UML 2016 #4 UMass Lowell 3, #5 Boston University 0 W UML 2017 #1 UMass Lowell 3, #10 New Hampshire 1 W UML 2017 #1 UMass Lowell 6, #5 Boston University 3 L UML 2			W	
2010 #5 UMass Lowell 2, #4 Maine 3 (OT) L ME 2012 #2 UMass Lowell 3, #7 Providence 5 L UML 2012 #2 UMass Lowell 3, #7 Providence 2 (OT) W UML 2012 #2 UMass Lowell 0, #7 Providence 1 L UML 2013 #1 UMass Lowell 4, #8 Maine 1 W UML 2013 #1 UMass Lowell 2, #8 Maine 1 (OT) W UML 2014 #2 UMass Lowell 3, #7 Vermont 2 W UML 2014 #2 UMass Lowell 2, #7 Vermont 3 (OT) L UML 2014 #2 UMass Lowell 5, #5 Notre Dame 0 W UML 2015 #4 UMass Lowell 5, #5 Notre Dame 4 L UML 2015 #4 UMass Lowell 3, #5 Boston University 2 W UML 2016 #4 UMass Lowell 5, #5 Boston University 0 W UML 2017 #1 UMass Lowell 3, #10 New Hampshire 3 L UML 2017 #1 UMass Lowell 8, #10 New Hampshire 1 W UML 2019 #4 UMass Lowell 6, #5 Boston University 4 W UML 2019 #4 UMass Lowell 6, #5 Boston University 4 W UML	2010	#5 UMass Lowell 2, #4 Maine 1	W	ME
2012 #2 UMass Lowell 3, #7 Providence 5 L UML 2012 #2 UMass Lowell 3, #7 Providence 2 (OT) W UML 2012 #2 UMass Lowell 0, #7 Providence 1 L UML 2013 #1 UMass Lowell 4, #8 Maine 1 W UML 2013 #1 UMass Lowell 2, #8 Maine 1 (OT) W UML 2014 #2 UMass Lowell 3, #7 Vermont 2 W UML 2014 #2 UMass Lowell 2, #7 Vermont 3 (OT) L UML 2014 #2 UMass Lowell 2, #7 Vermont 1 W UML 2015 #4 UMass Lowell 5, #5 Notre Dame 0 W UML 2015 #4 UMass Lowell 6, #5 Notre Dame 4 L UML 2015 #4 UMass Lowell 3, #5 Boston University 2 W UML 2016 #4 UMass Lowell 3, #5 Boston University 0 W UML 2016 #4 UMass Lowell 5, #5 Boston University 0 W UML 2017 #1 UMass Lowell 3, #10 New Hampshire 3 L UML 2017 #1 UMass Lowell 8, #10 New Hampshire 1 W UML 2019 #4 UMass Lowell 6, #5 Boston University 4 W UML	2010	· ·		
2012 #2 UMass Lowell 3, #7 Providence 2 (OT) W UML 2012 #2 UMass Lowell 0, #7 Providence 1 L UML 2013 #1 UMass Lowell 4, #8 Maine 1 W UML 2013 #1 UMass Lowell 2, #8 Maine 1 (OT) W UML 2014 #2 UMass Lowell 3, #7 Vermont 2 W UML 2014 #2 UMass Lowell 2, #7 Vermont 3 (OT) L UML 2014 #2 UMass Lowell 2, #7 Vermont 1 W UML 2015 #4 UMass Lowell 5, #5 Notre Dame 0 W UML 2015 #4 UMass Lowell 6, #5 Notre Dame 4 L UML 2015 #4 UMass Lowell 6, #5 Notre Dame 4 W UML 2016 #4 UMass Lowell 3, #5 Boston University 2 W UML 2016 #4 UMass Lowell 5, #5 Boston University 0 W UML 2017 #1 UMass Lowell 3, #10 New Hampshire 3 L UML 2017 #1 UMass Lowell 8, #10 New Hampshire 1 W UML 2019 #4 UMass Lowell 6, #5 Boston University 3 L UML 2019 #4 UMass Lowell 6, #5 Boston University 4 W UML		, , ,		
2012 #2 UMass Lowell 0, #7 Providence 1 L UML 2013 #1 UMass Lowell 4, #8 Maine 1 W UML 2013 #1 UMass Lowell 2, #8 Maine 1 (OT) W UML 2014 #2 UMass Lowell 3, #7 Vermont 2 W UML 2014 #2 UMass Lowell 2, #7 Vermont 3 (OT) L UML 2014 #2 UMass Lowell 2, #7 Vermont 1 W UML 2015 #4 UMass Lowell 5, #5 Notre Dame 0 W UML 2015 #4 UMass Lowell 6, #5 Notre Dame 4 L UML 2015 #4 UMass Lowell 3, #5 Boston University 2 W UML 2016 #4 UMass Lowell 5, #5 Boston University 0 W UML 2017 #1 UMass Lowell 1, #10 New Hampshire 3 L UML 2017 #1 UMass Lowell 3, #10 New Hampshire 1 W UML 2017 #1 UMass Lowell 8, #10 New Hampshire 2 W UML 2019 #4 UMass Lowell 6, #5 Boston University 4 W UML 2019 #4 UMass Lowell 6, #5 Boston University 4 W UML 2019 #4 UMass Lowell 1, #5 Boston University 4 L UML </td <td></td> <td></td> <td></td> <td></td>				
2013 #1 UMass Lowell 4, #8 Maine 1 W UML 2013 #1 UMass Lowell 2, #8 Maine 1 (OT) W UML 2014 #2 UMass Lowell 3, #7 Vermont 2 W UML 2014 #2 UMass Lowell 2, #7 Vermont 3 (OT) L UML 2014 #2 UMass Lowell 2, #7 Vermont 1 W UML 2015 #4 UMass Lowell 5, #5 Notre Dame 0 W UML 2015 #4 UMass Lowell 2, #5 Notre Dame 4 L UML 2015 #4 UMass Lowell 3, #5 Boston University 2 W UML 2016 #4 UMass Lowell 5, #5 Boston University 0 W UML 2017 #1 UMass Lowell 1, #10 New Hampshire 3 L UML 2017 #1 UMass Lowell 3, #10 New Hampshire 1 W UML 2017 #1 UMass Lowell 8, #10 New Hampshire 2 W UML 2019 #4 UMass Lowell 6, #5 Boston University 4 W UML 2019 #4 UMass Lowell 6, #5 Boston University 4 W UML 2019 #4 UMass Lowell 1, #5 Boston University 4 L UML				
2013 #1 UMass Lowell 2, #8 Maine 1 (OT) W UML 2014 #2 UMass Lowell 3, #7 Vermont 2 W UML 2014 #2 UMass Lowell 2, #7 Vermont 3 (OT) L UML 2014 #2 UMass Lowell 2, #7 Vermont 1 W UML 2015 #4 UMass Lowell 5, #5 Notre Dame 0 W UML 2015 #4 UMass Lowell 2, #5 Notre Dame 4 L UML 2016 #4 UMass Lowell 3, #5 Boston University 2 W UML 2016 #4 UMass Lowell 5, #5 Boston University 0 W UML 2017 #1 UMass Lowell 1, #10 New Hampshire 3 L UML 2017 #1 UMass Lowell 3, #10 New Hampshire 1 W UML 2017 #1 UMass Lowell 8, #10 New Hampshire 2 W UML 2019 #4 UMass Lowell 0, #5 Boston University 3 L UML 2019 #4 UMass Lowell 6, #5 Boston University 4 W UML 2019 #4 UMass Lowell 1, #5 Boston University 4 L UML		,		
2014 #2 UMass Lowell 3, #7 Vermont 2 W UML 2014 #2 UMass Lowell 2, #7 Vermont 3 (OT) L UML 2014 #2 UMass Lowell 2, #7 Vermont 1 W UML 2015 #4 UMass Lowell 5, #5 Notre Dame 0 W UML 2015 #4 UMass Lowell 2, #5 Notre Dame 4 L UML 2015 #4 UMass Lowell 6, #5 Notre Dame 4 W UML 2016 #4 UMass Lowell 3, #5 Boston University 2 W UML 2017 #1 UMass Lowell 5, #5 Boston University 0 W UML 2017 #1 UMass Lowell 3, #10 New Hampshire 3 L UML 2017 #1 UMass Lowell 8, #10 New Hampshire 1 W UML 2017 #1 UMass Lowell 8, #10 New Hampshire 2 W UML 2019 #4 UMass Lowell 0, #5 Boston University 3 L UML 2019 #4 UMass Lowell 6, #5 Boston University 4 W UML 2019 #4 UMass Lowell 1, #5 Boston University 4 L UML		· ·		
2014 #2 UMass Lowell 2, #7 Vermont 3 (OT) L UML 2014 #2 UMass Lowell 2, #7 Vermont 1 W UML 2015 #4 UMass Lowell 5, #5 Notre Dame 0 W UML 2015 #4 UMass Lowell 2, #5 Notre Dame 4 L UML 2015 #4 UMass Lowell 6, #5 Notre Dame 4 W UML 2016 #4 UMass Lowell 3, #5 Boston University 2 W UML 2017 #1 UMass Lowell 5, #5 Boston University 0 W UML 2017 #1 UMass Lowell 1, #10 New Hampshire 3 L UML 2017 #1 UMass Lowell 8, #10 New Hampshire 1 W UML 2017 #1 UMass Lowell 8, #10 New Hampshire 2 W UML 2019 #4 UMass Lowell 0, #5 Boston University 3 L UML 2019 #4 UMass Lowell 6, #5 Boston University 4 W UML 2019 #4 UMass Lowell 1, #5 Boston University 4 L UML				
2015 #4 UMass Lowell 5, #5 Notre Dame 0 W UML 2015 #4 UMass Lowell 2, #5 Notre Dame 4 L UML 2015 #4 UMass Lowell 6, #5 Notre Dame 4 W UML 2016 #4 UMass Lowell 3, #5 Boston University 2 W UML 2017 #1 UMass Lowell 5, #5 Boston University 0 W UML 2017 #1 UMass Lowell 3, #10 New Hampshire 3 L UML 2017 #1 UMass Lowell 8, #10 New Hampshire 1 W UML 2017 #1 UMass Lowell 8, #10 New Hampshire 2 W UML 2019 #4 UMass Lowell 0, #5 Boston University 3 L UML 2019 #4 UMass Lowell 6, #5 Boston University 4 W UML 2019 #4 UMass Lowell 1, #5 Boston University 4 L UML	2014	#2 UMass Lowell 2, #7 Vermont 3 (OT)	L	UML
2015 #4 UMass Lowell 2, #5 Notre Dame 4 L UML 2015 #4 UMass Lowell 6, #5 Notre Dame 4 W UML 2016 #4 UMass Lowell 3, #5 Boston University 2 W UML 2016 #4 UMass Lowell 5, #5 Boston University 0 W UML 2017 #1 UMass Lowell 1, #10 New Hampshire 3 L UML 2017 #1 UMass Lowell 3, #10 New Hampshire 1 W UML 2017 #1 UMass Lowell 8, #10 New Hampshire 2 W UML 2019 #4 UMass Lowell 0, #5 Boston University 3 L UML 2019 #4 UMass Lowell 6, #5 Boston University 4 W UML 2019 #4 UMass Lowell 1, #5 Boston University 4 L UML	2014	#2 UMass Lowell 2, #7 Vermont 1	W	UML
2015 #4 UMass Lowell 6, #5 Notre Dame 4 W UML 2016 #4 UMass Lowell 3, #5 Boston University 2 W UML 2016 #4 UMass Lowell 5, #5 Boston University 0 W UML 2017 #1 UMass Lowell 1, #10 New Hampshire 3 L UML 2017 #1 UMass Lowell 3, #10 New Hampshire 1 W UML 2017 #1 UMass Lowell 8, #10 New Hampshire 2 W UML 2019 #4 UMass Lowell 0, #5 Boston University 3 L UML 2019 #4 UMass Lowell 6, #5 Boston University 4 W UML 2019 #4 UMass Lowell 1, #5 Boston University 4 L UML				
2016 #4 UMass Lowell 3, #5 Boston University 2 W UML 2016 #4 UMass Lowell 5, #5 Boston University 0 W UML 2017 #1 UMass Lowell 1, #10 New Hampshire 3 L UML 2017 #1 UMass Lowell 3, #10 New Hampshire 1 W UML 2017 #1 UMass Lowell 8, #10 New Hampshire 2 W UML 2019 #4 UMass Lowell 0, #5 Boston University 3 L UML 2019 #4 UMass Lowell 6, #5 Boston University 4 W UML 2019 #4 UMass Lowell 1, #5 Boston University 4 L UML				
2016 #4 UMass Lowell 5, #5 Boston University 0 W UML 2017 #1 UMass Lowell 1, #10 New Hampshire 3 L UML 2017 #1 UMass Lowell 3, #10 New Hampshire 1 W UML 2017 #1 UMass Lowell 8, #10 New Hampshire 2 W UML 2019 #4 UMass Lowell 0, #5 Boston University 3 L UML 2019 #4 UMass Lowell 6, #5 Boston University 4 W UML 2019 #4 UMass Lowell 1, #5 Boston University 4 L UML				
2017 #1 UMass Lowell 1, #10 New Hampshire 3 L UML 2017 #1 UMass Lowell 3, #10 New Hampshire 1 W UML 2017 #1 UMass Lowell 8, #10 New Hampshire 2 W UML 2019 #4 UMass Lowell 0, #5 Boston University 3 L UML 2019 #4 UMass Lowell 6, #5 Boston University 4 W UML 2019 #4 UMass Lowell 1, #5 Boston University 4 L UML				
2017 #1 UMass Lowell 3, #10 New Hampshire 1 W UML 2017 #1 UMass Lowell 8, #10 New Hampshire 2 W UML 2019 #4 UMass Lowell 0, #5 Boston University 3 L UML 2019 #4 UMass Lowell 6, #5 Boston University 4 W UML 2019 #4 UMass Lowell 1, #5 Boston University 4 L UML				
2017 #1 UMass Lowell 8, #10 New Hampshire 2 W UML 2019 #4 UMass Lowell 0, #5 Boston University 3 L UML 2019 #4 UMass Lowell 6, #5 Boston University 4 W UML 2019 #4 UMass Lowell 1, #5 Boston University 4 L UML				
2019 #4 UMass Lowell 0, #5 Boston University 3 L UML 2019 #4 UMass Lowell 6, #5 Boston University 4 W UML 2019 #4 UMass Lowell 1, #5 Boston University 4 L UML				
2019 #4 UMass Lowell 6, #5 Boston University 4 W UML 2019 #4 UMass Lowell 1, #5 Boston University 4 L UML				
	2019	#4 UMass Lowell 6, #5 Boston University 4	W	UML
2021 #7 UMass Lowell 2, #2 Boston University 1 W BU (WBA				
	2021	#/ UMass Lowell 2, #2 Boston University 1	W	BU (WBA)

UMass Lowell (cont.)

Semifinals (8-11) 19 Appearances

<u>Year</u>	Game	Result	Site
1985	#5 Lowell 5, #1 Boston College 6	L	PCC
1986	#6 Lowell 2, #1 Boston College 5	L	PCC
1987	#2 Lowell 4, #3 Maine 5	L	BG
1988	#4 Lowell 1, #2 Northeastern 3 (Gm1)	L	BG
1988	#4 Lowell 2, #2 Northeastern 1 (Gm2)	W	BG
1993	#4 Lowell 5, #1 Maine 7	L	BG
1994	#2 UMass Lowell 4, #3 New Hampshire 2	W	BG
1995	#5 UMass Lowell 2, #2 Boston University 4	L	BG
1996	#2 UMass Lowell 2, #3 Maine 5	L	FC
1997	#6 UMass Lowell 2, #1 Boston University 3	L	FC
1998	#5 UMass Lowell 2, #6 Maine 6	L	FC
2001	#5 UMass Lowell 1, #1 Boston College 5	L	FC
2002	#4 UMass Lowell 3, #1 New Hampshire 4	L	FC
2009	#5 UMass Lowell 3, #2 Northeastern 2 (OT)	W	TD
2013	#1 UMass Lowell 2, #4 Providence 1	W	TD
2014	#2 UMass Lowell 4, #8 Notre Dame 0	W	TD
2015	#4 UMass Lowell 4, #7 Vermont 1	W	TD
2016	#4 UMass Lowell 2, #2 Providence 1 (3OT)	W	TD
2017	#1 UMass Lowell 5, #4 Notre Dame 1	W	TD

Championship Game (3-4) 7 Appearances

<u>Year</u>	Game	Result	Site
1994	#2 UMass Lowell 2, #1 Boston University 3	L	BG
2009	#5 UMass Lowell 0, #1 Boston University 1	L	TD
2013	#1 UMass Lowell 1, #3 Boston University 0	W	TD
2014	#2 UMass Lowell 4, #4 New Hampshire 0	W	TD
2015	#4 UMass Lowell 3, #1 Boston University 5	L	TD
2016	#4 UMass Lowell 1, #6 Northeastern 3	L	TD
2017	#1 UMass Lowell 4, #3 Boston College 3	W	TD

Consolation Game (2-3-1)

001100	idilon dame (2 0 1)		
Year	Game	Result	Site
1985	#5 Lowell 4, #2 Boston University 6	L	PCC
1986	#6 Lowell 8, #4 Providence 5	W	PCC
1993	#4 UMass Lowell 5, #3 New Hampshire 4 (OT)	W	BG
1995	#5 UMass Lowell 0, #1 Maine 6	L	BG
1996	#2 UMass Lowell 3, #1 Boston University 7	L	FC
1997	#6 UMass Lowell 2, #5 Boston College 2	Т	FC

MERRIMACK COLLEGE (15-42-0)

Opening	Round ((7-4)	5 Δ	ppearances

<u>Year</u>	Game	Result	Site
2014	#11 Merrimack 0, #6 Maine 2	L	ME
2015	#11 Merrimack 3, #6 Northeastern 2 OT	W	NU
2015	#11 Merrimack 2, #6 Northeastern 1 OT	W	NU
2016	#7 Merrimack 1, #10 New Hampshire 3	L	MC
2016	#7 Merrimack 3, #10 New Hampshire 2 (OT)	W	MC
2016	#7 Merrimack 2, #10 New Hampshire 1	W	MC
2017	#7 Merrimack 4, #10 New Hampshire 0	W	MC
2017	#7 Merrimack 0, #10 New Hampshire 4	L	MC
2017	#7 Merrimack 2, #10 New Hampshire 5	L	MC
2018	#10 Merrimack 2, #7 UMass Lowell 1 (OT)	W	UML
2018	#10 Merrimack 3, #7 UMass Lowell 2 (OT)	W	UML

Quarterfinals (7-36) 21 Appearances				
<u>Year</u>	Game	Result	Site	
1990	#8 Merrimack 1, #1 Boston College 3 (Gm1)	L	BC	
1990	#8 Merrimack 6, #1 Boston College 3 (Gm2)	W	BC	
1990	#8 Merrimack 5, #1 Boston College 8 (Gm3)	L	BC	
1991	#6 Merrimack 1, #3 Boston University 7	L	BU	
1992	#8 Merrimack 0, #1 Maine 7	L	ME	
1993	#6 Merrimack 3, #3 New Hampshire 5 (Gm1)	L	UNH	
1993	#6 Merrimack 2, #3 New Hampshire 9 (Gm2)	L	UNH	
1994	#7 Merrimack 1, #2 UMass Lowell 7 (Gm1)	L	UML	
1994	#7 Merrimack 0, #2 UMass Lowell 3 (Gm2)	L	UML	
1995	#7 Merrimack 3, #2 Boston University 4	L	BU	
1997	#4 Merrimack 6, #5 Boston College 7 (Gm1)	L	MC	
1997	#4 Merrimack 3, #5 Boston College 5 (Gm2)	L	MC	
1998	#8 Merrimack 4, #1 Boston University 1 (Gm1)	W	BU	
1998	#8 Merrimack 5, #1 Boston University 6 (Gm2)	L	BU	
1998	#8 Merrimack 5, #1 Boston University 4 (Gm3)	W	BU	
1999	#8 Merrimack 2, #1 New Hampshire 3 (Gm1)	L	UNH	
1999	#8 Merrimack 4, #1 New Hampshire 5 (Gm2)	L	UNH	
2000	#7 Merrimack 2, #2 New Hampshire 5	L	UNH	
2000	#7 Merrimack 2, #2 New Hampshire 3 (OT)	L	UNH	
2001	#8 Merrimack 0, #1 Boston College 1	L	BC	
2001	#8 Merrimack 1, #1 Boston College 5	L	BC	
2002	#8 Merrimack 2, #1 New Hampshire 6	L	UNH	
2002	#8 Merrimack 4, #1 New Hampshire 5 (OT)	L	UNH	
2003	#7 Merrimack 1, #2 Boston College 4	L	BC	
2003	#7 Merrimack 1, #2 Boston College 2	L	BC	
2004	#7 Merrimack 1, #2 Maine 2	L	ME	
2004	#7 Merrimack 2, #2 Maine 3	L	ME	
2010	#6 Merrimack 2, #3 Boston University 3	L	BU	
2010	#6 Merrimack 3, #3 Boston University 2 (OT)	W	BU	
2010	#6 Merrimack 0, #3 Boston University 3	L	BU	
2011	#4 Merrimack 5, #5 Maine 4	W	MC	
2011	#4 Merrimack 6, #5 Maine 2	W	MC	
2012	#5 Merrimack 1, #4 Maine 2	L	ME	
2012	#5 Merrimack 5, #4 Maine 2	W	ME	
2012	#5 Merrimack 1, #4 Maine 2	L	ME	
2013	#6 Merrimack 0, #3 Boston University 3	L	BU	
2013	#6 Merrimack 3, #3 Boston University 5	L	BU	
2015	#11 Merrimack 2, #1 Boston University 6	L	BU	
2015	#11 Merrimack 0, #1 Boston University 4	L	BU	
2016	#7 Merrimack 1, #2 Providence 3	L	PC	
2016	#7 Merrimack 0, #2 Providence 2	L	PC	
2018	#10 Merrimack 0, #1 Boston College 1	L	BC	
2018	#10 Merrimack 3, #1 Boston College 4 (OT)	L	BC	

Semifinals (1-1)

<u>Year</u>	Game	Result	Site
1998	#8 Merrimack 2, #2 Boston College 7	L	FC
2011	#4 Merrimack 4, #2 New Hampshire 1	W	TD

Championship Game (0-1)

<u>Year</u>	Game	Result	Site
2011	#4 Merrimack 3, #1 Boston College 5	L	TD

UNIVERSITY OF NEW HAMPSHIRE (55-47-2)

Opening Round (6-5) 5 Appearances

Year	Game	Result	Site
2015	#8 New Hampshire 5, #9 UConn 2	W	UNH
2015	#8 New Hampshire 2, #9 UConn 0	W	UNH
2016	#10 New Hampshire 3, #7 Merrimack 1	W	MC
2016	#10 New Hampshire 2, #7 Merrimack 3 (OT)	L	MC
2016	#10 New Hampshire 1, #7 Merrimack 2	L	MC
2017	#10 New Hampshire 0, #7 Merrimack 4	L	MC
2017	#10 New Hampshire 4, #7 Merrimack 0	W	MC
2017	#10 New Hampshire 5, #7 Merrimack 2	W	MC
2018	#11 New Hampshire 1, #6 Maine 4	L	ME
2018	#11 New Hampshire 2, #6 Maine 3	L	ME
2021	#9 New Hampshire 7, #8 Maine 2	W	ME

2021	#9 New Hampshile 7, #6 Maine 2	VV	IVIL
Quarte	erfinals (39-26-1) 29 Appearances		
Year	Game	Result	Site
1985	#4 New Hampshire 6, #5 Lowell 7	L	UNH
1985	#4 New Hampshire 8, #5 Lowell 4	W	UNH
1986	#7 New Hampshire 1, #2 Boston University 1	Т	BU
1986	#7 New Hampshire 3, #2 Boston University 4	L	BU
1989	#6 New Hampshire 4, #3 Northeastern 5 (OT)	L	NU
1990	#5 New Hampshire 1, #4 Providence 5	L	PC
1990	#5 New Hampshire 2, #4 Providence 0	W	PC
1990	#5 New Hampshire 7, #4 Providence 4	W	PC
1991	#5 New Hampshire 1, #4 Providence 4	L	PC
1992	#2 New Hampshire 4, #7 Northeastern 2	W W	UNH
1993 1993	#3 New Hampshire 5, #6 Merrimack 3 #3 New Hampshire 9, #6 Merrimack 2	W	UNH UNH
1993	#3 New Hampshire 4, #6 Boston College 1	W	UNH
1994	#3 New Hampshire 6, #6 Boston College 5 (OT) (Gm 2)	W	UNH
1995	#3 New Hampshire 2, #6 Providence 3 (OT)	L	UNH
1996	#6 New Hampshire 2, #3 Maine 4	Ĺ	ME
1996	#6 New Hampshire 4, #3 Maine 8	Ĺ	ME
1997	#2 New Hampshire 5, #7 Massachusetts 1	W	UNH
1997	#2 New Hampshire 8, #7 Massachusetts 2	W	UNH
1998	#3 New Hampshire 2, #6 Maine 3 (2OT)	L	UNH
1998	#3 New Hampshire 3, #6 Maine 5	L	UNH
1999	#1 New Hampshire 3, #8 Merrimack 2	W	UNH
1999	#1 New Hampshire 5, #8 Merrimack 4	W	UNH
2000	#2 New Hampshire 5, #7 Merrimack 2	W	UNH
2000	#2 New Hampshire 3, #7 Merrimack 2 (OT)	W	UNH
2001	#4 New Hampshire 4, #5 UMass Lowell 2	W	UNH
2001	#4 New Hampshire 1, #5 UMass Lowell 2	L	UNH
2001	#4 New Hampshire 1, #5 UMass Lowell 2	L	UNH
2002	#1 New Hampshire 6, #8 Merrimack 2	W	UNH
2002	#1 New Hampshire 5, #8 Merrimack 4 (OT)	W	UNH
2003	#1 New Hampshire 8, #8 UMass Lowell 4	W W	UNH UNH
2003 2004	#1 New Hampshire 8, #8 UMass Lowell 4 #4 New Hampshire 2, #5 Providence 1	W	UNH
2004	#4 New Hampshire 2, #5 Providence 1 #4 New Hampshire 3, #5 Providence 4 (OT)	L	UNH
2004	#4 New Hampshire 1, #5 Providence 0	w	UNH
2005	#3 New Hampshire 6, #6 Northeastern 1	W	UNH
2005	#3 New Hampshire 4, #6 Northeastern 0	W	UNH
2006	#4 New Hampshire 4, #5 Providence 0	W	UNH
2006	#4 New Hampshire 2, #5 Providence 1 (2OT) (Gr	n 2)W	UNH
2007	#1 New Hampshire 4, #8 Providence 0	Ŵ	UNH
2007	#1 New Hampshire 6, #8 Providence 0	W	UNH
2008	#1 New Hampshire 4, #8 Massachusetts 1	W	UNH
2008	#1 New Hampshire 7, #8 Massachusetts 2	W	UNH
2009	#3 New Hampshire 3, #6 Boston College 5	L	UNH
2009	#3 New Hampshire 0, #6 Boston College 1	L	UNH
2010	#1 New Hampshire 7, #8 Vermont 4	W	UNH
2010	#1 New Hampshire 0, #8 Vermont 1	L	UNH
2010	#1 New Hampshire 0, #8 Vermont 1 (OT)	L	UNH
2011	#2 New Hampshire 3, #7 Vermont 1	W	UNH
2011	#2 New Hampshire 4, #7 Vermont 3	W	UNH
2012	#6 New Hampshire 3, #3 Boston Univ. 2 (2OT)	W	UNH
2012 2012	#6 New Hampshire 2, #3 Boston University 4 #6 New Hampshire 4, #3 Boston Univ. 5 (20T)	L L	UNH
2012	#5 New Hampshire 4, #3 Boston Univ. 5 (201) #5 New Hampshire 2, #4 Providence 3	L	PC
2013	#5 New Hampshire 2, #4 Providence 3 #5 New Hampshire 4, #4 Providence 1	W	PC
2013	#5 New Hampshire 2, #4 Providence 3	L	PC
2014	#4 New Hampshire 1, #5 Northeastern 0	w	UNH
2014	#4 New Hampshire 4, #5 Northeastern 5 (OT)	L	UNH
2014	#4 New Hampshire 5, #5 Northeastern 4	W	UNH
	• •		

New Hampshire (cont.)

Quarterfinals (cont.)

<u>Year</u>	Game	Result	Site
2015	#8 New Hampshire 2, #2 Providence 1 (OT)	W	PC
2015	#8 New Hampshire 1, #2 Providence 2	L	PC
2015	#8 New Hampshire 2, #2 Providence 1 (OT)	W	PC
2017	#10 New Hampshire 3, #1 UMass Lowell 1	W	UML
2017	#10 New Hampshire 1, #1 UMass Lowell 3	L	UML
2017	#10 New Hampshire 2, #1 UMass Lowell 8	L	UML
2021	#9 New Hampshire 2, #1 Boston College 3	L	BC

Semifinals (8-9) 17 Appearances

<u>Year</u>	Game	Result	Site
1990	#5 New Hampshire 4, #1 Boston College 5 (OT)	L	BC
1992	#2 New Hampshire 5, #3 Providence 3	W	BG
1993	#3 New Hampshire 0, #2 Boston University 2	L	BG
1994	#3 New Hampshire 2, #2 UMass Lowell 4	L	BG
1997	#2 New Hampshire 4, #5 Boston College 0	W	FC
1999	#1 New Hampshire 6, #4 Providence 2	W	FC
2000	#2 New Hampshire 1, #3 Boston College 2	L	FC
2002	#1 New Hampshire 4, #5 UMass Lowell 3	W	FC
2003	#1 New Hampshire 5, #6 Massachusetts 4	W	FC
2004	#4 New Hampshire 2, #3 Massachusetts 5	L	FC
2005	#3 New Hampshire 5, #2 Boston University 2	W	TD
2006	#4 New Hampshire 2, #1 Boston University 9	L	TD
2007	#1 New Hampshire 3, #4 Massachusetts 2 (2OT)	W	TD
2008	#1 New Hampshire 4, #4 Boston College 5 (3OT)	L	TD
2011	#2 New Hampshire 1, #4 Merrimack 4	L	TD
2014	#4 New Hampshire 3, #3 Providence 1	W	TD
2015	#8 New Hampshire 1, #1 Boston University 4	L	TD

Championship Game (2-6)

Year	Game	Result	Site
1992	#2 New Hampshire 1, #1 Maine 4	L	BG
1997	#2 New Hampshire 2, #1 Boston University 4	L	FC
1999	#1 New Hampshire 4, #3 Boston College 5 (OT)	L	FC
2002	#1 New Hampshire 3, #3 Maine 1	W	FC
2003	#1 New Hampshire 1, #5 Boston University 0 (OT) W	FC
2005	#3 New Hampshire 1, #1 Boston College 3	L	TD
2007	#1 New Hampshire 2, #2 Boston College 5	L	TD
2014	#4 New Hampshire 0, #2 UMass Lowell 4	L	TD

Consolation Game (0-1-1)

Year	Game	Result	Site
1993	#3 New Hampshire 4, #4 UMass Lowell 5 (OT)	L	BG
1994	#3 New Hampshire 4, #4 Northeastern 4	Т	BG

NORTHEASTERN UNIVERSITY (31-45-1)

Opening Round (4-2) 3 Appearances

Year	Game	Result	Site
2015	#6 Northeastern 2, #11 Merrimack 3 (OT)	L	NU
2015	#6 Northeastern 1, #11 Merrimack 2 (OT)	L	NU
2016	#6 Northeastern 3, #11 Maine 2 (OT)	W	NU
2016	#6 Northeastern 4, #11 Maine 3 (OT)	W	NU
2017	#8 Northeastern 3, #9 UConn 1	W	NU
2017	#8 Northeastern 6, #9 UConn 2	W	NU

2017	#6 Nottheastern 6, #9 Gooini 2	VV	NO		
Quarterfinals (21-34) 26 Appearances					
Year	Game	Result	Site		
1985	#6 Northeastern 2, #3 Providence 3 (Gm1)	L	PC		
1985	#6 Northeastern 0, #3 Providence 3 (Gm2)	L	PC		
1986	#3 Northeastern 2, #6 Lowell 4 (Gm1)	L	NU		
1986	#3 Northeastern 4, #6 Lowell 3 (Gm2)	W	NU		
1987	#5 Northeastern 3, #4 Boston University 2	W	BU		
1989	#3 Northeastern 5, #6 New Hampshire 4 (OT)	W	NU		
1990	#6 Northeastern 4, #3 Boston University 3	W	BU		
1990	#6 Northeastern 2, #3 Boston University 5	L	BU		
1990	#6 Northeastern 3, #3 Boston University 5	L	BU		
1991	#8 Northeastern 6, #1 Boston College 5	W	ВС		
1992	#7 Northeastern 2, #2 New Hampshire 4	L	UNH		
1993	#8 Northeastern 1, #1 Maine 6	L	ME		
1993	#8 Northeastern 5, #1 Maine 9	L	ME		
1994	#4 Northeastern 4, #5 Providence 3	W	NU		
1994	#4 Northeastern 2, #5 Providence 1 (OT)	W	NU		
1995	#4 Northeastern 2, #5 UMass Lowell 5	L	NU		
1996	#7 Northeastern 3, #2 UMass Lowell 7	L	UML		
1996	#7 Northeastern 3, #2 UMass Lowell 4	L	UML		
1997 1997	#8 Northeastern 2, #1 Boston University 6 #8 Northeastern 1, #1 Boston University 7	L L	BU BU		
	#4 Northeastern 2, #5 UMass Lowell 8	L	NU		
1998 1998	#4 Northeastern 3, #5 UMass Lowell 2	W	NU		
1998	#4 Northeastern 1, #5 UMass Lowell 5	L	NU		
2000	#6 Northeastern 4, #3 Boston College 8	Ĺ	BC		
2000	#6 Northeastern 2, #3 Boston College 3	Ĺ	BC		
2001	#7 Northeastern 1, #2 Maine 2	Ē	ME		
2001	#7 Northeastern 3, #2 Maine 6	Ĺ	ME		
2002	#5 Northeastern 2, #4 UMass Lowell 5	Ē	UML		
2002	#5 Northeastern 4, #4 UMass Lowell 2	w	UML		
2002	#5 Northeastern 1, #4 UMass Lowell 3	Ĺ	UML		
2005	#6 Northeastern 1, #3 New Hampshire 6	L	UNH		
2005	#6 Northeastern 0, #3 New Hampshire 4	L	UNH		
2007	#7 Northeastern 0, #2 Boston College 3	L	BC		
2007	#7 Northeastern 1, #2 Boston College 7	L	BC		
2008	#6 Northeastern 0, #3 Vermont 1	L	UVM		
2008	#6 Northeastern 2, #3 Vermont 1 (OT)	W	UVM		
2008	#6 Northeastern 1, #3 Vermont 4	L	UVM		
2009	#2 Northeastern 1, #7 Massachusetts 2	L	NU		
2009	#2 Northeastern 4, #7 Massachusetts 1	W	NU		
2009	#2 Northeastern 3, #7 Massachusetts 2 (OT)	W	NU		
2011	#6 Northeastern 4, #3 Boston University 2	W	BU		
2011	#6 Northeastern 2, #3 Boston University 5	L	BU		
2011	#6 Northeastern 5, #4 Boston University 4	W	BU		
2014	#5 Northeastern 0, #4 New Hampshire 1	L	UNH		
2014	#5 Northeastern 5, #4 New Hampshire 4 (OT) (Gm 2)	W	UNH UNH		
2014	#5 Northeastern 4, #4 New Hampshire 5 #6 Northeastern 3, #3 Notre Dame 1	L W	ND		
2016 2016	#6 Northeastern 6, #3 Notre Dame 4	W	ND		
2017	#8 Northeastern 2, #2 Boston University 3 (OT)	L	BU		
2017	#8 Northeastern 2, #2 Boston University 3 (O1)	L	BU		
2017	#2 Northeastern 3, #8 Massachusetts 2	W	NU		
2018	#2 Northeastern 7, #8 Massachusetts 2	W	NU		
2019	#3 Northeastern 2, #6 Maine 1 (OT)	W	NU		
2019	#3 Northeastern 2, #6 Maine 1	W	NU		
2021	#6 Northeastern 1, #3 Massachusetts	Ľ	NU		
	,		-		

Northeastern (cont.)

Semifinals (3-8) 11 Appearances

Year	Game	Result	Site
1987	#5 Northeastern 3, #1 Boston College 9	L	BG
1988	#2 Northeastern 3, #4 Lowell 1 (Gm1)	W	BG
1988	#2 Northeastern 1, #4 Lowell 2 (Gm2)	L	BG
1989	#3 Northeastern 2, #2 Maine 3 (OT)	L	ME
1991	#8 Northeastern 3, #2 Maine 4	L	BG
1994	#4 Northeastern 2, #1 Boston University 5	L	BG
2009	#2 Northeastern 2, #5 UMass Lowell 3 (OT)	L	TD
2011	#6 Northeastern 4, #1 Boston College 5	L	TD
2016	#6 Northeastern 5, #1 Boston College 4	W	TD
2018	#2 Northeastern 2, #3 Providence 3 (OT)	L	TD
2019	#3 Northeastern 2, #5 Boston University 1 (OT)	W	TD

Championship Game (3-0) 3 Appearances

<u>Year</u>	Game	Result	Site
1988	#2 Northeastern 4, #1 Maine 3	W	BG
2016	#6 Northeastern 3, #4 UMass Lowell 2	W	TD
2019	#3 Northeastern 3, #7 Boston College 2	W	TD

Consolation Game (0-1-1)

<u>Year</u>	Game	Hesult	Site
1989	#3 Northeastern 2, #4 Providence 3	L	BC
1994	#4 Northeastern 4. #3 New Hampshire 4	Т	BG

PROVIDENCE COLLEGE (41-49-1)

Opening Round (2-0) 1 Appearance

Year	Game	Result	Site
2017	#5 Providence, #12 Massachusetts 0	W	PC
2017	#5 Providence 5, #12 Massachusetts 1	W	PC

Quarte	erfinals (32-36-1) 31 Appearances		
Year	Game	Result	Site
1985	#3 Providence 3, #6 Northeastern 2 (Gm1)	W	PC
1985	#3 Providence 3, #6 Northeastern 0 (Gm2)	W	PC
1986	#4 Providence 5, #5 Maine 4 (Gm1)	W	PC
1986	#4 Providence 5, #5 Maine 2 (Gm2)	W	PC
1987	#6 Providence 2, #3 Maine 5	L	ME
1988	#6 Providence 3, #3 Boston University 2 (Gm1)	W	BU
1988	#6 Providence 6, #3 Boston University 4 (Gm2)	W	BU
1989	#4 Providence 3, #5 Boston University 2	W	PC
1990	#4 Providence 5, #5 New Hampshire 1 (Gm1)	W	PC
1990	#4 Providence 0, #5 New Hampshire 2 (Gm2)	L	PC
1990	#4 Providence 4, #5 New Hampshire 7 (Gm3)	L	PC
1991	#4 Providence 4, #5 New Hampshire 1	W	PC
1992	#3 Providence 7, #6 UMass Lowell 0	W	PC
1993	#5 Providence 4, #4 UMass Lowell 7 (Gm1)	L	UML
1993	#5 Providence 3, #4 UMass Lowell 3 (OT) (Gm2)	T	UML
1994	#5 Providence 3, #4 Northeastern 4 (Gm1)	L	NU
1994	#5 Providence 1, #4 Northeastern 2 (OT) (Gm2)	L	NU
1995 1996	#6 Providence 3, #3 New Hampshire 2 (OT) #4 Providence 5, #5 Boston College 2 (Gm1)	W	UNH
1996	, , , ,	W W	PC
	#4 Providence 4, #5 Boston College 2 (Gm2) #3 Providence 2, #6 UMass Lowell 6 (Gm1)	VV L	PC PC
1997	. ,	Ĺ	PC
1997 1998	#3 Providence 5, #6 UMass Lowell 6 (Gm2) #7 Providence 3, #2 Boston College 4 (Gm1)	L	BC
1998	#7 Providence 3, #2 Boston College 4 (Giff) #7 Providence 3, #2 Boston College 6 (Gm2)	Ĺ	BC BC
1999	#4 Providence 8, #5 Boston University 2 (Gm1)	W	PC
1999	#4 Providence 8, #5 Boston University 2 (Gm1)	L	PC
1999	#4 Providence 5, #5 Boston University 1 (Gm3)	W	PC
2000	#5 Providence 3, #4 Maine 5	L	ME
2000	#5 Providence 4, #5 Maine 5 (OT)	Ĺ	ME
2001	#3 Providence 6, #6 Boston University 3	w	PC
2001	#3 Providence 1, #6 Boston University 2	Ĺ	PC
2001	#3 Providence 4, #6 Boston University 3	w	PC
2002	#7 Providence 2, #2 Boston University 3	Ĺ	BU
2002	#7 Providence 2, #2 Boston University 4	Ĺ	BU
2003	#4 Providence 4, #5 Boston University 5 (OT)	L	PC
2003	#4 Providence 1, #5 Boston University 7	L	PC
2004	#5 Providence 1, #4 New Hampshire 2	L	UNH
2004	#5 Providence 4, #4 New Hampshire 3 (OT)	W	UNH
2004	#5 Providence 0, #4 New Hampshire 1	L	UNH
2005	#7 Providence 4, #2 Boston University 1	W	BU
2005	#7 Providence 0, #2 Boston University 2	L	BU
2005	#7 Providence 0, #2 Boston University 2	L	BU
2006	#5 Providence 0, #4 New Hampshire 4	L	UNH
2006	#5 Providence 1, #4 New Hampshire 2 (2OT)	L	UNH
2007	#8 Providence 0, #1 New Hampshire 4	L	UNH
2007	#8 Providence 0, #1 New Hampshire 6	L	UNH
2008	#5 Providence 1, #4 Boston College 5	L	ВС
2008	#5 Providence 1, #4 Boston College 5	L	BC
2012	#7 Providence 5, #2 UMass Lowell 3	W	UML
2012	#7 Providence 2 OT, #2 UMass Lowell 3	L	UML
2012	#7 Providence 1, #2 UMass Lowell 0	W	UML
2013	#4 Providence 3, #5 New Hampshire 2	W	PC
2013	#4 Providence 1, #5 New Hampshire 4	L	PC
2013	#4 Providence 3, #5 New Hampshire 2	W	PC
2014	#3 Providence 3, #6 Maine 1 #3 Providence 4, #6 Maine 2	W W	PC PC
2014 2015	#2 Providence 1, #8 New Hampshire 2 (OT)	vv L	PC
2015	#2 Providence 1, #6 New Hampshire 2 (O1) #2 Providence 2, #8 New Hampshire 1	W	PC
2015	#2 Providence 2, #6 New Hampshire 1 #2 Providence 1, #8 New Hampshire 2 (OT)	vv L	PC
2015	#2 Providence 1, #6 New Hampshire 2 (O1)	W	PC
2016	#2 Providence 3, #7 Merrimack 1 #2 Providence 2, #7 Merrimack 0	W	PC
2017	#5 Providence 0, #4 Notre Dame 5	L	ND
2017	#5 Providence 2, #4 Notre Dame 5	Ĺ	ND
2018	#3 Providence 4, #6 Maine 3	W	PC
2018	#3 Providence 3, #6 Maine 2	W	PC
2019	#2 Providence 5, #7 Boston College 4 (OT)	W	PC
2019	#2 Providence 3, #7 Boston College 4 (OT)	Ĺ	PC
2019	#2 Providence 1, #7 Boston College 2	Ĺ	PC
2021	#5 Providence 6, #4 UConn 1	W	UC (FIF)
	•		` '

Providence (cont.)

Semifinals (5-11) 16 Appearances

Game	Result	Site
#3 Providence 5, #2 Boston University 2	W	PCC
#4 Providence 2, #2 Boston University 3	L	PCC
#6 Providence 5, #1 Maine 6 (Gm1)	L	BG
#6 Providence 2, #1 Maine 11 (Gm2)	L	BG
#4 Providence 5, #1 Boston College 6 (2OT)	L	BC
#4 Providence 5, #3 Boston University 7	L	BG
#3 Providence 3, #2 New Hampshire 5	L	BG
#6 Providence 7, #1 Maine 3	W	BG
#4 Providence 5, #1 Boston University 4	W	FC
#4 Providence 2, #1 New Hampshire 6	L	FC
#3 Providence 4, #2 Maine 3	W	FC
#7 Providence 2, #1 Boston College 4	L	TD
#4 Providence 1, #1 UMass Lowell 2	L	TD
#3 Providence 1, #4 New Hampshire 3	L	TD
#2 Providence 1, #4 UMass Lowell 2 (3OT)	L	TD
#3 Providence 3, #2 Northeastern 2 (OT)	W	TD
	#3 Providence 5, #2 Boston University 2 #4 Providence 2, #2 Boston University 3 #6 Providence 5, #1 Maine 6 (Gm1) #6 Providence 2, #1 Maine 11 (Gm2) #4 Providence 5, #1 Boston College 6 (2OT) #4 Providence 5, #3 Boston University 7 #3 Providence 3, #2 New Hampshire 5 #6 Providence 7, #1 Maine 3 #4 Providence 5, #1 Boston University 4 #4 Providence 2, #1 New Hampshire 6 #3 Providence 4, #2 Maine 3 #7 Providence 2, #1 Boston College 4 #4 Providence 1, #1 UMass Lowell 2 #3 Providence 1, #4 New Hampshire 3 #2 Providence 1, #4 UMass Lowell 2 (3OT)	#3 Providence 5, #2 Boston University 2 #4 Providence 2, #2 Boston University 3 #6 Providence 5, #1 Maine 6 (Gm1) #6 Providence 2, #1 Maine 11 (Gm2) #4 Providence 5, #1 Boston College 6 (2OT) #4 Providence 5, #3 Boston University 7 #3 Providence 3, #2 New Hampshire 5 #6 Providence 7, #1 Maine 3 W #4 Providence 5, #1 Boston University 4 W #4 Providence 5, #1 Boston University 4 W #4 Providence 2, #1 New Hampshire 6 #3 Providence 4, #2 Maine 3 W #7 Providence 2, #1 Boston College 4 #4 Providence 1, #1 UMass Lowell 2 #3 Providence 1, #4 New Hampshire 3 #2 Providence 1, #4 UMass Lowell 2 (3OT)

Championship Game (2-3)

<u>Year</u>	Game	Result	Site
1985	#3 Providence 2, #1 Boston College 1 (2OT)	W	PCC
1995	#6 Providence 2, #2 Boston University 3	L	BG
1996	#4 Providence 3, #3 Maine 2	W	FC
2001	#3 Providence 3, #1 Boston College 5	L	FC
2018	#3 Providence 0, #4 Boston University 2	L	TD

Consolation Game (1-1-0)

Year	Game	Result	Site
1986	#4 Providence 5, #6 Lowell 8	L	PCC
1989	#4 Providence 3, #3 Northeastern 2	W	BC

UNIVERSITY OF VERMONT (18-26-0)

Opening	Round	(8-4) F	àΔni	oearances
ODEIIIIU	nouna	10-41	Z	Jeal allices

<u>Year</u>	Game	Result	Site
2014	#7 Vermont 2, #10 Massachusetts 1	W	UVM
2015	#7 Vermont 4, #10 Maine 2	W	UVM
2015	#7 Vermont 2, #10 Maine 4	L	UVM
2015	#7 Vermont 3, #10 Maine 2 (OT)	W	UVM
2016	#9 Vermont 2, #8 UConn 1	W	UConn
2016	#9 Vermont 4, #8 UConn 3	W	UConn
2017	#6 Vermont, #11 Maine 0	W	UVM
2017	#6 Vermont 5, #11 Maine 1	W	UVM
2018	#9 Vermont 2, #8 Massachusetts 3 (OT)	L	MA
2018	#9 Vermont 4, #8 Massachusetts 3 (OT)	W	MA
2018	#9 Vermont 1, #8 Massachusetts 5	L	MA
2021	#10 Vermont 3, #7 UMass Lowell 5	L	UML

Quarterfinals (9-19) 12 Appearances

<u>Year</u>	Game	Result	Site
2006	#6 Vermont 2, #3 Boston College 3 (OT)	L	BC
2006	#6 Vermont 2, #3 Boston College 6	L	BC
2007	#6 Vermont 3, #3 Boston University 2	W	BU
2007	#6 Vermont 0, #3 Boston University 2	L	BU
2007	#6 Vermont 2, #3 Boston University 3 (OT)	L	BU
2008	#3 Vermont 1, #6 Northeastern 0	W	UVM
2008	#3 Vermont 1, #6 Northeastern 2 (OT)	L	UVM
2008	#3 Vermont 4, #6 Northeastern 1	W	UVM
2009	#4 Vermont 3, #5 UMass Lowell 4 (OT)	L	UVM
2009	#4 Vermont 2, #5 UMass Lowell 4	L	UVM
2010	#8 Vermont 4, #1 New Hampshire 7	L	UNH
2010	#8 Vermont 1, #1 New Hampshire 0	W	UNH
2010	#8 Vermont 1, #1 New Hampshire 0 (OT)	W	UNH
2011	#7 Vermont 1, #2 New Hampshire 3	L	UNH
2011	#7 Vermont 3, #2 New Hampshire 4	L	UNH
2013	#7 Vermont 2, #2 Boston College 4	L	BC
2013	#7 Vermont 1, #2 Boston College 4	L	BC
2014	#7 Vermont 2, #2 UMass Lowell 3	L	UML
2014	#7 Vermont 3, #2 UMass Lowell 2 (OT)	W	UML
2014	#7 Vermont 1, #2 UMass Lowell 2	L	UML
2015	#7 Vermont 2, #3 Boston College 4	L	BC
2015	#7 Vermont 3, #3 Boston College 1	W	BC
2015	#7 Vermont 1, #3 Boston College 0	W	BC
2016	#9 Vermont 0, #1 Boston College 3	L	BC
2016	#9 Vermont 4, #1 Boston College 2	W	BC
2016	#9 Vermont 3, #1 Boston College 4 (OT)	L	BC
2017	#6 Vermont 0, #3 Boston College 7	L	BC
2017	#6 Vermont 4, #3 Boston College 7	L	BC

Semifinals (1-2) 3 appearances

Year	Game	Result	Site
2008	#3 Vermont 3, #2 Boston University 1	W	TD
2010	#8 Vermont 0, #2 Boston College 3	L	TD
2015	#7 Vermont 1, #4 UMass Lowell 4	L	TD

Championship Game (0-1) 1 appearance

Year	Game	Result	Site
2008	#3 Vermont 0, #4 Boston College 4	L	TD

HOCKEY EAST TOURNAMENT SCORING RECORDS

					REER GOALS (ALL-TII Name	ME) Seasons	GP	G		REER ASSISTS (ALL-T Name	IME) Seasons	GP	Α
1.	Jim Montgomery, ME 89-93			1.	Blake Bellefeuille, BC	96-00	16	13	1.	Jim Montgomery, ME	89-93	14	17
2.	Blake Bellefeuille, BC 96-00			2.	Jay Pandolfo, BU	92-96	11	12	2.	Cal Ingraham, ME	91-94	9	13
3.		16 11			Gord Cruickshank, PC	84-88	13	12		Brian Boyle, BC	03-07	15	13
4.	Cal Ingraham, ME 91-94		13 21		Jim Montgomery, ME	89-93	14	12	4.	Joe Whitney, BC	07-11	15	12
		14 10		5.	David Emma, BC	87-91	10	11		Pat Mullane, BC	09-13	15	12
	Brian Boyle, BC 03-07		13 21		Eric Boguniecki, UNH	93-97	11	11		Blake Bellefeuille, BC	96-00	16	12
7.	Jason Krog, UNH 95-99	12 10	10 20		Jeff Farkas, BC	96-00	16	11	7.	John Stevens - NÚ	14-17	13	11
8.	Jon Morris, UML 84-88	13 8	11 19		Brian Gionta, BC	97-01	16	11		Brady Shaw - UVM	14-17	19	11
	Brian Gionta, BC 97-01	16 11	8 19	9.	Jason Krog, UNH	95-99	12	10		Nathan Gerbe, BC	05-08	12	11
10.	Nathan Gerbe 05-08	12 7	11 18		Chris Drury, BU	94-98	14	10		Jon Morris, UML	84-88	13	11
	Benn Ferriero, BC 05-09	15 10	8 18		Shawn Bates, BU	93-97	15	10		Chris Drury, BU	94-98	14	11
		15 7	11 18		Benn Ferriero, BC	05-09	15	10		Chris Kelleher, BU *	94-98	14	11
	Pat Mullane, BC 09-13	15 6	12 18		Grayson Downing, UN	H 11-15	15	10		Christian Sbrocca, UML	92-96	15	11
	Brady Shaw, UVM 14-17	19 7	11 18		Tyler Kelleher, UNH	14-17	20	10		Jeff Farkas, BC	96-00	16	11
	Joe Gambardella, UML 14-17	17 8	10 18							Mike Mottau, BC *	96-00	16	11
•	DEED DOUBTO (4.0TI)/E DI 4.	\/= D 0\			CAREER GOALS (ACTIVE PLAYERS)				Bobby Allen, BC *	97-01	16	11	
	REER POINTS (ACTIVE PLA Player, Team	GP	G-A-P		Player, Team	GF		G		Evan Rodrigues - BU	11-15	13	11
1.	Bobby Trivigno, UMass	<u>4</u>	4-4-8	1.	Bobby Trivigno, UMas			4					
2.	Philip Lagunov, UMass	9	2-4-6	2.	Matt Brown, UML	2		3		REER ASSISTS (ACTIV			_
3.	Patrick Grasso, UNH	8	3-2-5		Patrick Grasso, UNH	8		3		Player, Team	GP	<u> </u>	A
	Zach Solow, NU	8	1-4-5	4.	Luke Reid, UNH	2		2	1.	Ben Mirageas, PC	8		5
	Ben Mirageas, PC	8	0-5-5		Marc McLaughlin, BC	6		2	2.	Bobby Trivigno, UMas			4
	David Farrance, BU *	9	1-4-5 1-4-5		Eric MacAdams, UNH			2		Zach Solow, NU	8		4
9.	Jake Gaudet, UMA Reid Stefanson, UML	9 5	1-4-5 1-3-4		Eduards Tralmaks, ME			2		David Farrance, BU *	9		4
٦.	Eric MacAdams, UNH	6	2-2-4		Austin Goldstein, NU	8		2		Philip Lagunov, UMass	s 9		4
	Anthony Baxter, UML *	7	1-3-4		Ty Amonte, BU	8		2		Jake Gaudet, UMass	9		4
	Logan Cockerill, BU	9	1-3-4		Philip Lagunov, UMas	s 9		2	7.	Ryan Verrier, UNH	4		3
13.	Matt Brown, UML	2	3-0-3							Reid Stefanson, UML	5		3
	Filip Engaras, UNH	2	1-2-3							Charlie Levesque, UM			3
	Veli-Matti Tiuraniemi, ME Seth Barton, UML	3	1-2-3 1-2-3							Anthony Baxter, UML	7		3
	Tyce Thompson, PC	4 4	1-2-3							Logan Cockerill, BU	9		3
	Ryan Verrier, UNH	4	0-3-3							20gan 000, 20	Ü		Ü
	Marc McLaughlin, BC	6	2-1-3										
	Charlie Levesque, UML	7	0-3-3										
	Ty Amonte, BÚ	9	2-1-3										

POINTS (ONE TOURNAMENT)			GOALS (ONE TOURNAMENT)		ASSISTS (ONE TOURNAMENT)									
	Name	Season		<u>Pts</u>			<u>Season</u>		G			Season (A
1.	Jim Montgomery, Maine	1993	4	11	1.	Martin Robitaille, Maine	1990	4	7	1.	Robbie Russo, ND *	2015	6	8
	Robbie Russo, ND *	2015	6	11		Jay Pandolfo, BU	1996	4	7	2.	Paul Kariya, Maine!	1993	4	7
	Jack Eichel, BU!	2015	4	11		Marty McInnis, BC	1990	5	7		Colin Hemingway, UNH	2002	4	7
4.	Chris Drury, BU	1996	4	10	4.	Jon Morris, UML	1985	4	6		Scott Savage, BC *	2017	4	7
	Jay Pandolfo, BU	1996	4	10		Eric Boguniecki, UNH	1997	4	6	5.	Brady Keeper - Maine *	2018	4	6
6.	Kevin Roy, NU	2016	6	9		Blake Bellefeuille, BC	1999	4	6		Zach Aston-Reese, NU	2016	6	6
	Paul Kariya, Maine!	1993	4	9		Jason Krog, UNH	1999	4	6		Peter Ferraro, Maine	1994	2	6
	Blake Bellefeuille, BC	1999	4	9		David Van der Gulik, BU	2006	4	6		Chris Kelleher, BU *	1998	3	6
	Brock Bradford, BC	2007	4	9		Brock Bradford, BC	2007	4	6		Cal Ingraham, Maine	1992	4	6
	Nathan Gerbe, BC	2008	4	9		Grayson Downing, UNH	2015	5	6		Jim Montgomery, Maine	1993	4	6
	Ryan Flanigan, MC	2011	4	9		Jack Eichel, BU!	2015	4	6		Glenn Stewart, UNH	1993	4	6
	Marty McInnis, BC	1990	5	9	12.	Kevin Roy, NU	2016	6	5		Chris Drury, BU	1996	4	6
12.	Nolan Stevens, NU	2016	6	8		Jerry Pollastrone, UNH	2008	3	5		Jayme Filipowicz, UNH *	1999	4	6
	C.J. Smith, UML	2017	5	8		Clark Donatelli, BU	1985	4	5		Sean Collins, UNH	2005	4	6
	Zach Aston-Reese, NU	2016	6	8		Gord Cruickshank, PC	1986	4	5		Brian Boyle, BC	2007	4	6
	Evan Rodrigues, BU	2015	4	8		Jim Montgomery, Maine	1993	4	5		Nathan Gerbe, BC	2007	4	6
	Peter Schneider, ND	2015	6	8		Preston Callander, UNH	2005	4	5		Brett Motherwell, BC *	2007	4	6
	Brady Shaw, UVM	2015	7	8		Ryan Flanigan, MC	2011	4	5		T.J. Tynan, ND	2014	4	6
	Brendan Bradley, UVM	2015	7	8		Kevin Goumas, UNH	2014	5	5					
	Peter Ferraro, Maine	1994	2	8							9 TOURNAMENT SCORI			
	Brady Kramer, PC	1995	3	8							Player, Team	<u>GP</u>		<u>-A-P</u>
	Cal Ingraham, Maine	1993	4	8						1.	Logan Hutsko, BC	5		2-5-7
	Bob LaChance, BU	1996	4	8						2. 3.	Jacob Pritchard, UMass Joel Farabee, BU!	3 3		2-4-6 1-1-5
	Jason Krog, UNH	1997	4	8						٥.	Bobby Trivigno, UMass	3		3-2-5
	Jason Krog, UNH	1999	4	8							Jack Dugan, PC!	3)-5-5
	Darren Haydar, UNH	2002	4	8							Brandon Hawkins, NU	4		3-2-5
	Colin Hemingway, UNH	2002	4	8							Patrick Curry, BU	4	2	2-3-5
	Preston Callander, UNH	2005	4	8							David Cotton, BC	5	3	3-2-5
	David Van der Gulik, BU	2006	4	8							Michael Kim, BC *	5		2-3-5
	Brian Boyle, BC	2007	4	8	* - 0	defenseman					Julius Mattila, BC	5		2-3-5
	Benn Ferriero, BC	2007	4	8	! - r	ookie				11.	Cale Makar, UMass *	3		2-2-4
	Nathan Gerbe, BC	2007	4	8							Josh Wilkins, PC	3		2-2-4
			•	-							Patrick Harper, BU	4		2-2-4
											Chad Krys, BU *	4		1-3-4

HOCKEY EAST TOURNAMENT GOALTENDING RECORDS

GOALS AGAINST AVERAGE (CAREER)

(minimum of 200 minutes played - **bold** denotes active player)

Rk.	Player, School	Years	Min.	GA	GAA
1.	Nick Ellis - PC	2016	232:27	3	0.77
2.	Connor Hellebuyck - UML	2013-14	547:07	10	1.10
3.	Cory Schneider - BC	2004-07	706:19	15	1.27
4.	Jimmy Howard - Maine	2004-05	471:26	12	1.53
5.	Drew Vogler - MC	2016-18	308:22	8	1.56
6.	Jeff Pietrasiak - UNH	2003-06	229:45	6	1.57
7.	Craig Pantano - MC	2018	273:53	8	1.75
8.	John Curry - BU	2005-07	710:51	21	1.77
9.	Matt O'Connor - BU	2011-15	297:30	9	1.82
10.	Chris Terreri - PC	1985-86	436:52	14	1.92

SAVE PERCENTAGE (CAREER)

(minimum of 200 minutes played - **bold** denotes active player)

(nam or zoo minatoo piayoa		3100 001.10	, p.a., c.,	
Rk.	Player, School	Years	Saves	GA	Save%
1.	Nick Ellis - PC	2016	87	3	.967
2.	Connor Hellebuyck, UML	2013-14	256	10	.962
3.	Cory Schneider, BC	2004-07	313	15	.954
4.	Chris Terreri, PC	1985-86	244	14	.946
5.	Rasmus Tirronen, MC	2012-15	222	13	.945
6.	Jeff Pietrasiak, UNH	2003-06	100	6	.943
7.	Drew Vogler, MC	2016-18	132	8	.943
8.	Jimmy Howard, Maine	2004-05	196	12	.942
9.	Kevin Regan, UNH	2005-08	382	24	.941
10.	Danny Tirone, UNH	2015-18	577	37	.940

SAVES (CAREER)

Rk.	Player	Year	Games	Saves
1.	Danny Tirone, UNH	2015-18	19	577
2.	Kieran Millan, BU	2009-12	16	513
3.	Sean Fields, BU	2001-04	14	445
4.	John Muse, BC	2008-11	14	411
5.	Kevin Regan, UNH	2005-08	11	382
6.	Scott Clemmensen, BC	1998-01	16	364
7.	Cal Petersen, ND	2015-17	11	335
8.	Casey DeSmith - UNH	2013-14	11	326
9.	Martin Fillion, UML	1995-98	12	325
10.	Cory Schneider, BC	2005-07	11	313
11.	Jon Gillies, PC	2013-15	10	300

WINS (CAREER)

****	io (OAHEEH)		
Rk.	Player, School	Years	W-L
1.	Scott Clemmensen, BC	1998-01	15-1
2.	John Muse, BC	2008-11	13-1
3.	Cory Schneider, BC	2005-07	10-1
4.	Kieran Millan, BU	2009-12	9-6
5.	Connor Hellebuyck, UML	2012-14	8-1
	Mike Ayers, UNH	2002-04	8-2
	Matt Yeats, Maine	2000-02	8-2
	Ryan Ruck, NU	2016-20	8-2
	Kevin Regan, UNH	2005-08	8-3
	Jake Oettinger, BU	2017-19	8-3
	John Curry, BU	2005-07	8-4
	Joseph Woll, BC	2017-19	8-4
	Sean Fields, BU	2001-04	8-6
	Danny Tirone, UNH	2015-18	8-9

WINNING PERCENTAGE (CAREER)

(minimum of five decisions)

<u>Rk.</u>	Player, School	Year	W-L	<u>Win%</u>
1.	Scott Clemmensen, BC	1998-2001	15-1	.938
2.	John Muse, BC	2008-2011	13-1	.929
3.	Cory Schneider, BC	2005-2007	10-1	.909
4.	Connor Hellebuyck, UML	2013-2014	8-1	.889
5.	Parker Milner, BC	2010-13	7-1	.875
6.	Jake Oettinger, BU	2017-19	6-1	.857
	Cayden Primeau, NU	2018-19	6-1	.857
8.	Tyler Wall, UML	2017-	5-1	.833
9.	Ryan Ruck, NU	2016-20	8-2	.800
	Matt O'Connor, BU	2013-16	4-1	.800
11.	Mike Ayers, UNH	2001-04	6-2	.750

GOAL AGAINST AVERAGE (ONE TOURNAMENT)

(minimum of 100 minutes played)

Rk.	Player, School	Year	GAA
1.	Jimmy Howard, Maine	2004	0.52
2.	Cory Schneider, BC	2005	0.86
3.	Connor Hellebuyck, UML	2013	0.99
4.	Derek Herlofsky, BU	1993	1.00
5.	Matt O'Connor - BU	2015	1.01
6.	Nick Ellis - PC	2016	1.01
7.	Filip Lindberg - UMass	2019	1.05
8.	Gabe Winer, UMass	2004	1.10
9.	Brody Hoffman, UVM	2015	1.12
10.	Daniel Tirone, UNH	2015	1.14

SAVE PERCENTAGE (ONE TOURNAMENT)

(minimum of 100 minutes played)

Rk.	Player, School	Save%
1.	Jimmy Howard, Maine (2004)	.980
2.	Chris Terreri, PC (1985)	.969
3.	Gabe Winer, UMass (2004)	.967
4.	Brody Hoffman, UVM (2015)	.967
5.	Cayden Primeau, NU (2019)	.966
	Connor Hellebuyck, UML (2013)	.966
7.	Cory Schneider, BC (2005)	.964
8.	Kevin Regan, UNH (2007)	.963
9.	Connor Hellebuyck, UML (2014)	.960
10.	John Muse, BC (2008)	.959

SAVES (ONE TOURNAMENT)

Rk.	Player	Year	Games	Saves
1.	Kieran Millan, BU	2012	4	189
	Rasumus Tirronen, MC	2015	4	189
	Danny Tirone, UNH	2017	6	189
4.	Cal Petersen, ND	2015	6	181
5.	Daniel Tirone, UNH	2015	6	171
6.	Joseph Woll, BC	2019	5	164
7.	Kevin Regan, UNH	2007	4	157
8.	Chris Terreri, PC	1985	4	155
9.	Connor Hellebuyck, UML	2014	5	144
10.	John Muse, BC	2008	4	142
11.	Cayden Primeau, NU	2019	4	141
	Sean Fields, BU	2003	4	141
	Sean Maguire, BU	2013	4	141

WINS (ONE TOURNAMENT)

Rk.	Player, School	Year	Wins
1.	Ryan Ruck, NU	2016	6
2.	Cayden Primeau, NU	2019	4
	Jake Oettinger, BU	2018	4
	Tyler Wall, ŪML	2017	4
	Scott Clemmensen, BC	'98, '99, '01	4
	Connor Hellebuyck, UML	2013, '14	4
	Parker Milner, BC	2012	4
	John Muse, BC	2011	4
	Kieran Millan, BU	2009	4
	John Muse, BC	2008	4
	Cory Schneider, BC	2007	4
	John Curry, BU	2006	4
	Matt Yeats, Maine	2000	4
	Dan Dennis, Providence	1996	4
	Chris Terreri, Providence	1985	4
	Daniel Tirone, UNH	2015	4
	Matt O'Connor, BU	2015	4

SAVES (SINGLE GAME)

Rk.	Player, School	Date	Opp.	Rd.	Result	Saves
1.	Cal Petersen, ND	3/6/15	vs. UMass	0	L, 3-4 5OT	87
2.	Steve Mastalerz, UMA	3/6/15	at ND	0	W, 4-3 5OT	75
3.	Kieran Millan, BU	3/11/12	vs. UNH	Q	W, 5-4 2OT	68
4.	Chris Terreri, PC	3/16/85	vs. BC	F	W, 2-1 2OT	65
5.	Jimmy Howard, ME	3/19/04	vs. UMass	F	W, 2-1 3OT	63
	Rasmus Tirronen, MC	3/7/15	at NU	0	W, 2-1 2OT	63
7.	Kevin Regan, UNH	3/21/08	vs. BC	S	L, 4-5 30T	62
	Joe Exter, MC	3/9/02	at UNH	Q	L, 4-5 OT	62
9.	Tyler Sims, PC	3/10/06	at UNH	Q	L, 1-2 20T	59
	Gabe Winer, UMass	3/19/04	vs. Maine	F	L, 1-2 30T	59
11.	Kevin Boyle, UML	3/18/16	vs. PC	S	W, 2-1 3OT	58
12.	Brian Regan, UMass	3/7/97	at UNH	Q	L, 1-5	55
13.	Tyler Sims, PC	3/11/05	at BU	Q	W, 4-1	51
14.	Jeff Levy, UNH	3/8/92	NU	Q	W, 4-2	50
	Brian Foster, UNH	3/14/10		Q	L, 0-1	50
	Casey DeSmith, UNH	3/11/12	at BU	Q	L, 4-5 20T	50
	Rasmus Tirronen	3/14/15	at BU	Q	L, 0-5	50

HOCKEY EAST TOURNAMENT TEAM RECORDS

MISCELLANEOUS

Consecutive wins

12 - Boston College (2010-2013)

11 - Boston College (1998-2000)

10 - Boston College (2007-2009)

9 - Boston University (1994-1996)

9 - New Hampshire (2002-2004)

Consecutive losses

14 - Merrimack (1998-2010)

10 - Merrimack (1990-1997)

10 - UMass Lowell (2002-2008)

9 - UMass (1995-2000)

9 - UConn (2015-21)

8 - Boston College (1992-1996)

8 - Providence (2005-2008)

8 - UConn (2015-2018)

Most shots-on-goal by one team in one game -

Open: 91; UMass (3/6/15 at ND, 5OT)

in regulation time: 50; Merrimack (3/4/16 vs. UNH)

Qtrs: 72; New Hampshire (3/11/12 vs. BU - 2OT)

in regulation time: 60; UNH (3/7/97 vs. UMass)³ Semis: 67; Boston College (3/21/08 vs. UNH - 3OT)

in regulation time: 50; Maine (3/17/95 vs. PC)

Final: 66; Boston College (3/16/85 vs. PC - 2OT)

in regulation time: 47; BC (3/11/89 vs. Maine)

47; BC (3/17/01 vs. PC)

Most shots-on-goal by both teams in one game -

Open: 169; at Notre Dame 91, UMass 78 (3/6/15 - 5OT)

in regulation time: 79; at BU 43, UMass 36 (3/5/16)

Qtrs: 127; at Boston U. 55, New Hampshire 72 (3/11/12 - 2OT)

in regulation time: 92; at UNH 58, MC 34 (3/9/02) Semis: 116; Boston College 67, UNH 49 (3/21/03 - 3OT)

in regulation time: 82; BC 45, Lowell 37 (3/15/85)

Final: 125; Massachusetts 64, Maine 61 (3/19/04 - 3OT)

in regulation time: 83; BC 43, BU 40 (3/15/86)

Fewest shots-on-goal by one team in one game -

Open: 19; UConn (3/6/15 at UNH)

Qtrs: 10; Boston University (3/11/04 at BC)

Semis: 16; Providence (3/14/86 vs. BU) 16; Vermont (3/21/08 vs. BU)

10, Verificial (3/21/06 VS. DO)

Final: 15; Providence (3/17/01 vs. BC)

Fewest shots-on-goal by both teams in one game -

Open: 51; at Vermont 23, Maine 28 (3/7/15)

Qtrs: 40; at Boston College 30, Boston University 10 (3/11/04)

40; UMass Lowell 21, Maine 19 (3/12/10)

Semis: 42; Vermont 16, Boston University 26 (3/21/08)

Final: 46; Boston College 27, Maine 19 (3/21/98)

Most shots-on-goal by one team in one period -

Open: 21; Maine (3/3/18 vs. UNH)

Qtrs: 24; New Hampshire (3/9/02 vs. MC) Semis: 24; Boston College (3/21/08 vs. UNH)

Final: 22: Boston College (3/21/08 vs. CNR

Most shots-on-goal by both teams in one period -

Open: 35; Massachusetts 18, at Boston Univ. 13 (3/5/16)

Qtrs: 37; New Hampshire 21, Boston Univ. 16 (3/11/12)

Semis: 32; Boston College 24, New Hampshire 8 (3/21/08) Final: 32; Boston College 19, New Hampshire 13 (3/17/07)

Fewest shots-on-goal by one team in one full period —

Open: 3; Massachusetts (3/8/15 at ND)

3; UConn (3/7/15 at UNH)

Semis:

Final:

Qtrs: 1; Massachusetts (3/7/03 at Maine)

1; Boston College (3/15/08 vs. PC)

1; New Hampshire (3/11/17 at UML)

2; Northeastern (3/15/87 vs. BC)

2; UMass Lowell (3/16/01 vs. BC)

2; Boston College (3/19/10 vs. UVM)

2; UMass Lowell (3/18/17 vs. BC)

3; Maine (3/21/98 vs. BC)

Fewest shots-on-goal by both teams in one full period -

Open: 10; at ND 7, Massachusetts 3 (3/8/15)

Qtrs: 6; New Hampshire 1, UMass Lowell 5 (3/11/17)

Semis: 9; Maine 5, UMass Lowell 4 (3/20/98)

Final: 13; Boston College 7, New Hampshire 6 (3/20/99)

13; Northeastern 8, UMass Lowell 5 (3/19/16)

PENALTIES

Most penalties by all teams in one tournament -

227; 1993

Most penalty minutes by all teams in one tournament -

526: 1993

Most penalties by one team in one tournament -

43; Maine (1993)

Most penalty minutes by one team in one tournament -

138; Merrimack (2012)

Most penalties by one team in one game -

Open: 10; Merrimack (3/6/15 at NU)
Qtrs: 26; Merrimack (3/10/12 at Maine)
Semis: 17; Providence (3/9/88 at Maine)

Final: 13; Maine (3/10/91 vs. BU)

13; Boston University (3/20/93 vs. Maine)

Most penalty minutes by one team in one game -

Open: 41; Vermont (3/1/18 at UMass)
Qtrs: 98; Merrimack (3/10/12 vs. Maine)

Semis: 44; Lowell (3/10/88 at NU)

Qtrs:

Final: 34; Maine (3/10/91 vs. BU)

34; Boston University (3/20/93 vs. Maine)

Most penalty minutes by one player in one game -

Open: 15, Hampus Gustafsson, MC (3/6/15 at NU) Robbie Hennessey, PC (3/4/17 vs. UMass)

Jarrid Privitera, UVM (3/1/18 at UMass) 32; Patrick Eaves, BC (3/7/03 vs. MC)

Semis: 16, Brendan Buckley, BC (3/20/98 vs. MC) Final: 14; Eric Fenton, Maine (3/20/03 vs. BU)

14; Joe Sacco, BU (3/20/93 vs. Maine)

14; Matt Martin, Maine (3/10/91 vs. BÚ)

Most penalties by both teams in one game -

Open: 16; UNH (7/14) at Maine (9/29) (3/3/18) Qtrs: 50: Merrimack at Maine (3/10/12) Semis: 32; Providence at Maine (3/9/88)

Final: 24; Maine and Boston University (3/10/91)

24; Maine and Boston University (3/20/93)

Most penalty minutes by both teams in one game -

Open: 43; UNH (7/14) at Maine (9/29) (3/3/18) Qtrs: 184; Merrimack at Maine (3/10/12)

Semis: 71; Boston College vs. Boston University (3/17/17)

68; Lowell at Northeastern (3/10/88)

Final: 64; Maine and Boston University (3/20/93)

Most penalties by one team in one period -

Open: 5; UConn (3/7/15 at UNH)
Qtrs: 20; Merrimack (3/7/03 at BC)
Semis: 10; Providence (3/9/88 at Maine)

Final: 9; three times

Last by Maine and Boston University (3/20/93)

Most penalty minutes by one team in one period -

Open: 22; Vermont (3/1/18 at UMass) Qtrs: 81; Merrimack (3/7/03 at BC)

Semis: 41; Boston University (3/17/17 vs. BC)

30; Lowell (3/10/88 at NU)

30; Boston College (3/17/17 vs. BU)

Final: 26; Maine (3/10/91 vs. BU)

Most penalties by both teams in one period -

Open: 7; several, most recent UNH at ME (3/3/18) Qtrs: 36; Merrimack at Boston College (3/7/03) Semis: 16; Providence at Maine (3/9/88)

Final: 18; Maine and Boston University (3/20/93)

Most penalty minutes by both teams in one period -

Open: 24; Vermont at Massachusetts (3/1/18) Qtrs: 146; Merrimack at Boston College (3/7/03)

Semis: 71; Boston College and Boston University (3/17/17)

40; Maine and Boston College (3/20/98) Final: 48; Maine and Boston University (3/20/93)

HOCKEY EAST TOURNAMENT MISCELLANEOUS RECORDS

TEAM RAPID FIRE

Quickest two goals by one team -

0:12; Vermont (3/4/17 vs. Maine)

Qtrs: 0:08; Boston University (3/9/96 vs. UMass) 0:10; Massachusetts (3/14/03 vs. UNH) Semis: 0:10; New Hampshire (3/20/99 vs. BC) Final:

Quickest two goals by both teams -

0:12; Vermont (3/4/17 vs. Maine)

Qtrs: 0:08; Boston University 2, Massachusetts 0 (3/9/96)

Semis: 0:06; Maine 1, UMass Lowell 1 (3/20/98)

Final: 0:10; New Hampshire 2, Boston College 0 (3/20/99)

Quickest three goals by one team -

Open: 2:06: Northeastern (3/5/16 vs. Maine) Qtrs: 1:01; Maine (3/3/90 vs. Lowell)

0:44; Boston University (3/20/09 vs. UNH) Semis: Final: 4:47; Boston College (3/17/01 vs. PC)

Quickest three goals by both teams -

1:21; New Hampshire 2, at Maine 1 (3/10/21) Open: 0:48; at Boston University 2, Northeastern 1 (3/8/97) Qtrs: 1:29; Boston University 3, New Hampshire 0 (3/17/06) Semis: Final: 1:48; Boston College 2, Merrimack 1 (3/19/11)

Quickest four goals by one team -

22:03; Maine (3/3/18 vs. UNH) Open: 3:06; Providence (3/12/99 vs. BU) Qtrs: Semis:

2:54; Boston University (3/17/06 vs. UNH) Final: 7:50; Boston University (3/15/86 vs. BC)

Quickest four goals by both teams -

6:20; UMass 4 at Notre Dame 2 (3/6/15) Open: Otrs: 2:40; at Maine 2, New Hampshire 2 (3/8/96)

Semis: 2:54; Boston University 4, New Hampshire 0 (3/17/06)

Final: 4:11; Boston College 2, Maine 2 (3/20/10)

Quickest five goals by one team -

42:29; Vermont (3/3/17 vs. Maine) Open: 4:56; Providence (3/12/99 vs. BU) Qtrs: 10:40; Providence (3/17/95 vs. Maine) Semis: 16:41; Boston University (3/15/86 vs. BC) Final:

Quickest five goals by both teams -

7:51; New Hampshire 3, at Maine 2 (3/10/21) Open: 3:42; UMass Lowell 3, at Providence 2 (3/8/97) Semis: 6:14; Maine 3, UMass Lowell 2 (3/20/98) 9:38; New Hampshire 3, Boston College 2 (3/20/99) Final:

INDIVIDUAL RAPID FIRE

Fastest goal from the start of a game -

0:48; Thomas DiPauli, ND (3/8/15 vs. UMA) Qtrs: 0:08; Austin Cangelosi, BC (3/10/17 vs. UVM) Semis: 0:13; Mario Thyer, Maine (3/9/88 vs. PC)

0:15; Miles Wood, Boston College (3/18/16 vs. NU)

0:34; Rico Rossi, NU (3/14/88 vs. Maine) Final:

Fastest goal from the start of a period -

0:12; Cory Thomas, UVM (3/2/18 at UMass) Open: 0:08; Austin Cangelosi, BC (3/10/17 vs. UVM) Qtrs: 0:08; Dave Buda, NU (3/15/87 vs. BC) Semis: 0:18; Oliver Wahlstrom, BC (3/23/19 vs. NU) Final: 0:27; Tim Sweeney, BC (3/11/89 vs. Maine)

Quickest two goals -

2:03; John Stevens, NU (3/4/17 vs. UConn) Open: Qtrs: 0:30; Brian Gionta, BC (3/10/01 vs. MC) 1:41; Brian Collins, BU (3/15/02 vs. Maine) Semis: Final: 3:34; Kent Salfi, Maine (3/14/92 vs. UNH)

Quickest three goals -

Open:

5:10; Andy Heinze, MC (3/4/90 vs. BC) Otrs:

Semis: 23:21; David Van der Gulik, BU (3/17/06 vs. UNH) Final: 22:50; Peter Marshall, BU (3/15/86 vs. BC)

LONGEST GAMES

1. 151:42; UMass 4 at Notre Dame 3 (3/6/15 - 5OT) Open:

2. 95:42; Merrimack 2 at Northeastern 1 (3/7/15 - 2OT)

3. 79:56; UMass 3 vs. Vermont 2 (3/1/18 - OT)

4. 78:01; Merrimack 2 at UMass Lowell 1 (3/2/18 - OT)

5. 76:05; at Vermont 3, Maine 2 (3/8/15 - OT)

Otrs: 1. 96:26; Providence 4, Boston University 3 (3/11/01 - 2OT)

94:18; (New Hampshire 2, Providence 1 (3/10/06 - 2OT) 3. 90:28; (New Hampshire 6, Boston College 5 (3/12/94 - 2OT)

4. 88:34 (Maine 3, New Hampshire 2 (3/13/98 - 2OT)

5. 86:42 (Boston U. 5, New Hampshire 4 (3/11/12 - 2OT)

Semis: 1. 112:27; UMass Lowell 2, Providence 1 (3/18/16 - 3OT)

2. 100:43; Boston College 5, UNH 4 (3/21/08 - 3OT) 3. 89:09; Boston College 2, Maine 1 (3/18/05 - 2OT) 4. 85:00; Boston U 6, Boston College 5, (3/14/03 - 2OT)

5. 81:30; New Hampshire 3, Massachusetts 2 (3/16/07 - 2OT)

1. 109:27; Maine 2, Massachusetts 1 (3/20/04 - 3OT) 2. 77:50; Providence 2, Boston College 1 (3/16/85 - 2OT)

3. 74:22; Boston U. 2, Boston College 1 (3/18/06 - OT) 4. 71:43; New Hampshire 1, Boston U. (3/15/03 - OT)

5. 66:58; Boston College 5, New Hampshire 4 (3/20/99 - OT)

Overall: 1. 151:42; UMass 4 at Notre Dame 3 (3/6/15 - 5OT)

2. 112:27; UMass Lowell 2, Providence 1 (3/18/16 - 3OT) Semis 3. 109:27; Maine 2, Massachusetts 1 (3/20/04 - 3OT) Finals

4. 100:43; Boston College 5, UNH 4 (3/21/08 - 3OT) Semis

5. 96:26; Providence 4, Boston U. 3 (3/11/01 - 2OT) Qtrs

Longest scoreless from start of game -

51:02; UConn vs. New Hampshire (3/7/15) Open: Qtrs: 75:52; Vermont vs. New Hampshire (3/14/10) Semis: 47:09; Maine vs. Boston University (3/19/04)

Final: 71:43; Boston University vs. New Hampshire (3/15/03)

THE LAST TIME

Final:

A player scored four goals: Four times

Quarterfinals: Jason Krog, UNH, 3/13/99 vs. Merrimack

Marty McInnis, BC, 3/5/90 vs. Merrimack (5 goals) Joe Sacco, BU, 3/3/90 vs. Northeastern (5 goals) Martin Robitaille, Maine, 3/3/90 vs. Lowell

A rookie had a hat trick: Five times

Open:

Quarterfinals: Peter Ferraro, Maine, 3/14/93 vs. Northeastern

> Mario Thyer, Maine, 3/9/88 vs. Providence Jon Morris, Lowell, 3/9/85 at New Hampshire

Semifinals: Chuck Kobasew, BC, 3/16/01 vs. UMass Lowell

Consolation: Eric Boguniecki, UNH, 3/19/94 vs. Northeastern

A team scored 10 goals: Three times

Open:

Quarterfinals: Maine, 16 (3/3/90 vs. Lowell)

Boston University, 14 (3/9/96 vs. UMass)

Semifinals: Maine, 11 (3/9/88 vs. Providence)

Final:

Hockey East Tournament Records

TEAM SCORING

Most goals by one team in one tournament

30; Boston University (1996)

Most goals per game by one team in one tournament

7.50; Boston University (1996)

Fewest goals allowed per game by one team in one tournament

1.00; Maine (2004)

UMass Lowell (2013)

Most goals by one team in one game

Open: 7; Notre Dame (3/8/15 vs. UMass) Qtrs: 16; Maine (3/3/90 vs. Lowell) Semis: 11; Maine (3/9/88 vs. PC)

Final: 9; Boston University (3/15/86 vs. BC)

Most goals by both teams in one game

Open: 9; Boston University 5, UMass 4 (3/5/16) Qtrs: 16; Maine 16, Lowell 0 (3/3/90) Semis: 13: Maine 11. Providence 2 (3/9/88)

Final: 13; Boston University 9, Boston College 4 (3/15/86)

13; Boston College 7, Maine 6 (OT) (3/20/10)

Most goals by one team in one period

Open: 5; Notre Dame (3/8/15 vs. Massachusetts)

Qtrs: 7; Maine (3/3/90 vs. Lowell)

7; Providence (3/12/99 vs. BU)

Semis: 6; Boston College (3/15/87 vs. NU) Final: 5; Boston University (3/15/86 vs. BC)

Most goals by both teams in one period

Open: 5; Notre Dame 2, Massachusetts 3 (3/6/15)

Qtrs: 7; several times

[Last known by BU and Providence (3/12/99)]

Semis: 6; several times

Last by Maine and UMass Lowell (3/20/98)

Final: 6; Boston College and Maine (3/11/90)

Most consecutive goals by one team

Open: 7; Notre Dame 7, Massachusetts 0 (3/8/15)

Qtrs: 16; Maine (3/3/90 vs. Lowell)
Semis: 7; Boston College (3/15/87 vs. NU)
Final: 5; Boston University (3/15/86 vs. BC)

Greatest goal differential in one game

Open: 7; Notre Dame 7, Massachusetts 0 (3/8/15)

Qtrs: 16; Maine 16, Lowell 0 (3/3/90) Semis: 9; Maine 11, Providence 2 (3/9/88)

Final: 5; Boston University 9, Boston College 4 (3/15/86)

INDIVIDUAL RECORDS BY GAME/PERIOD

Most points in one game

Open: 4; twice by Boston University (3/5/16 vs. UMass)
Danny O'Regan (2g, 2a), Charlie McAvoy (4a)
John Stevens, NU (2g, 2a, 3/4/17 vs. UConn)

Qtrs: 5; several times

[Last known by Chris Kelleher, BU (3/14/98 vs. MC)]

Twice by Peter Ferraro, Maine (3/14/93 vs. NU and 3/11/94 at BU)

Semis: 5; Mario Thyer, Maine (3/9/88 vs. PC)

5; Brady Kramer, PC (3/17/95 vs. Maine)

Final: 4; Matt Lombardi, BC (3/20/10 vs. Maine)

Most points in one period

Open: 3; Charlie McAvoy, BU (3/5/16 vs. UMass)
Qtrs: 4; Martin Robitaille, Maine (3/3/90 vs. Lowell)
Semis: 4; Brady Kramer, PC (3/17/95 vs. Maine)
4; Chad Quenneville, PC (3/17/95 vs. Maine)
Final: 3; Brandon Hawkins, NU (3/23/19 vs. BC)

Most goals in one game

Open: 2; several times

Last by Cedrix LeCroix, ME (3/2/18 vs. UNH)

Qtrs: 5; Joe Sacco, BU (3/3/90 vs. NU)

5; Marty McInnis, BC (3/5/90 vs. MC)

Semis: 3; several times

Last by David Van der Gulik, BU (3/17/06 vs. UNH)

Final: 3; Peter Marshall, BU (3/15/86 vs. BC)

3; Matt Lombardi, BC (3/20/10 vs. Maine)

Most goals in one period

Open: 2; several times

Last by Cedrix LeCroix, ME (3/2/18 vs. UNH) 4; Martin Robitaille, Maine (3/3/90 vs. Lowell)

Semis: 2; several times

Qtrs:

Last by Kevin Goumas, UNH (2/21/14 vs. Notre Dame)

Final: 2; several times

Last by Brandon Hawkins, NU (3/23/19 vs. BC)

Most assists in one game

Open: 4; Charlie McAvoy, BU (3/5/16 vs. UMass)

Qtrs: 4: several times

[Last known by Brett Motherwell, BC (3/9/07 vs. NU)]

Semis: 3; several times

Last by Nathan Gerbe, BC (3/21/08 vs. UNH) Final: 3; Jayme Filipowicz, UNH (3/20/99 vs. BC)

3; Joseph Pendenza, UML (3/22/14 vs. UNH)

Most assists in one period

Open: 3; Charlie McAvoy, BU (3/5/16 vs. UMass)

Qtrs: 3; several times

[Last by Andrew Oglevie, ND (3/11/17 vs. PC)] Semis: 3; Chad Quenneville, PC (3/17/95 vs. Maine)

3; Nathan Gerbe, BC (3/21/08 vs. UNH)

Final: 2; several times

last by Logan Hutsko, BC (3/23/19 vs. NU)

Most saves in one period

Open: 19; Several - Last by Danny Tirone, UNH (3/3/18 at ME)

Qtrs: 21; Brian Regan, UMA (3/7/97 at UNH)

21; Joe Exter, MC (3/9/02 at UNH)

Semis: 23; Scott Clemmensen, BC (3/16/01 vs. UML) Final: 21; Nolan Schaefer, PC (3/17/01 vs. BC)

Hockey East Tournament Records

SPECIAL TEAMS

Best power play percentage by one team in one tournament

(minimum of 10 opportunities) 61.5 (8 for 13); Maine (1994)

Best penalty-killing by one team in one tournament

16 for 16; Northeastern (1988) 11 for 11; Boston University (2017) 10 for 10; Massachusetts (2019)

Most power play goals by one team in one tournament

11; Maine (1990) 11; Maine (1993)

11; Boston University (1996)

Most short-handed goals by one team in one tournament

5; Boston University (1996)

4; Boston College (2017)

Most short-handed goals by all teams in one tournament

10: 1996

Most power play attempts by one team in one game

Open: 8; Northeastern (3/6/15 vs. Merrimack)

Qtrs: 11; Maine (3/3/90 vs. Lowell)

Semis: 12; New Hampshire (3/18/94 vs. UML)

Final: 7; Maine (3/10/91 vs. BU)

7; Maine (3/14/92 vs. UNH) 7; UMass Lowell (3/21/09 vs. BU)

Most power play goals by one team in one game

Open: 4; Northeastern (3/4/17 vs. UConn)
Qtrs: 8; Maine (3/3/90 vs. Lowell)
Semis: 6; Maine (3/9/88 vs. PC)

Final: 3; Providence (3/16/96 vs. Maine)

Best penalty-killing by one team in one game

Open: 7 for 7; Vermont (3/8/15 vs Maine)
Qtrs: 9 for 9; Providence (3/9/02 at BU)
Semis: 7 for 7; Northeastern (3/10/88 vs. Lowell)
Final: 7 for 7; New Hampshire (3/14/92 vs. Maine)
7 for 7; Boston University (3/21/09 vs. UML)

Most short-handed goals by one team in one game

Open: 1; Merrimack (3/6/15 vs NU, OT GWG)

Massachusetts (3/7/15 vs ND)

Qtrs: 3; Boston University (3/9/96 vs. UMass)

Semis: 2; several times

Last by Merrimack (3/18/11 vs. UNH)

Final: 1; several times

Last by Boston College (3/17/01 vs. PC)

Most power play goals BY ONE PLAYER in one game -

Open: 2; John Stevens, NU (3/4/17 vs. UConn)
Qtrs: 3; Martin Robitaille, Maine (3/3/90 vs. Lowell)

3; Albie O'Connell, BU (3/14/98)

Semis: 2; David Tomlinson, BU (3/8/91 vs. PC)

2; Blake Bellefeuille, BC (3/19/99 vs. Maine) 2; Chuck Kobasew, BC (3/16/01 vs. UML) 2; Jacob Micflikier, UNH (3/17/06 vs. BU)

2: Danny O'Regan, BU (3/22/13 vs. BC)

Final: 2; Joe Hulbig, PC (3/16/96 vs. Maine)

HOCKEY EAST IN THE NCAA TOURNAMENT

Teams Chosen By Conference (1985-2020*)

Hockey East Association	115
Western Collegiate Hockey Association	109
Central Collegiate Hockey Association	90
ECAC Hockey	81
National Collegiate Hockey Conference	23
Atlantic Hockey	17
Big Ten	13
Other Conferences and Independents	34



Hockey East Appearances in the NCAA Tournament (1985 - 2019)

School	App.	Last	Frozen 4	Runner-up	Titles	Record
Boston College	23	2016	14	5	4 ('01, '08, '10, '12)	43-24-0
Boston University	21	2018	9	4	2 (1995, 2009)	28-23-0
UConn	0		0	0	0	0-0-0
Maine	18	2012	11	3	2 (1993, 1999)	30-20-0
Massachusetts	2	2007	1	0	0	4-1-0
UMass Lowell	8	2017	1	0	0	8-8-1
Merrimack	1	2011	0	0	0	0-1-0
New Hampshire	18	2013	4	2	0	14-18-0
Northeastern	6	2018	0	0	0	1-6-0
Notre Dame	3	2017	1	0	0	2-2-0
Providence	11	2018	3	1	1 (2015)	14-14-0
Vermont	3	2014	1	0	0	2-3-0
Total Hockey East	115	2019	45	14	9	146-120-1

Hockey East Programs

All-Time in the Division-I NCAA Tournament (1948 - 2019)

School	App.	Last	Frozen 4	Runner-up	Titles	Record
Boston College	35	2016	25	6	5 ('49, '01, '08, '10, '12)	49-41-0
Boston University	36	2018	22	6	5 ('71, '72, '78, '95, '09)	43-37-0
UConn	0		0	0	0	0-0-0
Maine	18	2012	11	3	2 ('93, '99)	30-20-0
Massachusetts	2	2007	1	0	0	4-1-0
UMass Lowell	8	2017	1	0	0	8-8-1
Merrimack	2	2011	0	0	0	2-3-0
New Hampshire	22	2013	7	2	0	15-25-0
Northeastern	7	2018	1	0	0	3-7-1
Providence	15	2018	5	1	1 (2015)	17-20-0
Vermont	6	2014	2	0	0	3-7-0
Totals	160	2019	78	19	13	182-177-2

HOCKEY EAST IN THE NCAA TOURNAMENT

By the Numbers

Seasons: 36

NCAA Bids: 115 (3.28 per year)

Championships: 9

1993 - University of Maine 1995 - Boston University 1999 - University of Maine 2001 - Boston College 2008 - Boston College 2009 - Boston University 2010 - Boston College 2012 - Boston College 2015 - Providence College

Runners-up: 14

Total number of Frozen Four representatives: 45

Overall Record: 146-120-1 First Round: 57-42-1 Second Round: 54-43 Semifinals: 24-19

Championship Game: 9-14 Consolation Game: 1-2

Hockey East Regular Season Champions (41 Total):

(title was shared in 94-95, 96-97, 02-03, 15-16, 16-17 three ways)

- Overall Record in NCAA Tournament: 61-37
- 20 qualified for the Frozen Four
- 12 advanced to the NCAA Championship Game
- Five won the NCAA title

Hockey East Tournament Champions (35 Total):

- Overall Record in NCAA Tournament: 65-31
- 22 qualified for the Frozen Four
- 17 advanced to the NCAA Championship Game
- · Seven won the NCAA title

Hockey East Combined Champions (17 Total):

(won both regular season and tournament)

- Overall Record in NCAA Tournament: 36-14
- 12 qualified for the Frozen Four
- · Nine advanced to the NCAA Championship Game
- Five won the NCAA title

Regionals

• Since regional tournament play began in 1992, 33 of the 54 teams that have advanced to the Frozen Four from the eastern regional tournaments have been from Hockey East. Seventeen Hockey East teams have been sent to the western regionals in the same span, but only two of those have advanced to the Frozen Four.

Frozen Four

• Over the last 21 seasons, Hockey East has boasted 28 of the 84 Frozen Four qualifiers, the most of any conference. By comparison:


Hockey East: 28 WCHA: 19 CCHA: 15 NCHC: 10 ECACH: 8 Big Ten: 4

• At least two Hockey East teams have qualified for the Frozen Four in 14 of the conference's 35 seasons, dominating the competition in that span. By comparison:

Hockey East: 14 times WCHA: Six times CCHA: Six times NCHC: Four times ECACH: Two times Big Ten: One time

Championship Game

- At least one Hockey East team has appeared in the National Championship Game in 19 of the last 29 years. Hockey East was represented by at least one team in the NCAA championship game in each of eight straight years from 1997 to 2004. That is the most consecutive appearances in the title game by any conference since the inception of Hockey East in 1984-85. Hockey East has boasted 22 of the 48 teams that have advanced to the championship game since 1993.
- On three occasions (1995,1999, 2015) the NCAA championship game featured two Hockey East squads. The only three other occurrences of this since the inception of Hockey East in 1984-85 were once each by the WCHA (2005) and ECAC (2013) and NCHC (2017).
- A Hockey East team has won the NCAA championship game in five of the last 11 seasons.



1992-93 Maine Black Bears

Nο	Player	CLI	os.	Hometown
1	Mike Dunham	Jr.	G	Endwell, N.Y.
2	Andy Silverman	So.	D	Beverly, Mass.
3	Matt Martin	Jr.	D	Hamden, Conn.
4	Chris Imes	Jr.	D	Birchdale, Minn.
5	Jack Rodrigue	So.	D	Nashua, N.H.
6	Jason Weinrich	Jr.	D	Gardiner, Maine
9	Paul Kariya	Fr.	F	No. Vancouver, B.C.
10	Mike Latendresse	So.	F	Montreal, Que.
11	Dan Murphy	Sr.	D	Hamden, Conn.
12	Wayne Conlan	So.	F	West Haven, Conn.
13	Dave MacIsaac	So.	D	Arlington, Mass.
14	Dave LaCouture	Sr.	F	Natick, Mass.
15	Peter Ferraro	Fr.	F	Sound Beach, N.Y.
16	Patrice Tardif	Jr.	F	St. Methode, Que.
17	Chris Ferraro	Fr.	F	Sound Beach, N.Y.
18	Eric Fenton	Sr.	F	So. Portland, Maine
19	Jim Montgomery (0	C)Sr.	F	Montreal, Que.
20	Brad Purdie	Fr.	F	Ormeaux, Que.
22	Kent Salfi	Sr.	F	Clifton Park, N.Y.
24	Lee Saunders	Jr.	D	Fernie, B.C.
25	Justin Tomberlin	Jr.	F	Coleraine, Minn.
26	Chuck Texiera	Jr.	F	Easton, Mass.
27	Martin Mercier	Sr.	F	Lachine, Que.
30	Garth Snow	Sr.	G	Wrentham, Mass.
31	Cal Ingraham	Jr.	F	Georgetown, Mass.
33	Greg Hirsch	Fr.	G	Chelmsford, Mass.
36	Jamie Thompson	Fr.	F	Wayland, Mass.

Head Coach: Assistant Coaches: Shawn Walsh Red Gendron Grant Standbrook

1993 NCAA Championship Game

April 3, 1993 • Bradley Center • Milwaukee, Wis.

	<u>1</u>	2	3	<u> </u>
Maine	2	0	3	5
Lake Superior State	1	3	0	4

First Period:

Maine – Patrice Tardif (Latendresse), 0:03 Maine – Chris Ferraro (Imes, P. Ferraro), 7:10 LSSU – Mike Bachusz (Angelelli, Ness), 17:02

Second Period:

LSSU – Clayton Beddoes (unassisted), 7:01 (PP)

LSSU – John Hendry (Beddoes), 15:46 LSSU – Wayne Strachan (Hullett), 18:42

Third Period:


Maine – Jim Montgomery (Kariya), 4:19 Maine – Jim Montgomery (Imes, Kariya), 7:40 Maine – Jim Montgomery (Kariya), 8:54 (PP)

Shots on Goal: Saves:

Maine – 11-10-8 – 29 Maine – Dunham 12, Snow 8 LSSU – 6-10-8 – 24 LSSU – Blaine Lacher 24

Penalties: Maine 5-10; LSSU 6-12 Power Plays: Maine 1 for 3; LSSU 1 for 2

Most Outstanding Player: Jim Montgomery (Maine)



1994-95 Boston University Terriers

No	. Player	CI. F	os.	Hometown
2	Kaj Linna	Sr.	D	Helsinki, Finland
3	Chris O'Sullivan	So.	F	Dorchester, Mass.
4	Chris Kelleher	Fr.	D	Dedham, Mass.
5	Doug Wood	Jr.	D	Sudbury, Mass.
7	Rich Brennan	Sr.	D	Guilderland, N.Y.
8	Bill Pierce	So.	F	Burlington, Mass.
9	Shawn Bates	So.	F	Medford, Mass.
10	Peter Donatelli	Fr.	F	No. Providence, R.I.
11	Bob Lachance	Jr.	F	Bristol, Conn.
12	Mike Grier	So.	F	Holliston, Mass.
14	John Hynes	Fr.	F	Warwick, R.I.
15	Mike Sylvia	Fr.	F	Newton, Mass.
16	Kenny Rausch	Sr.	F	Danbury, Conn.
17	Jay Pandolfo	Jr.	F	Burlington, Mass.
18	Chris Drury	Fr.	F	Fairfield, Conn.
19	Steve Thornton	Sr.	F	Gloucester, Ont.
20	Jeff Kealty	Fr.	D	Framingham, Mass.
21	Mike Prendergast	Sr.	F	So. Boston, Mass.
22	Matt Wright	So.	F	Belmont, Mass.
24	Jacques Joubert (C)	Sr.	F	South Bend, Ind.
26	Jon Coleman	So.	D	Canton, Mass.
27	Shane Johnson	So.	D	Brandon, Man.
30	Tom Noble	Fr.	G	Hanover, Mass.
35	Derek Herlofsky	Sr.	G	Minneapolis, Minn.

Head Coach:
Assistant Coaches:

Jack Parker Bill Berglund Mike Eruzione Blaise MacDonald

1995 NCAA Championship Game

April 1, 1995 • Providence Civic Center • Providence, R.I.

	1	2	3	F
Boston University	1	2	3	6
Maine	0	1	1	2

First Period:

BU – Steve Thornton (unassisted), 14:57 (PP)

Second Period:

BU – Chris O'Sullivan (Thornton, Grier), 7:27 BU – Jacques Joubert (Linna, Prendergast), 9:15 (PP) Maine – Tim Lovell (Frenette, Thompson), 14:51

Third Period:

Maine - Trevor Roenick (Rodrigue, Tory), 0:31 (PP)

BU - Mike Sylvia (Bates, Pandolfo), 5:23

BU - Chris O'Sullivan (Brennan, Grier), 8:30 (PP)

BU – Bob Lachance (Thornton), 18:47 (SH)

Shots on Goal: Saves:

BU – 11-14-14 – 39 BU – Tom Noble 21 Maine – 9-5-9 – 23 Maine – Blair Allison 33

Penalties: BU 10-20; Maine 6-12 Power Plays: BU 3 for 4; Maine 1 for 8

Most Outstanding Player: Chris O'Sullivan (BU)



1998-99 Maine Black Bears

No.	Player	CI.	Pos.	<u>Hometown</u>
2	Eric Turgeon	Fr.	D	Augusta, Maine
3	Doug Janik	Fr.	D	Agawam, Mass.
4	Peter Metcalf	Fr.	D	Pembroke, Mass.
5	Robert Ek	Jr.	D	Lulea, Sweden
7	Adam Tate	So.	D	Kanata, Ont.
10	Tuomo Jaaskelainen	So.		Helsinki, Finland
11	Jason Vitorino (C)	Sr.	F	Brookline, Mass.
12	Ben Guite	Jr.	F	Montreal, Que.
13	Marcus Gustafsson	Sr.	F	Knivsta, Sweden
15	Niko Dimitrakos	Fr.	F	Somerville, Mass.
16	Dan Kerluke	So.	F	Brampton, Ont.
17	Bobby Stewart (C)	Sr.	F	Ft. McMurray, Alb.
18	Steve Kariya (C)	Sr.	F	No. Vancouver, B.C.
21	Matthias Trattnig	So.		Graz, Austria
24	Jim Leger	Jr.	F	Saugus, Mass.
25	David Cullen (C)	Sr.	D	St. Catharines, Ont.
26	A.J. Begg	Fr.	F	Vancouver, B.C.
27	Ed Wood	Fr.	F	Thompson, Man.
29	Anders Lundback	So.	F	Lulea, Sweden
30	Mike Morrison	Fr.	G	Exeter, N.H.
31	Brendan Walsh	Jr.	F	Dorchester, Mass.
32	Magnus Lundback	So.	F	Lulea, Sweden
33	Alfie Michaud	Jr.	G	Selkirk, Man.
37	Barrett Heisten	Fr.	F	Anchorage, Alaska
39	Cory Larose	So.	F	Campbellton, N.B.

Head Coach: Assistant Coaches:

Shawn Walsh Nate Leaman Gene Reilly Grant Standbrook

1999 NCAA Championship Game

April 3, 1999 • Arrowhead Pond • Anaheim, Calif.

	<u>1_</u>	2	<u>3</u>	<u>OT</u>	<u>_F</u>
Maine	1	1	0	1	3
New Hampshire	0	1	1	0	2

First Period:

Maine – Ben Guite (Vitorino, Kerluke), 15:47 (PP)

Second Period:

Maine –a Niko Dimitrakos (Cullen, Metcalf), 4:10 UNH – Darren Haydar (Souza, Conklin), 15:58

Third Period:

UNH - Mike Souza (Krog, Haydar), 3:33

Overtime:

Maine – Marcus Gustafsson (Larose), 10:50

Shots on Goal: Saves:

Maine – 12-11-7-9 – 36 Maine – Alfie Michaud 46 UNH – 16-19-8-5 – 48 UNH – Ty Conklin 36

Penalties: Maine 8-16; UNH 9-26

Power Plays: Maine 1 for 7; UNH 0 for 7

Most Outstanding Player: Alfie Michaud (Maine)



2000-01 Boston College Eagles

			_	
<u>No.</u>	<u>Player</u>	CI.F	os.	<u>Hometown</u>
1	Tim Kelleher	So.	G	Belmont, Mass.
2	Bobby Allen	Sr.	D	Hull, Mass.
4	Brooks Orpik	Jr.	D	East Amherst, N.Y.
5	Bill Cass	So.	D	Hingham, Mass.
6	Marty Hughes	Sr.	F	Hicksville, N.Y.
7	Rob Scuderi	Sr.	D	Bethpage, N.Y.
8	Anthony D'Arpino	So.	D	Johnston, R.I.
10	Jeff Giuliano	Jr.	F	Nashua, N.H.
11	Krys Kolanos	So.	F	Calgary, Alb.
12	Brian Gionta (C)	Sr.	F	Rochester, N.Y.
13	Tony Voce	Fr.	F	Philadelphia, Pa.
14	Ty Hennes	Fr.	F	Kent, Wash.
15	Ales Dolinar	Jr.	F	East Northport, N.Y.
17	A.J. Walker	So.	F	Faribault, Minn.
18	Mark McLennan	Sr.	F	Kanata, Ont.
19	Chuck Kobasew	Fr.	F	Osoyoos, B.C.
20	Joe Schuman	Fr.	D	Bloomington, Minn.
22	Ben Eaves	Fr.	F	Faribault, Minn.
23	J.D. Forrest	Fr.	D	Auburn, N.Y.
24	Brett Peterson	Fr.	D	Northborough, Mass
25	Justin Dziama	Fr.	F	Natick, Mass.
27	Mike Lephart	Sr.	F	Niskayuna, N.Y.
28	Dan Sullivan	Sr.	D	So. Windsor, Conn.
29	Tom Egan	So.	G	Rye, N.Y.
30	Scott Člemmensen	Sr.	G	Urbandale, Iowa

Head Coach: Assistant Coaches: Jerry York Mike Cavanaugh Jim Logue Scott Paluch

2001 NCAA Championship Game

April 7, 2001 • Pepsi Arena • Albany, NY

	1_	2	3	ОТ	<u>_F</u>
Boston College	0	2	0	1	3
North Dakota	0	0	2	0	2

First Period:

No scoring

Second Period:

BC – Chuck Kobasew (Giuliano), 5:26 (PP) BC – Mike Lephart (Forrest, Allen), 8:50

Third Period:

UND – Tim Skarperud (Roche, Lundbohm), 16:18 (PP) UND – Wes Dorey (Schneekloth, Lundbohm), 19:24

Overtime:

BC - Krys Kolanos (Voce, Kobasew), 4:43

Shots on Goal:	Saves:
BC - 9-12-7-3 - 31	BC – Scott Clemmensen 35
UND - 9-9-16-3 - 37	UND – Karl Goehring 28

Penalties: BC 7-14; UND 7-14

Power Plays: BC 1 for 7; UND 1 for 7

Most Outstanding Player: Chuck Kobasew (BC)



2007-08 Boston College Eagles

No.	Player	CI.	Pos.	<u>Hometown</u>
1	John Muse	Fr.	G	East Falmouth, Mass.
2	Anthony Aiello	Jr.	D	Braintree, Mass.
4	Mike Brennan (C	S)Sr.	D	Smithtown, N.Y.
5	Tim Filangieri	Jr.	D	Islip Terrace, N.Y.
6	Tim Kunes	Jr.	D	Huntington, N.Y.
7	Carl Sneep	So.	D	Nisswa, Minn.
9	Nathan Gerbe	Jr.	F	Oxford, Mich.
10	Ryan Hayes	Fr.	F	Syracuse, N.Y.
11	Joe Adams	Sr.	F	Wayzata, Minn.
12	Ben Smith	So.	F	Avon, Conn.
13	Pat Gannon	Sr.	F	Arlington, Mass.
14	Matt Greene (A)	Sr.	F	Plymouth, Mass.
15	Joe Whitney	Fr.	F	Reading, Mass.
17	Brian Gibbons	Fr.	F	Braintree, Mass.
18	Kyle Kucharski	Jr.	F	Saugus, Mass.
19	Brock Bradford	Jr.	F	Burnaby, B.C.
20	Joseph Ehiorobo	So.	F	Farmingdale, Maine
21	Benn Ferriero	Jr.	F	Essex, Mass.
22	Dan Bertram (A)	Sr.	F	Calgary, Alb.
24	Matt Lombardi	So.	F	Milton, Mass.
25	Matt Price	So.	F	Milton, Ont.
26	Nick Petrecki	Fr.	D	Clifton Park, N.Y.
27	Andrew Orpik	Jr.	F	East Amherst, N.Y.
28	Corey Griffin	So.	F	Hingham, Mass.
29	Alex Kremer	So.	G	Darien, Conn.
30	Andrew Margolin	Fr.	G	Mahwah, N.J.

Head Coach: Associate Head Coach: Assistant Coaches: Jerry York Mike Cavanaugh Greg Brown Jim Logue

2008 NCAA Championship Game

April 12, 2008 • Pepsi Center • Denver, Colo.

	<u>1</u>	2	3	<u> </u>
Boston College	0	3	1	4
Notre Dame	0	1	0	1

First Period:

No Goals

Second Period:

BC - Nathan Gerbe (Gibbons, Smith), 2:23 BC - Nathan Gerbe (Smith, Bertram), 5:37 BC - Joe Whitney (Gerbe, Ferriero), 8:11 ND - Kevin Deeth (Lawson, Cole), 9:07

Third Period:


BC - Ben Smith (Gerbe, Gibbons), 5:31

Shots on	Goal:	Saves:
----------	-------	--------

BC - 7-11-5 - 23 BC - John Muse 20 ND - 5-8-8 - 21 ND - Jordan Pearce 19

Penalties: BC 8-16; ND 5-10 Power Plays: BC 2 for 5; ND 0 for 8

Most Outstanding Player: Nathan Gerbe (BC)



2008-09 Boston University Terriers

Nο	Player	CLI	os.	Hometown
2	Eric Gryba	Jr.	D.	Saskatoon, Sask.
3	Kevin Shattenkirk	So.	D	New Rochelle, N.Y.
4	Ryan Ruikka	Fr.	D	Chelsea, Mich.
5	David Warsofsky	Fr.	D	Marshfield, Mass.
6	Joe Pereira	So.	F	West Haven, Conn.
7	Brian Strait (A)	Jr.	D	Waltham, Mass.
8	Steve Smolinsky	Sr.	F	Plymouth, Mass.
9	Corey Trivino	Fr.	F	Toronto, Ont.
10	Chris Higgins	Sr.	F	Lynnfield, Mass.
11	Zach Cohen	Jr.	F	Schaumburg, III.
12	Chris Connolly	Fr.	F	Duluth, Minn.
13	Nick Bonino	So.	F	Unionville, Conn.
14	Andrew Glass	Fr.	F	Wrentham, Mass.
15	John McCarthy (C)	Sr.	F	Andover, Mass.
16	Kevin Gilroy	Fr.	F	North Bellmore, N.Y.
17	Victor Saponari	So.	F	Powder Springs, Ga
18	Brandon Yip	Sr.	F	Maple Ridge, B.C.
21	Jason Lawrence	Sr.	F	Saugus, Mass.
22	Russ Gaudet	Fr.	F	Burlington, Mass.
25	Colby Cohen	So.	Ď	Villanova, Pa.
26	Luke Popko	Jr.	F	Skillman, N.J.
27	Vinny Saponari	Fr.	F	Powder Mills, Ga.
31	Kieran Millan	Fr.	Ġ	Edmonton, Alb.
32	Adam Kraus	So.	G	Irving, Texas
33	Colin Wilson	So.	F	Winnipeg, Man.
	Grant Rollheiser	Fr.	G	
35			D	Chilliwack, B.C.
97	Matt Gilroy (C)	Sr.	ט	North Bellmore, N.Y.

Head Coach: Jack Parker **Associate Head Coach: Assistant Coaches:**

David Quinn Mike Bavis Mike Geragosian

2009 NCAA Championship Game

April 11, 2009 • Verizon Center • Washington, D.C.

	1_	2	3	ОТ	_F
Miami	1	2	0	0	3
Boston Univeristy	1	0	2	1	4

First Period:

BU -- Chris Connolly (Warsofsky, Gryba), 15:15

Second Period:

MIA -- Gary Steffes (Miele, Palmer), 2:01

Third Period:

MIA -- Tommy Wingels (Camper), 12:31 MIA -- Trent Vogelhuber (Kaufman), 15:52 BU -- Zach Cohen (Bonino, Brandon Yip), 19:00 BU -- Nick Bonino (Gilroy, Higgins), 19:42

Overtime:

BU -- Colby Cohen (Shattenkirk, Connolly), 11:47

Shots on Goal:	Saves:
MIA - 10-9-9-4 - 32	MIA - Cody Reichard- 28
BU - 9-7-7-9 - 32	BU – Kieran Millan- 29

Penalties: Miami 3-6; BU 8-16 Power Plays: Miami 0-7; BU 0-2

Most Outstanding Player: Colby Cohen (BU)



2009-10 Boston College Eagles

No.	Player	CI.	Pos.	<u>Hometown</u>
1	John Muse	Jr.	G	East Falmouth, Mass.
2	Brian Dumoulin	Fr.	D	Biddeford, Maine
4	Tommy Cross	So.	D	Simsbury, Conn.
5	Philip Samuelsso	onFr.	D	Scottsdale, Ariz.
6	Patrick Wey	Fr.	D	Pittsburgh, Pa.
7	Carl Sneep	Sr.	D	Nisswa, Minn.
8	Edwin Shea	So.	D	Shrewsbury, Mass.
9	Barry Almeida	So.	F	Springfield, Mass.
10	Jimmy Hayes	So.	F	Dorchester, Mass.
11	Pat Mullane	Fr.	F	Wallingford, Conn.
12	Ben Smith	Sr.	F	Avon, Conn.
13	Cam Atkinson	So.	F	Greenwich, Conn.
14	Brooks Dyroff	Fr.	F	Boulder, Col.
15	Joe Whitney	Jr.	F	Reading, Mass.
17	Brian Gibbons	Jr.	F	Braintree, Mass.
19	Chris Kreider	Fr.	F	Boxford, Mass.
21	Steven Whitney	Fr.	F	Reading, Mass.
22	Paul Carey	So.	F	Weymouth, Mass.
23	Malcolm Lyles	So.	D	Miami Gardens, Fla.
24	Matt Lombardi	Sr.	F	Milton, Mass.
25	Matt Price	Sr.	F	Milton, Ont.
27	Patch Alber	Fr.	D	Clifton Park, N.Y.
28	Tommy Atkinson	So.	F	Greenwich, Conn.
30	Chris Venti	So.	G	Needham, Mass.
35	Parker Milner	Fr.	G	Pittsburgh, Pa.

Head Coach: Associate Head Coach:

Associate Head Coach: Assistant Coaches:

Jerry York Mike Cavanaugh Greg Brown Jim Logue

2010 NCAA CHAMPIONSHIP GAME

April 10, 2010 • Ford Field • Detroit, Mich.

	<u>1</u>	2	3	<u> </u>
Boston College	1	0	4	5
Wisconsin	0	0	0	0

First Period:

BC - Ben Smith (S. Whitney, J. Whitney), 12:57

Second Period:

No Scoring

Third Period:

BC - Cam Atkinson (J. Whitney, Gibbons), 1:38 BC - Jimmy Hayes (Hayes, Samuelsson), 3:40 BC - Cam Atkinson (Gibbons, J. Whitney), 7:20

BC - Matt Price (unassisted), 15:29

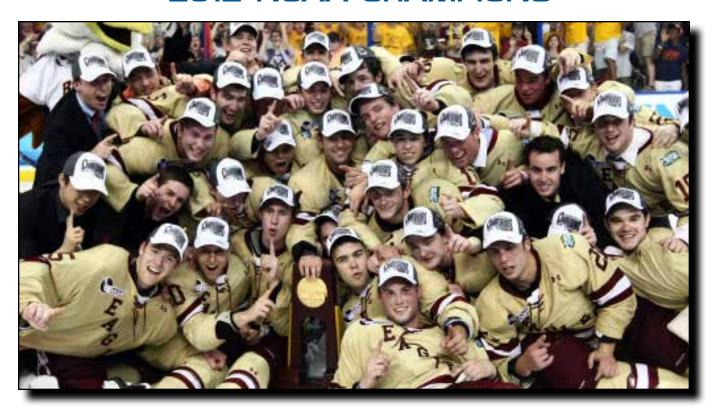
Shots on Goal: Saves:

BC - 12-6-8 - 26 BC - John Muse 20

WIS - 5-9-6 - 20 WIS - Scott Gudmandson 21

Penalties: BC 4-8; WIS 6-12 Power Plays: BC 2-5; WIS 0-3

Most Outstanding Player: Ben Smith (BC)



2011-12 Boston College Eagles

<u>No.</u>	Player	CI.	Pos.	<u>Hometown</u>
1	Brian Billett	Fr.	G	Brunswick, Maine
2	Brian Dumoulin	Jr.	D	Biddeford, Maine
3	Patch Alber	Jr.	D	Clifton Park, N.Y.
4	Tommy Cross (C	Sr.	D	Simbury, Conn.
5	Mark Begert	Fr.	D	West Vancouver, B.C.
6	Patrick Wey	Jr.	D	Pittsburgh, Pa.
7	Isaac MacLeod	So.	D	Nelson, B.C.
8	Edwin Shea	Sr.	D	Shrewsbury, Mass.
9	Barry Almeida (A	Sr.	F	Springfield, Mass.
10	Danny Linell	Fr.	F	Great Neck, N.Y.
11	Pat Mullane	Jr.	F	Wallingford, Conn.
12	Kevin Hayes	So.	F	Dorchester, Mass.
13	Johnny Gaudrea	uFr.	F	Carneys Point, N.J.
14	Brooks Dyroff	Jr.	F	Boulder, Col.
15	Cam Spiro	Fr.	F	Hingham, Mass.
17	Destry Straight	Fr.	F	West Vancouver, B.C.
18	Michael Sit	Fr.	F	Edina, Minn.
19	Chris Kreider	Jr.	F	Boxford, Mass.
21	Steven Whitney	Jr.	F	Reading, Mass.
22	Paul Carey (A)	Sr.	F	Weymouth, Mass.
23	Patrick Brown	So.	F	Bloomfield Hills, Mich.
24	Bill Arnold	So.	F	Needham, Mass.
27	Quinn Smith	Fr.	F	Fairfield, Conn.
28	Tommy Atkinson	Sr.	F	Greenwich, Conn.
30	Chris Venti	Sr.	G	Needham, Mass.
35	Parker Milner	Jr.	G	Pittsburgh, Pa.

Head Coach: Associate Head Coach: Assistant Coaches: Jerry York Mike Cavanaugh Greg Brown Jim Logue

2012 NCAA CHAMPIONSHIP GAME

April 7, 2012 • TB Times Forum • Tampa, Fla.

	1	2	3	F
Ferris State	1	0	0	1
Boston College	2	0	2	4

First Period:

BC - Steven Whitney - 15 (Almeida), 3:18 FSU- Garrett Thompson - 11 (Huff, Ouellette), 5:19 BC- Paul Carey - 18 (Dumoulin, Mullane), 10:33 (PP)

Second Period:

No Scoring

Third Period:


BC- Johnny Gaudreau - 21 (Hayes, Wey), 16:58 BC- Steven Whitney- 16 (Arnold), 18:57

ots on Goal: Saves:
ots on Goal: Saves

FSU - 7-15-6 - 28 FSU - Taylor Nelson 33 BC - 8-14-15 - 37 BC - Parker Milner 27

Penalties: FSU 4-8; BC 5-10 Power Plays: FSU 0-4; BC 1-3

Most Outstanding Player: Parker Milner (BC)



2015 Providence College Friars

No.	. Name	CI.F	os.	<u>Hometown</u>
1	Brendan Leahy	So.	G	Reading, Massachusetts
2	Logan Day	Fr.	D	Seminole, Florida
3	John Gilmour	Jr.	D	Montreal, Quebec
4	Mark Adams	Sr.	D	Boxford, Massachusetts
5	Kyle McKenzie	So.		Aston, Pennsylvania
6	Tom Parisi	Jr.	D	Commack, New York
7	Drew Brown	Sr.	F	Grass Lake, Michigan
	Trevor Mingoia	Jr.	F	Fairport, New York
10	Mark Jankowski	Jr.	E	Dundas, Ontario
11	Niko Rufo	So.	F	Stoneham, Massachusetts
12			F	La Mesa, California
14		_	F	Janesville, Wisconsin
15			Ę	Schreiber, Ontario
	Anthony Florentino		D	West Roxbury, Massachusetts
17		Jr.	F	Pittsburgh, Pennsylvania
	Nick Saracino	Jr.	F	St. Louis, Missouri
19		Fr.	D	Toronto, Ontario
	Shane Luke	Sr.		Dauphin, Manitoba
21	Kevin Rooney Brandon Tanev	Jr.		Canton, Massachusetts
	Truman Reed	Jr. Fr.	F D	Toronto, Ontario
24		ът. Jr.	F	Anchorage, Alaska
	Robbie Hennessey		F	Johnston, Rhode Island
26		Fr.	F	Garnet Valley, Pennsylvania North Andover, Massachusetts
27		So.	b	Langley, British Columbia
	Alex Cromwell	Fr.	F	McKinney, Texas
	Conor MacPhee	So.		Windham, New Hampshire
32		Jr.	Ġ	South Portland, Maine
35	Nick Ellis	So.	G	Millersville, Maryland

Head Coach:
Associate Head Coach:
Assistant Coaches:

Nate Leaman
Steve Miller
Kris Mayotte

2015 NCAA Championship Game

April 11, 2015 • TD Garden • Boston, Mass.

	1	2	3	<u> </u>
Providence	1	1	2	4
Boston University	2	1	0	3

First Period:

Prov – Anthony Florentino (Acciari, Luke), 9:25

BU - Ahti Oksanen, 12:50

BU - Danny O'Regan (Eichel), 12:54

Second Period:

Prov – Mark Jankowski (Mingoia, Mauermann), 4:29 (PP)

BU - Cason Hohmann (Oksanen), 11:36

Third Period:

Prov - Tom Parisi, 11:24

Prov - Brandon Tanev (Rooney), 13:43

Shots on Goal: Saves:

Prov – 6-17-20 – 43 Prov – Gillies 49
S BU – 18-22-12 – 52 BU – O'Connor 39

Penalties: Providence 1-2; BU 3-6

Power Plays: Providence 1 for 3; BU 0 for 1

Most Outstanding Player: Jon Gillies - Providence

NCAA TOURNAMENT RESULTS

<u>Season</u>	Opening Round	Quarterfinals	Semifinals	Championship	Consolation
1985		BC def. Minnesota (5-7, 4-1) PC def. MSU (2-3, 4-2)	PC def. BC (4-5 3 OT)	RPI def. PC (2-1)	UMD def. BC (7-6 OT)
1986		Minnesota def. BU (6-4, 5-3) MSU def. BC (6-4, 4-2)			
1987		Minnesota def. BC (4-1, 3-2) Michigan State def. ME (6-2, 5-3)			-
1988	MC def. NU (5-3, 7-3) Wisconsin def. UML (7-1, 4-4)	ME def. Bowling Green (5-1, 4-3)	Lake Superior def. ME (6-3)		ME def. Minnesota (5-2)
1989	PC def. NMU (5-9, 4-2, 2-0) BC def. Bowling Green (8-5, 4-2)	ME def. PC (8-6, 3-2, 4-3 2OT) MSU def. BC (6-3, 7-2, 5-4 OT)	Minnesota def. ME (7-4)		MUS def. ME (7-4)
1990	ME def. Bowling Green (8-4, 5-2) BU def. UND (8-5, 5-3, 5-0)	BC def. Minnesota (4-2, 1-2, 6-1) Wisconsin def. ME (7-3, 4-3 OT) BU def. MSU (3-6, 5-3, 5-3)	Wisconsin def. BC (2-1) Colgate def. BU (3-2)		
1991	Minnesota def. PC (4-3, 8-4, 8-3) UAA def. BC (3-2, 3-1)	ME def. Minnesota (4-0, 5-0) BU def. Michigan (4-1, 8-1)	NMU def. ME (5-3) BU def. Clarkson (7-3)	NMU def. BU (8-7 3OT)	
1992	MSU def. BU (4-2) Wisconsin def. UNH (4-2)	MSU def. ME (3-2)			
Season	Opening Round	Regional Finals	Semifinals	Championship	
1993	-	ME def. Minnesota (6-2) BU def. NMU (4-1)	Lake Superior def. BU (6-1) ME def. Michigan (4-3 OT)	ME def. Lake Superior (5-4)	
1994	UNH def. RPI (2-0) UML def. MSU (4-3) Lake Superior def. NU (6-5 OT)	BU def. Wisconsin (4-1) Harvard def. UNH (7-1) Minnesota def. UML (2-1 2OT)	BU def. Minnesota (4-1)	Lake Superior def. BU (9-1)	
1995	Denver def. UNH (9-2)	BU def. Lake Superior (6-2) ME def. Denver (4-2)	BU def. Minnesota (7-3) ME def. Michigan (4-3 OT)	BU def. ME (6-2)	
1996	Minnesota def. PC (5-1) UML def. MSU (6-2)	BU def. Clarkson (3-2) Colorado College def. UML (5-3)	Michigan def. BU (4-0)		
1997	Colorado College def. UNH (3-2)	BU def. Denver (4-3 OT)	BU def. Michigan (3-2)	UND def. BU (6-4)	
1998	UNH def. Wisconsin (7-4)	BC def. Colorado College (6-1) UNH def. BU (4-3 OT)	Michigan def. UNH (4-0) BC def. Ohio State (5-2)	Michigan def. BC (3-2 OT)	
1999	ME def. Ohio State (4-2) BC def. NMU (2-1)	ME def. Clarkson (7-2) UNH def. Michigan (2-1 OT) BC def. UND (3-1)	UNH def. MSU (5-3) ME def. BC (2-1 OT)	ME def. UNH (3-2 OT)	
2000	Niagara def. UNH (4-1) BC def. MSU (6-5 OT) BU def. St. Cloud State (5-3)	ME def. Michigan (5-2) BC def. Wisconsin (4-1) St. Lawrence def. BU (4-2 4OT)	UND def. ME (2-0) BC def. St. Lawrence (4-2)	UND def. BC (4-2)	
2001	ME def. Minnesota (5-4 OT) Wisconsin def. PC (4-1)	BC def. ME (3-1)	BC def. Michigan (4-2)	BC def. UND (3-2 OT)	
2002	ME def. Harvard (4-3 OT)	ME def. BU (4-3) UNH def. Cornell (4-3)	ME def. UNH (7-2)	Minnesota def. ME (4-3 OT)	
2003	BU def. Harvard (6-4) UNH def. St. Cloud State (5-2) BC def. Ohio State (1-0) Michigan def. ME (2-1)	UNH def. BU (3-0) Cornell def. BC (2-1 2OT)	UNH def. Cornell (3-2)	Minnesota def. UNH (5-1)	
2004	ME def. Harvard (5-4) BC def. Niagara (5-2) Michigan def. UNH (4-1)	ME def. Wisconsin (2-1 OT) BC def. Michigan (3-2 OT)	ME def. BC (2-1)	Denver def. ME (1-0)	
2005	BC def. Mercyhurst (5-4) UND def. BU (4-0) Minnesota def. ME (1-0 OT) UNH def. Harvard (3-2 OT)	Denver def. UNH (4-2) UND def. BC (6-3)	-	-	

NCAA TOURNAMENT RESULTS

Season	Opening Round	Regional Finals	Semifinals	Championship
2006	BU def. Nebraska Omaha (9-2) BC def. Miami (5-0) ME def. Harvard (6-1) MSU def. UNH (1-0)	BC def. BU (5-0) ME def. MSU (5-4)	BC def. UND (6-5) Wisconsin def. ME (5-2)	Wisconsin def. BC (2-1)
2007	UMass def. Clarkson (1-0 OT) BC def. St. Lawrence (4-1) ME def. St. Cloud State (4-1) Michigan State def. BU (5-1) Miami def. UNH (2-1)	BC def. Miami (4-0) ME def. UMass (3-1)	BC def. UND (6-4) MSU def. ME (4-2)	MSU def. BC (3-1)
2008	Notre Dame def. UNH (7-3) BC def. Minnesota (5-2)	BC def. Miami (4-3 OT)	BC def. UND (6-1)	BC def. Notre Dame (4-1)
2009	BU def. Ohio State (8-3) UNH def. UND (6-5 OT) UVM def. Yale (4-1) Cornell def. NU (3-2	BU def. UNH (2-1) UVM def. Air Force (2OT)	BU def. UVM (5-4)	BU def. Miami (4-3 OT)
2010	BC def. Alaska (3-1) UNH def. Cornell (6-2) Wisconsin def. Vermont (3-2)	BC def. Yale (9-7) RIT def. UNH (6-2)	BC def. Miami (7-1)	BC def. Wisconsin (5-0)
2011	UNH def. Miami (3-1) Notre Dame def. MC (4-3 OT) Colorado College def. BC (8-4)	Notre Dame def. UNH (2-1)		-
2012	UML def. Miami (4-3 OT) BC def. Air Force (2-0) Minnesota def. BU (7-3) UMD def. ME (5-2)	BC def. UMD (4-0) Union def. UML (4-2)	BC def. UND (6-1)	BC def. Ferris State (4-1)
2013	UML def. Wisconsin (6-1) Union def. BC (5-1)	UML def. UNH (2-0)	Yale def. UML (3-2 OT)	-
2014	UML def. Minnesota State (2-1) BC def. Denver (6-2) PC def. Quinnipiac (4-0) Union def. UVM (5-2) St. Cloud State def. ND (4-3 OT)	BC def. UML (4-3) Union def. PC (3-1)	Union def. BC (5-4)	
2015	BU def. Yale (3-2 OT) PC def. Miami (7-5) Denver def. BC (5-2)	BU def. UMD (3-2) PC def. Denver (4-1)	BU def. UND (5-3) PC def. Omaha (4-1)	PC def. BU (4-3)
2016	UML def. Yale (2-1) BC def. Harvard (4-1) Denver def. BU (7-2) UND def. NU (6-2) Michigan def. Notre Dame (3-2 O'UMD def. PC (2-1 2OT)	BC def. UMD (3-2) Quinnipiac def. UML (4-1)	Quinnipiac def. BC (3-2)	
2017	UML def. Cornell (5-0) BU def. North Dakota (4-3 2OT) ND def. Minnesota (3-2) Harvard def. PC (3-0)	ND def. UML (3-2 OT) UMD def. BU (3-2 OT)	Denver def. ND (6-1)	
2018	BU def. Cornell (3-1) Michigan def. NU (3-2) PC def. Clarkson (1-0)	Notre Dame def. PC (2-1) Michigan def. BU (6-3)		
2019	UMA def. Harvard (4-0) PC def. Minn. State (6-3) Cornell def. NU (5-1)	UMA def. Notre Dame (4-0) PC def. Cornell (4-0)	UMA def. Denver (4-3 OT) UMD def. PC (4-1)	UMD def. UMA (3-0)
2020	No Tournament (coronavirus)			

FROZEN FOUR ALL-TOURNAMENT TEAM SELECTIONS

<u>Year</u>	Goalie	Forwards	Defensemen
1985	Chris Terreri* - PC*		
1988		David Capuano - Maine	
1991		Tony Amonte -BU	
		Jean Yves-Roy - Maine	
1993	Garth Snow - Maine	Jim Montgomery* - Maine	
		Paul Kariya - Maine	
		Chris Imes - Maine	
1994		Tony Amonte - BU	
		Jean Yves-Roy - Maine	
1995	Blair Allison -Maine	Chris O'Sullivan* - BU	Chris Imes - Maine
		Shawn Bates - BU	Kaj Linna - BU
		Dan Shermerhorn - Maine	
1997		Chris Drury - BU	Tom Poti -BU
1998		Marty Reasoner - BC	Mike Mottau - BU
1999	Alfie Michaud* - Maine	Niko Dimitrakos - Maine	David Cullen - Maine
		Jason Krog - UNH	Jayme Filipowicz - UNH
		Mike Souza - UNH	
2000		Jeff Farkas - BC	Mike Mottau -BC
2001	Scott Clemmensen -BC	Chuck Kobasew* - BC	Rob Scuderi - BC
		Krys Kolanos - BC	
2002		Robert Liscak -Maine	Peter Metcalf - Maine
			Michael Schutte - Maine
2003		Nathan Martz - UNH	
		Steve Saviano -UNH	
2004		Dustin Penner - Maine	Prestin Ryan - Maine
2006		Chris Collins - BC	Brett Motherwell - BC
2007		Brian Boyle - BC	
		Nathan Gerbe - BC	
2008	John Muse - BC	Nathan Gerbe* - BC	Mike Brennan - BC
		Ben Smith - BC	
2009	Kieran Millan -BU	Nick Bonino - BU	Colby Cohen - BU
		Colin Wilson - BU	
2010	John Muse - BC	Ben Smith* - BC	Brian Dumoulin - BC
		Cam Atkinson - BC	
		Joe Whitney - BC	
2012	Parker Milner - BC	Paul Carey - BC	Brian Dumoulin - BC
		Steven Whitney - BC	
2015	Jon Gillies* - PC	Mark Jankowski - PC	Anthony Florentino - PC
		Jack Eichel - BU	Matt Grzelcyk - BU
		Athi Oksanen - BU	
2019			Marc Del Gaizo - UMass

^{*} Frozen Four Most Outstanding Player

ALL-TIME FROZEN FOUR RESULTS

Year	Champion	Runner-up	Third	Fourth	Site
1948	Michigan	Dartmouth	Boston College	Colorado College	Col. Springs, Colo.
1949	Boston College	Dartmouth	Michigan	Colorado College	Col. Springs, Colo.
1950	Colorado College		Michigan	Boston College	Col. Springs, Colo.
		Boston University			
1951	Michigan	Brown	Boston University	Colorado College	Col. Springs, Colo.
1952	Michigan	Colorado College	Yale	St. Lawrence	Col. Springs, Colo.
1953	Michigan	Minnesota	Rensselaer	Boston University	Col. Springs, Colo.
1954	Rensselaer	Minnesota	Michigan	Boston College	Col. Springs, Colo.
1955	Michigan	Colorado College	Harvard	St. Lawrence	Col. Springs, Colo.
1956	Michigan	Michigan Tech	St. Lawrence	Boston College	Col. Springs, Colo.
1957	Colorado College	Michigan	Clarkson	Harvard	Col. Springs, Colo.
1958	Denver	North Dakota	Clarkson	Harvard	Minneapolis, Minn.
1959	North Dakota	Michigan State	Boston College	St. Lawrence	Troy, N.Y.
1960	Denver	Michigan Tech	Boston University	St. Lawrence	Boston, Mass.
1961	Denver	St. Lawrence	Minnesota	Rensselaer	Denver, Colo.
1962		Clarkson		St. Lawrence	
	Michigan Tech	_	Michigan		Utica, N.Y.
1963	North Dakota	Denver	Clarkson	Boston College	Chestnut Hill, Mass
1964	Michigan	Denver	Rensselaer	Providence	Denver, Colo.
1965	Michigan Tech	Boston College	North Dakota	Brown	Providence, R.I.
1966	Michigan State	Clarkson	Denver	Boston University	Minneapolis, Minn.
1967	Cornell	Boston University	Michigan State	North Dakota	Syracuse, N.Y.
1968	Denver	North Dakota	Cornell	Boston College	Duluth, Minn.
1969	Denver	Cornell	Harvard	Michigan Tech	Col. Springs, Colo.
1970	Cornell	Clarkson	Wisconsin	Michigan Tech	Lake Placid, N.Y.
1971	Boston University	Minnesota	Denver	Harvard	Syracuse, N.Y.
1972	Boston University	Cornell	Wisconsin	Denver	Boston, Mass.
1973	Wisconsin	Denver	Boston College	Cornell	Boston, Mass.
1973	Minnesota	Michigan Tech	Boston University	Harvard	Boston, Mass.
1974			Boston University		
	Michigan Tech	Minnesota		Harvard	St. Louis, Mo.
1976	Minnesota	Michigan Tech	Brown	Boston University	Denver, Colo.
1977	Wisconsin	Michigan	Boston University	New Hampshire	Detroit, Mich.
1978	Boston University	Boston College	Bowling Green	Wisconsin	Providence, R.I.
1979	Minnesota	North Dakota	Dartmouth	New Hampshire	Detroit, Mich.
1980	North Dakota	Northern Michigan	Dartmouth	Cornell	Providence, R.I.
1981	Wisconsin	Minnesota	Michigan Tech	Northern Michigan	Duluth, Minn.
1982	North Dakota	Wisconsin	Northeastern	New Hampshire	Providence, R.I.
1983	Wisconsin	Harvard	Providence	Minnesota	Grand Forks, ND
1984	Bowling Green	Minnesota Duluth	North Dakota	Michigan State	Lake Placid, N.Y.
1985	Rensselaer	Providence	Minnesota Duluth	Boston College	Detroit, Mich.
1986	Michigan State	Harvard	Minnesota	Denver	Providence, R.I.
1987				Harvard	
	North Dakota	Michigan State	Minnesota		Detroit, Mich.
1988	Lake Superior State	St. Lawrence	Maine	Minnesota	Lake Placid, N.Y.
1989	Harvard	Minnesota	Michigan State	Maine	St. Paul, Minn.
<u>Year</u>	<u>Champion</u>	Runner-up	Other Semifinalists		Site
1990	Wisconsin	Colgate	Boston College	Boston University	Detroit, Mich.
1991	Northern Michigan	Boston University	Maine	Clarkson	St. Paul, Minn.
1992	Lake Superior State	Wisconsin	Michigan	Michigan State	Albany, N.Y.
1993	Maine	Lake Superior State	Boston University	Michigan	Milwaukee, Wis.
1994	Lake Superior State	Boston University	Harvard	Minnesota	St. Paul, Minn.
1995	Boston University	Maine	Michigan	Minnesota	Providence, R.I.
1996	Michigan	Colorado College	Boston University	Vermont	Cincinnati, Óhio
1997	North Dakota	Boston University	Colorado College	Michigan	Milwaukee, Wis.
1998	Michigan	Boston College	New Hampshire	Ohio State	Boston, Mass.
1999	Maine	New Hampshire	Boston College	Michigan State	Anaheim, Calif.
2000	North Dakota	Boston College	Maine	St. Lawrence	Providence, R.I.
2001	Boston College	North Dakota	Michigan	Michigan State	Albany, N.Y.
2002		Maine			
	Minnesota Minnesota		New Hampshire	Michigan Michigan	St. Paul, Minn.
2003	Minnesota	New Hampshire	Cornell	Michigan	Buffalo, N.Y.
2004	Denver	Maine	Boston College	Minnesota Duluth	Boston, Mass.
2005	Denver	North Dakota	Colorado College	Minnesota	Columbus, Ohio
2006	Wisconsin	Boston College	Maine	North Dakota	Milwaukee, Wis.
2007	Michigan State	Boston College	Maine	North Dakota	St. Louis, Mo.
2008	Boston College	Notre Dame	Michigan	North Dakota	Denver, Colo.
2009	Boston University	Miami	Bemidji State	Vermont	Washington, D.C.
2010	Boston College 2	Wisconsin	Miami	RIT	Detroit, Mich.
2011	Minnesota-Duluth	Michigan	Notre Dame	North Dakota	St. Paul, Minn.
2012	Boston College	Ferris State	Minnesota	Union	Tampa, Fla.
2013	Yale	Quinnipiac	UMass Lowell	St. Cloud State	Pittsburgh, Pa.
2014	Union	Minnesota	Boston College	North Dakota	Philadelphia, Pa.
2015	Providence	Boston University	North Dakota	Omaha	Boston, Mass.
2016	North Dakota	Quinnipiac	Boston College	Denver	Tampa, Fla.
2017	Denver	Minnesota Duluth	Notre Dame	Harvard	Chicago, III.
2017	Minnesota Duluth	Notre Dame	Ohio State		
				Michigan	St. Paul, Minn.
2019	Minnesota Duluth	Massachusetts	Providence	Denver	Buffalo, N.Y.
2020	NO NCAA TOURNAMEN	t (COVID-19 Pandemic)			Detroit, Mich.

1993 NCAA CHAMPIONSHIP GAME

April 3, 1993 · Bradley Center · Milwaukee, Wis.

	1	2	3	F
Maine	2	0	3	5
Lake Superior State	1	3	0	4

First Period:

Maine – Patrice Tardif (Latendresse), 0:03 Maine – Chris Ferraro (Imes, P. Ferraro), 7:10 LSSU – Mike Bachusz (Angelelli, Ness), 17:02

Second Period:

LSSU – Clayton Beddoes (unassisted), 7:01 (PP) LSSU – John Hendry (Beddoes), 15:46 LSSU – Wayne Strachan (Hullett), 18:42

Third Period:

Maine – Jim Montgomery (Kariya), 4:19 Maine – Jim Montgomery (Imes, Kariya), 7:40 Maine – Jim Montgomery (Kariya), 8:54 (PP)

Shots on Goal: Saves:

Maine – 11-10-8 – 29 Maine – Dunham 12, Snow 8 LSSU – 6-10-8 – 24 LSSU – Blaine Lacher 24

Penalties: Maine 5-10; LSSU 6-12 Power Plays: Maine 1 for 3; LSSU 1 for 2

Most Outstanding Player: Jim Montgomery (Maine)

1995 NCAA CHAMPIONSHIP GAME

April 1, 1995 · Providence Civic Center · Providence, R.I.

	1	2	3	<u> </u>
Boston University	1	2	3	6
Maine	0	1	1	2

First Period:

BU – Steve Thornton (unassisted), 14:57 (PP)

Second Period:

BU – Chris O'Sullivan (Thornton, Grier), 7:27 BU – Jacques Joubert (Linna, Prendergast), 9:15 (PP) Maine – Tim Lovell (Frenette, Thompson), 14:51

Third Period:

Maine – Trevor Roenick (Rodrigue, Tory), 0:31 (PP) BU – Mike Sylvia (Bates, Pandolfo), 5:23 BU – Chris O'Sullivan (Brennan, Grier), 8:30 (PP) BU – Bob Lachance (Thornton), 18:47 (SH)

Shots on Goal: Saves:

BU - 11-14-14 - 39 BU - Tom Noble 21 Maine - 9-5-9 - 23 Maine - Blair Allison 33

Penalties: BU 10-20; Maine 6-12 Power Plays: BU 3 for 4; Maine 1 for 8

Most Outstanding Player: Chris O'Sullivan (BU)

1999 NCAA CHAMPIONSHIP GAME

April 3, 1999 · Arrowhead Pond · Anaheim, Calif.

	1_	2	3	ОТ	_ F
Maine	1	1	0	1	3
New Hampshire	0	1	1	0	2

First Period:

Maine – Ben Guite (Vitorino, Kerluke), 15:47 (PP)

Second Period:

Maine – Niko Dimitrakos (Cullen, Metcalf), 4:10 UNH – Darren Haydar (Souza, Conklin), 15:58

Third Period:

UNH - Mike Souza (Krog, Haydar), 3:33

Overtime:

Maine - Marcus Gustafsson (Larose), 10:50

Shots on Goal: Saves:

Maine – 12-11-7-9 – 36 Maine – Alfie Michaud 46 UNH – 16-19-8-5 – 48 UNH – Ty Conklin 36

Penalties: Maine 8-16; UNH 9-26 Power Plays: Maine 1 for 7; UNH 0 for 7

Most Outstanding Player: Alfie Michaud (Maine)

2001 NCAA CHAMPIONSHIP GAME

April 7, 2001 · Pepsi Arena · Albany, NY

	1_	2	<u>3</u>	<u>OT</u>	_ <u>F</u>
Boston College	0	2	0	1	3
North Dakota	0	0	2	0	2

First Period:

No scoring

Second Period:

BC – Chuck Kobasew (Giuliano), 5:26 (PP) BC – Mike Lephart (Forrest, Allen), 8:50

Third Period:

UND – Tim Skarperud (Roche, Lundbohm), 16:18 (PP) UND – Wes Dorey (Schneekloth, Lundbohm), 19:24

Overtime:

BC - Krys Kolanos (Voce, Kobasew), 4:43

Shots on Goal: Saves:

BC – 9-12-7-3 – 31 BC – Scott Clemmensen 35 UND – 9-9-16-3 – 37 UND – Karl Goehring 28

Penalties: BC 7-14; UND 7-14 Power Plays: BC 1 for 7; UND 1 for 7

Most Outstanding Player: Chuck Kobasew (BC)

2008 NCAA CHAMPIONSHIP GAME

APRIL 12, 2008 · PEPSI CENTER · DENVER, COLO.

	1	2	3	F
Boston College	0	3	1	4
Notre Dame	0	1	0	1

First Period:

No Goals

Second Period:

BC - Nathan Gerbe (Gibbons, Smith), 2:23 BC - Nathan Gerbe (Smith, Bertram), 5:37 BC - Joe Whitney (Gerbe, Ferriero), 8:11 ND - Kevin Deeth (Lawson, Cole), 9:07

Third Period:

BC - Ben Smith (Gerbe, Gibbons), 5:31

Shots on Goal: Saves:

BC - 7-11-5 - 23 BC - John Muse 20 ND - 5-8-8 - 21 ND - Jordan Pearce 19

Penalties: BC 8-16; ND 5-10 Power Plays: BC 2 for 5; ND 0 for 8

Most Outstanding Player: Nathan Gerbe (BC)

2009 NCAA CHAMPIONSHIP GAME

April 11, 2009 · Verizon Center · Washington, D.C.

	1_	2	3	ОТ	F
Miami	1	2	0	0	3
Boston Univeristy	1	0	2	1	4

First Period:

BU -- Chris Connolly (Warsofsky, Gryba), 15:15

Second Period:

MIA -- Gary Steffes (Miele, Palmer), 2:01

Third Period:

MIA -- Tommy Wingels (Camper), 12:31 MIA -- Trent Vogelhuber (Kaufman), 15:52 BU -- Zach Cohen (Bonino, Brandon Yip), 19:00 BU -- Nick Bonino (Gilroy, Higgins), 19:42

Overtime:

BU -- Colby Cohen (Shattenkirk, Connolly), 11:47

Shots on Goal: Saves:

MIA – 10-9-9-4 – 32 MIA – Cody Reichard- 28 BU – 9-7-7-9 – 32 BU – Kieran Millan- 29

Penalties: Miami 3-6; BU 8-16 Power Plays: Miami 0-7; BU 0-2

Most Outstanding Player: Colby Cohen (BU)

2010 NCAA CHAMPIONSHIP GAME April 10, 2010 • Ford Field • Detroit, Mich.

	1	2	3	F
Boston College	1	0	4	5
Wisconsin	0	0	0	0

First Period:

BC - Ben Smith (S. Whitney, J. Whitney), 12:57

Second Period:

No Scoring

Third Period:

BC - Cam Atkinson (J. Whitney, Gibbons), 1:38 BC - Jimmy Hayes (Hayes, Samuelsson), 3:40 BC - Cam Atkinson (Gibbons, J. Whitney), 7:20 BC - Matt Price (unassisted), 15:29

Shots on Goal: Saves:

BC - 12-6-8 - 26 BC - John Muse 20

WIS - 5-9-6 - 20 WIS - Scott Gudmandson 21

Penalties: BC 4-8; WIS 6-12 Power Plays: BC 2-5; WIS 0-3

Most Outstanding Player: Ben Smith (BC)

2012 NCAA CHAMPIONSHIP GAME

April 7, 2012 · Tampa Bay Times Forum · Tampa, Fla.

	<u>1</u>	2	3	<u> </u>
Ferris State	1	0	0	1
Boston College	2	0	2	4

First Period:

BC - Steven Whitney - 15 (Almeida), 3:18 FSU- Garrett Thompson - 11 (Huff, Ouellette), 5:19 BC- Paul Carey - 18 (Dumoulin, Mullane), 10:33 (PP)

Second Period:

No Scoring

Third Period:

BC- Johnny Gaudreau - 21 (Hayes, Wey), 16:58 BC- Steven Whitney- 16 (Arnold), 18:57

Shots on Goal: Saves:

FSU - 7-15-6 - 28 FSU - Taylor Nelson 33 BC - 8-14-15 - 37 BC - Parker Milner 27

Penalties: FSU 4-8; BC 5-10 Power Plays: FSU 0-4; BC 1-3

Most Outstanding Player: Parker Milner (BC)

2015 NCAA CHAMPIONSHIP GAME

April 11, 2015 • TD Garden • Boston, Mass.

	1	2	3	<u> </u>
Providence	1	1	2	4
Boston University	2	1	0	3

First Period:

PC - Anthony Florentino (Acciari, Luke), 9:25

BU - Ahti Oksanen, 12:50

BU - Danny O'Regan (Eichel), 12:54

Second Period:

PC - Mark Jankowski (Mingoia, Mauermann), 4:29 (PP)

BU - Cason Hohmann (Oksanen), 11:36

Third Period:

PC - Tom Parisi, 11:24

PC - Brandon Tanev (Rooney), 13:43

Shots on Goal: Saves:

PC - 6-17-20 - 43 PC - Gillies 49 BU - 18-22-12 - 52 BU - O'Connor 39

Penalties: Providence 1-2; BU 3-6

Power Plays: Providence 1 for 3; BU 0 for 1

Most Outstanding Player: Jon Gillies (Providence)





College Hockey Box Score (Final) Northeastern at Massachusetts Sunday, March 14, 2021

Referees: Marty Hughes

Linesmen: Nick Briganti

Game Start: 4:30 Terrance Murphy Game End:

Game Length: 2:15 Attendance: 0 Jeremy Lovett

Scoring	1st	2nd	3rd	Final	Shots on Goal	1st	2nd	3rd	SOG		PP	PP %	PIM	SHGF
Northeastern	0	1	0	1	Northeastern	7	11	8	26	Northeastern	0/1	.000	1/2	0
Massachusetts	2	1	1	4	Massachusetts	12	8	8	28	Massachusetts	0/0		2/4	0

M	assac	husetts		2	1	1		4		Massachi	usetts		12	8	8	28	Massachi	usetts		0/0		2/4	0
#	Prd	Time	Team	Sc	ore	Туре	S	core	ed B	У		Assist	:s					Offens	se O	n Ice	Def	ense On	Ice
1	1st	2:54	UMA	1-	0	EV	G	arre	tt W	'ait (8)		Bobby	Trivig	no/1	7, Josh Lo _l	oina/11		12,8,10	,4,24	,G35	11,1	.4,10,8,3,G3	31
2	1st	8:27	UMA	2-	0	EV GW	z	ac Jo	nes	(7)		Bobby	Trivig	no/1	3, Matthey	/ Kessel/	9	24,8,12	,10,4	,G35	16,1	.9,7,2,23,G3	31
3	2nd	10:37	NOE	1-	2	EV	Je	érém	ie B	ucheler ((1)	Jayder	Strul	ole/10)			4,3,12,	17,28	,G31	18,2	5,23,24,11,	,G35
4	2nd	18:08	UMA	3-	1	EV	В	obby	/ Tri	vigno (9))	Colin F	elix/9					8,26,2,	12,10	,G35	11,2	8,25,3,2,G3	31
5	3rd	4:16	UMA	4-	1	EV	Р	hilip	Lag	unov (3)		Jerry H	lardin	g/3				17,22,2	5,3,2	7,G35	15,1	.9,21,3,8,G3	31
	##	Northeast				•	G	Α.	Р	PIM	SOG	+/-	1	44	Massachı				Δ.	Р	PIM	SOG	+/-
\vdash		Jordan Ha					0	A 0	0	0/0	1	-2	_		Marc Del			G 0	A 0	0	0/0	0	+1
\vdash		Jayden Str					0	1	1	0/0	0	-2			Ty Farmer			0	0	0	1/2	1	+1
\vdash	_	Jáyden Str Jérémie Bu					1	0	1	0/0	1	+1	_		Matthew K			0	1	1	0/0	2	+1
\vdash		Michael Ou					0	0	0	0/0	4	-1	_ _		Kolby Veg			0	0	0	0/0	0	+2 E
\vdash	- !	Julian Kisli					0	0	0	0/0	1	-2			Bobby Triv			1	2	3	0/0	2	+3
\vdash	-	Johnny Del					0	0	0	0/0	0	<u>-</u>	_ _	_	Josh Lopin			0	1	1	0/0	0	+3
\vdash		Dylan Jack					0	0	0	0/0	0	-1	_ _		Carson G			0	0	0	0/0	2	-1
\vdash		Gunnarwol		nina			_	_	-	0/0	2	-2	_ _		Garrett Wa			_	_	1	0/0	2	+3
\vdash		Austin Gold		anne			0	0	0	0/0	0	+1	_ _	_	Philip Lagu			1	0	1	0/0	2	+3
\vdash		Ty Jackson					0	0	0	1/2	0	-1	_ _		Jake Gau			0	0	0	0/0	4	-1
\vdash		Grant Joz					0	0	0	0/0	4	-1	_ _	_	Ryan Sulli			0	_	0	0/0	0	-1 E
\vdash		Sam Colan					0	0	0	0/0	0	-1	_ _		Oliver Ch			0	0	0	0/0	2	E
\vdash		Marco Bozz					0	0	0	0/0	0	+1	_ _		Jerry Hard			0		1	0/0	3	+1
\vdash	_	Tyler Spott					0	0	0	0/0	2	F +1	_ _		Gianfranco			0	0	0	0/0	0	-1
\vdash	_	Riley Hugh					0	0	0	0/0	1	-2	╬		Zac Jones	Cassarc)	_	0	1	0/0	3	+1
\vdash		Matt Deme					0	0	0	0/0	1	-2	- -		Aaron Boh	lingor		0	0	0	0/0	1	+1
\vdash		Michael K		ina			0	0	0	0/0	3	-1	- -		Colin Feli			0	-	1	1/2	1	+1
\vdash		Micnaei K Aidan McI					0	0	0	0/0		-1	- -	_	Anthony D			0	0	0	0/0	0	
\vdash	-	Zach Solo		yn			0	0	0	0/0	1 5	-1	- -	_				_	-	0	0/0	3	+1 E
\vdash	_						U	U	U	- 7 -		1 -	- -	_	George Mi G Matt Mu			0	0		., .	_	_ E
\vdash		1 G Nick Scarpa Did Not Play 31 G Connor Murphy 0 0 0 0/0 0													G Matt Mu G Henry G	<u> </u>		_			Did Not		
\vdash	31	1 G Connor Murphy 0 0 0 0 0/0 0 -3												_				-			Did Not		
														35	G Filip Liı	iuperg		0	0	0	0/0	0	+3

##	Goaltending		1	MIN	GA	1	2	3	Saves	##	Goaltending			MIN	GA	1	2	3	Saves
31	Connor Murphy (L, 9	9-9-3)	6	0:00	4	10	7	7	24	35 F	Filip Lindberg (W, 5-	1-4)		60:00	1	7	10	8	25
Prd	Player	Team	Min	Infra	nfraction			Time	Prd	Player	Team	Mir	Inf	ractio	n		\Box	Time	
1st	Ty Farmer	UMA	2	Inter	terference			17:30	3rd	Colin Felix	UMA	2	Slas	shing				9:08	
3rd	Ty Jackson	NOF	2	Slash					9:08										

Massachusetts Totals

New Records: Massachusetts 14-5-4, Northeastern 9-9-3

Three Stars: 1. Bobby Trivigno (Massachusetts) 2. Filip Lindberg (Massachusetts) 3. Jérémie Bucheler (Northeastern)

Notes: Hockey East Quarterfinal

Northeastern Totals





College Hockey Box Score (Final) Providence at UConn Sunday, March 14, 2021

Referees:Geoffrey Miller Jeremy Tufts Jeff McCorkle Bill KingdonGame End: 6:096:09Attendance:0

Sco	oring	l	1st	2nd	3rd		Fina	al	Shot	ts or	ı Goa	ıl	1	st	2nd	: 3	3rd	SOG				Р	Р	PF	%	PII	1	SHGF
Pro	vider	nce	1	2	3	T	6		Prov	iden	ce		1	9	12	┰	12	43	Provi	dence		0,	/4	.0	00	5/1	0	0
UC	onn		0	1	0		1		UCor	nn				9	12		20	41	UCor	ın		0,	/5	.0	00	4/8	3	0
#	Prd	Time	Team	Score	Туре		Sco	red	Bv			A:	ssists								ffens	e O	n Io	ce	De	fense	On	Ice
1	1st	8:47	PRV	1-0	EV		+		ord (5)		Uı	ula Rui	kka/	'4, Gr	reg P	Printz/	' 9		2	0,22,6	,9,11	,G3	0	4,3	,17,7,	1,G3	33
2	2nd	1:58	PRV	2-0	EV G	W	Uula	Rui	kka (4)		Ca	am McI	Dona	ald/4,	, Joh	n McE	Dermot	t/3	2	6,22,6	,17,1	3,G	30	16,	17,22,	28,4	,G33
3	2nd	2:58	PRV	3-0	EV		Nick	Pois	son ((5)		Ве	en Mira	gea:	s/9, ¯	Тусе	Thor	npson/	13	1	2,9,3,1	9,5,0	G30		11,	17,2,7	,3,G3	33
4	2nd	9:20	CON	1-3	EV		Jách	ym I	Kond	elík ((4)	Jo	nny Ev	ans,	/15,	Adan	n Kar	ashik/8	3	1	1,7,2,1	.0,3,0	G33		13,	26,3,5	,17,0	30
5	3rd	1:45	PRV	4-1	EV		Тусє	e Tho	mps	on (1	l1)	Ni	ck Pois	son	/8					2	7,12,2	1,6,2	2,G	30	23,	32,16,	8,11	,G33
6	3rd	10:53	PRV	5-1	EV		Bret	t Bei	rard ((4)		Cl	nase Yo	oder,	/3, P	atricl	k Moy	nihan/	9	2	1,17,9	,22,2	4,G	30	17,	19,14,	2,3,0	333
7	3rd	15:20	PRV	6-1	EV		Max	Croz	zier (3)		Br	ett Be	rard,	/5, B	en M	lirage	as/10		2	4,21,1	7,5,2	7,G	30	22,	5,18,4	,7,G3	33
4	## P	rovidenc	е		(ì	Α	Р	ΡI	М	SO	G	+/-		## L	JCon	ın				G	Α	\ I	P	PIM	S)G	+/-
	3 C	avis Bunz			0	7	0	0	0/	0	2		E		2 Y	⁄an K	(uzne	tsov			0	0	1	0	0/0)	-1
	5 B	en Mirage	as		C)	2	2	2/	4	5		+1		3 A	Adam	n Kara	shik			0	1		1	0/0		3	-2
	6 C	am McDor	nald		C)	1	1	0/	0	0		+3		4 F	Roma	an Ki	nal			0	0	(0	0/0		L	-3
	8 A	lbin Nilsso	n		C)	0	0	0/	0	0		E		5 E	ric L	inell				0	0		0	0/0)	-1
	9 P	atrick Mo	ynihan		C)	1	1	0/	0	4		+3		7]	lonn	y Eva	ns			0	1		1	0/0	,	1	-2
	11 0	ireg Print	z		C)	1	1	0/	0	2		+1		8 0	Carte	er Turi	nbull			0	0) (0	0/0		7	-1
	12 N	lick Poisso	n		1		1	2	1/	'2	2		+2		10 \	/ladis	slav F	irstov			0	0) (0	0/0	')	+1
	13 C	raig Needl	ham		C)	0	0	0/	0	0		E		11 J	lách	ym K	ondelí	k		1	0) :	1	0/0	,	1	-2
	14 M	1att Koopn	nan		0		0	0	0/	0	3		E		14 Z	Zac R	Robbir	ns			0	0	_		0/0	,	1	-1
	17 C	hase Yode	er		0		1	1	0/	0	1		+2		16 J	ake I	Flynn				0	_	_	0	0/0		L	-2
_	_	amie Enge			0		0	0	0/	_	0		E		-		Gato				0	_	_	_	0/0	+	2	-4
_		ason O'Nei			C	-	0	0	0/	=	1		+1		_		Spetz				0	_	_		1/2	-	2	-1
-	_	arker For			1	_	0	1	0/	_	2		+1		_		Rigal				0	_	_	_	0/0		L	-1
-	_	rett Berar			1	-	1	2	0/	_	3		+3		_			handor	•		0	_	-	_	0/0	+	1	-2
-	-	Iula Ruikka			1	-	1	2	0/	_	2		+4		_		r Ber				0	_	-	_	0/0	+	2	-1
-	_	1ichael Ca			C	-	0	0	1/	_	5		Е		-		ison				0	_	-	_	0/0	+	L	E
-	_	lax Crozie			1	_	0	1	1/	=	5		+2	L	_		Tverl				0	_	-	_	1/2	+	3	-1
-	_	ohn McDer			C	_	1	1	0/	_	0	_	E	<u> </u>	_		Howa				0	_	-	_	1/2			E
-	_	yce Thom			1	-	1	2	0/	=	6	_	+2	<u> </u>	_		n Shla				0	0		_	1/2		L	-1
-	_	Jaxson S		•	C)	0	0	0/	_	0		+5	L	_	<u> </u>	an Ke		<i>.</i>			T -				t Play		
\vdash	_	Gabe Mol							Did N					<u> </u>	_			Vomáč	ka		0	0		_	0/0	. 5/)	-5
- D	_	Anton Ma			-		11		Did N	_	_			-	_			Stone			-	1.	1			t Play	1	
		nce Totals			6	-		17	5/:	1	43		+5		Conn						1	_	: :	_	4/8	4		-5
#	_	paltending				_	MIN	_	iA 1	_	_	_	aves	_	_		endin		10.1:	2)		M:		G/	_	2	3	Saves
-		xson Staul		_	59:5	_	1 9	1:	1 20	4	40	_	_		Voma	ačka (L	, 10-11	-2)			:55	6	18	10	9	37		
Em	pty	Net					0:09	<u></u>	0					En	npty	Net						0:	υ5	0	<u> </u>	<u> </u>	Ш	
Pro	i F	Player		Т	eam	N	Min	In	fract	ion			Time	Pro	d Pl	laye	r		Team	Min	Infr	acti	on					Time
1st	K	Cale Howar	th	C	ON	2	2	Ro	ughir	ng			16:42	2nd	d Jo	hn S	Spetz		CON	2	Goa	Itend	der	Inter	feren	ce		15:34
2nc	2nd Ryan Tverberg CON					2	2	Во	ardin	g			4:24	3rd	l Be	en M	iragea	as	PRV	2	Ноо	king						6:11
2nd Artem Shlaine CON					ON	2	2	Но	oking]			L0:13	3rd	I M	ax Cı	rozier	·]	PRV	2	Ноо	king						8:16
2nc	2nd Nick Poisson PRV					2		Sla	shin	9		_ :	L0:36	3rd	l Be	en M	iragea	as	PRV	2	Ноо	king						11:46
2nc	i	1ichael Cal	RV	2	2	Sla	shin	9] :	l1:58																	

New Records: Providence 11-8-5, UConn 10-11-2
Three Stars: 1. Uula Ruikka (Providence) 2. Jaxson Stauber (Providence) 3. Nick Poisson (Providence)
Notes: Hockey East Quarterfinal



College Hockey Box Score (Final) UMass Lowell at Boston University Sunday, March 14, 2021

Referees: Scott Hansen

Game Start: 1:05

Walker Holton
Bob Bernard
Christopher Millea

Walker Holton
Game End: 3:15
Game Length: 2:10
Attendance: 0 Linesmen: Bob Bernard

Scoring	1st	2nd	3rd	Final	Shots on Goal	1st	2nd	3rd	SOG		PP	PP %	PIM	SHGF
UMass Lowell	1	0	1	2	UMass Lowell	12	6	11	29	UMass Lowell	0/2	.000	1/2	0
Boston University	1	0	0	1	Boston University	5	10	2	17	Boston University	0/1	.000	2/4	0

DUSTO	ii Ulliveisit	у	1 (0 0		1		031011	Ulliveisit	y į	٦	10 2	1/	DOSCOI	Onivers	тсу		0/1	.000	2/4	<u> </u>
# Pr	d Time	Team	Score	Туре	Sc	ore	d By	/		Assists					Offense	e On	Ice	e	Defe	ense On	Ice
1 1s	t 2:17	BU	1-0	EV	Jai	mie	Arm	strong	(1)	Dylan Pe	terson	/3, Nick Zab	aneh/7	7	12,5,8,10	0,13,	G29		19,27	7,21,24,22	2,G33
2 1st	t 4:30	UML	1-1	EV	Ma	tt B	row	n (7)		Jon McD	onald/	3			11,10,12	,28,2	7,G3	33	11,4,	.32,16,2,0	i29
3 3rd	d 8:19	UML	2-1	EV GW	Bri	an (Char	nbers	(3)	Andre Le	e/8, R	eid Stefanso	n/10		21,5,26,	19,9,	G33		13,10	0,12,23,2,	G29
##	UMass Lo	well			G	Α	Р	PIM	SOG	+/-	##	Boston U	niversi	tv	1	G	Α	Р	PIM	SOG	+/-
4					0	0	0	0/0	0	E	77.71	Case McCa		c y		0	0	0	0/0	2	-2
_	Chase Bla				0	0	0	0/0	3	+1		David Far	<u> </u>			0	0	0	0/0	1	-1
	Nik Armst		nkade		0	0	0	0/0	1	E	_	Thomas Ja				0	0	0	0/0	0	+1
	Reid Stef		grade		0	1	1	0/0	2	+1	I	Alex Vlasi				0	0	0	0/0	0	E
	Matt Brow				1	0	1	0/0	4	+1	_	Cade Webl				0	0	0	0/0	0	+1
	Jon McDo				0	1	1	0/0	3	+1		Logan Co				0	0	0	0/0	1	E
_	Charlie Le				0	0	0	0/0	2	+1	I	Nick Zabar				0	1	1	0/0	0	E
13	Austin O'F	lourke			0	0	0	0/0	1	E	11	Luke Tuch				0	0	0	0/0	0	-1
14	Ben Meeh	an			0	0	0	0/0	3	E	12	Jamie Arm	strong			1	0	1	0/0	1	E
17	Marek Kor	enčík			0	0	0	0/0	0	E	13	Dylan Pete	rson			0	1	1	0/0	4	E
19	Anthony E	axter			0	0	0	0/0	1	E	15	Markus Bo	guslavs	sky	i	0	0	0	0/0	0	E
21	Brian Cha	mbers			1	0	1	1/2	1	E	16	Robert Ma	strosim	one	i	0	0	0	1/2	2	-1
22	Blake Wel	ls			0	0	0	0/0	1	-1	18	Jay O'Brie	en		i	0	0	0	0/0	0	E
23	Zach Kais	ser			0	0	0	0/0	2	E	20	Matthew Q	uercia		i	0	0	0	0/0	1	E
24	Lucas Con	dotta			0	0	0	0/0	2	-1	21	Max Kauf	man			0	0	0	1/2	1	E
25	Nolan Sav	rchuk			0	0	0	0/0	1	E	22	Jake Witko	wski			0	0	0	0/0	2	E
26	Andre Le	e			0	1	1	0/0	0	+1	23	Domenick	Fensore	e		0	0	0	0/0	1	-1
27	Seth Bar	ton			0	0	0	0/0	2	E	26	Joseph Car	npoliet	0		0	0	0	0/0	0	E
28	Connor So	dergren			0	0	0	0/0	0	+1	32	Wilmer Sk	oog			0	0	0	0/0	1	-1
1	G Logan N	leaton						Did No	ot Play		29	G Drew C	ommes	sso		0	0	0	0/0	0	-1
31	G Owen S	avory						Did No	ot Play		30	G Ashton A	Abel						Did Not	t Play	
33	G Henry	Welsch			0	0	0	0/0	0	+1	31	G Vinny Du	ıplessis						Did Not	t Play	
UMas	s Lowell To	otals			2	3	5	1/2	29	+1	Bost	on University	/ Totals			1	2	3	2/4	17	-1
##	Goaltend	ing			MI	N	G/	1	2 3	Saves	##	Goaltendin	g			М	IN	G	A 1	2 3	Saves
33	Henry Wel	sch (W, 5	5-4-0)		59:	51	1	4	10 2	16	29	Drew Comm	nesso (l	L, 6-2-1)		58	:34	1	2 11	6 10	27
Empt	y Net				0:0	9	0				Emp	y Net				1:	26)		
Drd	Plaver			Team	N	lin	Tn	fracti	on	Time	Drd	Player		Te	am	Min	1	Infr	action		Time

12:27

19:48

3rd

Max Kaufman

ВU

Hooking

4:45

Robert Mastrosimone Boarding New Records: UMass Lowell 9-8-1, Boston University 10-4-1

UML

Holding

Notes: Hockey East Quarterfinal

Brian Chambers

2nd





College Hockey Box Score (Final) New Hampshire at Boston College Sunday, March 14, 2021

Referees: Charles Hanafin

Linesmen:

4:30 6:54 Game Start:

Peter Schlittenhardt Game End: 6:54
Kyle Richetelle Game Length: 2:24
Kevin Briganti Attendance: 0

Sco	orin	g		1st	2r	ıd	3rd		Fina	al :	Shots	on	Goal		1st	2nd	3rd	SOG				PF	Р	P %	PIN	SHGF
Nev	w Ha	ampshire		0	2		0		2		New H	lam	oshire		9	15	13	37	New Har	npshire		0/2	2 .	000	4/8	0
Bos	ston	College		3	(0		3		Bosto	n Co	llege		14	12	10	36	Boston C	College		0/4	1 .	000	2/4	0
#	Prd	Time	Team	ı Sco	ore	Тур	ре	Sc	core	d By	/			Assists						Offens	e On	Ice		Def	ense	On Ice
1	1st	5:35	ВС	1-0		ΕV		ΑI	ex N	lewh	ook (5)		Matt Bo	ldy/15	, Drew	Helles	on/11		18,12,5,	4,G30)		16,3	3,14,28	G31
2	1st	7:30	ВС	2-0		ΕV		Mi	ike F	lardı	man (9)		Eamon	Powell	/12, M	att Bold	y/16		19,7,12,	18,2,	G30		16,	19,28,5	18,G31
3	1st	8:25	ВС	3-0		EV (GW	Ni	kita	Nest	erenl	(o (8	3)	Colby A	mbros	io/8, M	arshall	Warren/	8	13,27,5,	11,4,	G30		11,5	5,8,9,23	,G31
4	2nd	6:22	UNH	1-3		ΕV		Er	ic M	acAc	lams	(5)		Kohei S	ato/7,	Ryan \	/errier/	8		19,3,27,	16,18	,G31		17,:	15,6,26	3,G30
5	2nd	8:56	UNH	2-3		ΕV		Lu	ıke F	Reid	(3)			Eric Ma	Adam	ıs/5, Ca	am Gen	dron/4		27,18,21	,19,1	0,G3	1	12,	18,19,3	6,G30
-	##	New Har	npshir	'e				G	Α	Р	PIM	1	SOG	+/-		## Bos	ston Co	ollege		G	Α	Р	PΙ	M	SOG	+/-
Г	3	Ryan Ve	rrier					0	1	1	1/2		2	E		2 Mic	hael K	arow		0	0	0	0/	′0	3	+1
Г	5	William	MacKii	nnon				0	0	0	0/0	T	1	-2		3 Jac	k St. Iv	any		0	0	0	0/	′0	5	-2
Г	6	Lucas Hei	rrmann	ı			İ	0	0	0	0/0		1	E		4 Dre	w Helle	son		0	1	1	0/	′0	2	+2
	7	Alec Sem	andel					0	0	0	0/0		0	Е		5 Mai	rshall W	/arren		0	1	1	0/	′0	1	+2
	8	Nikolai Je	nson					0	0	0	0/0		3	-1		6 Tim	Lovell			0	0	0	0/	′0	0	-2
	9	Angus Cr	ooksha	nk				0	0	0	0/0		4	-1		7 Ear	non Po	well		0	1	1	0/	′0	1	+1
	10	Kalle Erik	sson					0	0	0	0/0		4	+1		10 Mit	ch Andr	es		0	0	0	0/	′0	0	E
	11	Jackson F	ierson					0	0	0	0/0		3	-1		11 Jac	k McBa	in		0	0	0	0/	0	3	+1
_	_	Eric Espo						0	0	0	0/0		2	E		12 Ma	tt Bold	у		0	2	2	0/	0	2	+1
_	-	Tyler Wa						0	0	0	0/0		2	-1		13 Nik	ita Nesi	erenko		1	0	1	0/	_	3	+1
L	16	Filip Eng	arås					0	0	0	0/0		2	-1		15 Tre	vor Kur	ntar		0	0	0	0/		2	-1
L	-	Kohei Sat						0	1	1	0/0	_	3	+1	-	_	nny We			0	0	0	1/	_	0	-1
lacksquare	-	Eric MacA					_	1	1	2	0/0	_	3	+1		_	x New			1	0	1	1/	_	2	+1
L	- 1	Patrick (_	0	0	0	0/0	_	1	E	-	_	ce Hard			1	0	1	0/	_	3	E
L	-	Cam Gen					_	0	1	1	0/0	_	1	+1	-		ey Carı			0	0	0	0/	_	2	E
L	-	Charlie Ke					_	0	0	0	1/2	_	1	-1	╨	_	rick Gil			0	0	0	0/	_	2	E
L	-	Luke Reic					_	1	0	1	0/0	_	3	+2	╨	_	rc McLa			0	0	0	0/	_	0	E
H	_	Benton M					_	0	0	0	0/0	_	1	-2		_	rison R			0	0	0	0/	-	2	-1
H	-	Joseph Ci					_	0	0	0	0/0	_	0	E	-1	_	by Amb			0	1	1	0/	_	3	+1
\vdash	-	G Jeremy						_	0		Did N	- 4		1 4			•	r Knight	:	0	0	0	0/		0	+1
\vdash	_	G Mike R			-	0	0	0	0/0	_	0	-1			lenry W ack Mot			_				Not				
Bo	35 nch	G Ty Tayl	ur				\dashv	_			Did Λ 2/4	-	idy	1	╬	32 JG J	ack M0	ıdtt					DIα	Not	riay	
\vdash	_	lampshire	Totals				\dashv	2	4	6	4/8	_	37	-1	Bos	ston Co	llege T	otals		3	6	9	2/	4	36	+1
#	7	ioaltendi						MI		GA	1	2	3	Saves	#	1	tendin			- 1	MI	_	GA		2 3	Saves
-	_	like Robin		, 5-12·	-3)		_	59:	_	3	11	12	10	33	-	_		ght (W,	16-2-1)		60:0	-		_	.3 13	-
-	_	Net		_	1:0	_	0					1	1-1		5 - (7											
-	<u> </u>							_							_											

Prd	Player	Team	Min	Infraction	Time	Prd	Player	Team	Min	Infraction	Time
1st	Danny Weight	ВС	2	Hooking	4:22	1st	Alex Newhook	ВС	2	Hooking	12:59
1st	Bench	UNH	2	Too Many Players	5:14	1st	Ryan Verrier	UNH	2	Slashing	13:44
1st	Charlie Kelleher	UNH	2	Slashing	10:58	2nd	Bench	UNH	2	Too Many Players	2:58

New Records: Boston College 17-4-1, New Hampshire 6-14-3

Three Stars: 1. Spencer Knight (Boston College) 2. Nikita Nesterenko (Boston College) 3. Eric MacAdams (New Hampshire)

Notes: Hockey East Quarterfinal



College Hockey Box Score (Final) New Hampshire at Maine Wednesday, March 10, 2021

4:30 6:58 Referees: Walker Houlton Game Start: Jeremy Tufts
Linesmen: Bill Kingdon
Jeff McCorkle Game End:

Game Length: 2:28 Attendance: 0

S	oring			1st	2nd	3rd	Final	Shots on Goa	ıl	1st	2nd	3rd	SOG			PP	PP %	PIM	SHGF
Νe	w Har	npshire		1	3	3	7	New Hampshir	·e	19	12	5	36	New Ham	oshire	2/7	.286	5/10	2
М	aine			0	2	0	2	Maine		7	4	11	22	Maine		0/4	.000	8/16	0
#	Prd	Time	Team	Sco	re T	уре	Scored E	Зу	Assists						Offense O	n Ice	Defe	ense O	ı Ice
1	1st	17:00	UNH	1-0	E'	V	Kalle Erik	sson (6)	Jackson F	Pierson,	/16, An	gus Cro	okshank	:/9	10,9,23,27,1	1,G31	24,12	2,6,29,34	1,G32
2	2nd	2:30	UNH	2-0	PI	P	Eric MacA	dams (4)	Filip Enga	ırås/4,	Ryan V	errier/6	5		19,14,16,3,5	,G31	12,6,	11,18,G	32

														yan vanian	., ,					, , .		
3	2nd	3:16	MNE	1-2	EV		Adr	ien Bi	sson	(2)		Adam Daw	e/9, Si	mon Butala/2	29,6,24	1,34,0	G32		11,1	0,9,27	G31	
4	2nd	3:51	UNH	3-1	EV G\	W	Jac	kson F	Piers	on (9	9)	William Ma	cKinno	n/4	11,9,5,	3,G3	1		24,3	4,6,29	,G32	
5	2nd	5:19	MNE	2-3	EV		Lyn	iden B	Breen	(3)		Jakub Siro	ta/10,	Jack Quinlivan/1	27,7,4,	2,20,	G32		20,5	,6,23,2	7,G31	1
6	2nd	10:21	UNH	4-2	SH		Tyl	er Wa	rd (3	3)		Filip Engar	ås/5		14,16,5	,27,0	G31		34,2	7,14,2	4,2,G3	32
7	3rd	1:00	UNH	5-2	EV		Filip	Enga	arås	(6)		-			16,14,5	,20,9	9,G3	1	14,2	7,26,1	8,7,G3	32
8	3rd	15:54	UNH	6-2	SH EN	V	Luk	e Reio	d (2)			Ryan Verri	er/7		27,6,3,	29,G	31		24,2	20,26,2	9,27,4	1
9	3rd	17:49	UNH	7-2	PP		Luc	as He	rrma	ınn (3)	William Ma	cKinno	n/5, Joseph Cipollone/1	6,5,29,	12,1	7,G3	1	11,4	,2,20,0	32	
	## N	lew Han	npshire			G	Α	Р	P1	[M	SO	G +/-	##	Maine		G	Α	Р	PIM	SO	G	+/-
	_	lyan Ver			_	0	2	2	_	/0	3	+2		Jakub Sirota		0	_	-	0/0	1	_	E
Н	_	Villiam M		n	_	0	2	2	_	/0	3	+2	_	Jack Quinlivan		0	_	1	0/0	1	_	E
	6 L	ucas Her	rmann			1	0	1		/2	2	E	6	Simon Butala		0	1	1	2/4	1		-1
	8 N	likolai Jei	nson			0	0	0	0,	/0	0	E	7	Tristan Poissant		0	0	0	0/0	0	\dashv	Е
	9 A	ngus Cro	okshan	k		0	1	1	1,	/2	4	+2	11	Donavan Villeneuve-Houle		0	0	0	0/0	1		Е
Г	10 K	alle Eriks	sson		Ì	1	0	1	1,	/2	4	E	12	Ben Poisson		0	0	0	1/2	1		-1
	11 J	ackson P	ierson		Ì	1	1	2	0,	/0	2	+1	13	Zachary Aughe		0	0	0	1/2	0		Е
	12 E	ric Espos	ito			0	0	0	1,	/2	2	E	14	Jacob Schmidt-Svejstrup		0	0	0	1/2	0		-2
	14 T	yler Wa	rd			1	0	1	0,	/0	2	+2	15	Brady Gaudette		0	0	0	0/0	1		Е
	16 F	ilip Eng	arås			1	2	3	1,	/2	2	+2	17	AJ Drobot		0	0	0	0/0	0		Е
	17 C	arsen Ri	chels			0	0	0	0,	/0	0	E	18	JD Greenway		0	0	0	0/0	3		-1
	18 K	ohei Sat	0			0	0	0	0,	/0	0	E	20	Veli-Matti Tiuraniemi		0	0	0	1/2	1		Е
	19 E	ric MacA	dams			1	0	1	0,	/0	3	E	22	Dawson Bruneski		0	0	0	0/0	1		Е
	20 P	atrick G	irasso			0	0	0	0,	/0	2	E	24	Adam Dawe		0	1	1	0/0	2		-3
	21 0	am Geno	dron			0	0	0	0,	/0	1	E	26	Cameron Spicer		0	0	0	0/0	0		-2
	23 C	harlie Ke	lleher			0	0	0	0,	/0	3	E	27	Lynden Breen		1	0	1	1/2	2		-2
	27 L	uke Reid				1	0	1	0,	/0	2	+1	29	Adrien Bisson		1	0	1	0/0	3		-2
	_	enton M			_	0	0	0		/0	0	E	30	Emil Westerlund		0	0	0	1/2	1	\perp	E
\vdash	_	oseph Ci _l				0	1	1		/0	1	+1		Eduards Tralmaks		0	0	0	0/0	3	_	-2
\vdash	_	Jeremy				-		- 1	Did		1		1-	G Victor Ostman		0	0	0	0/0	0		-2
\vdash	_	i Mike R		n		0	0	0		/0	0	+3	35	G Matthew Thiessen					Did No	ot Play		
\vdash	_	Ty Taylo				1				Not I	1		<u> </u>			_				1		
	7	mpshire				7	9	16	5/	10	36	+3	-	e Totals		2	4	6	8/16	2:	2	-3
-	_	paltendi					М	IN	GΑ	1	2 3	Saves	_	Goaltending		MIN	<u> </u>	GΑ	1	2 3	Sa	aves
	31 Mi	ke Robin	son (W,	5-11-3			60	:00	2	7	2 11	20	_	Victor Ostman (L, 3-6-1)	_	58:4	-	6	18	9 2	_ :	29
													Emp	ty Net		1:18	3	1				

Prd	Player	Team	Min	Infraction	Time	Prd	Player	Team	Min	Infraction	Time
1st	Emil Westerlund	MNE	2	Slashing	3:05	2nd	Kalle Eriksson	UNH	2	Holding	10:05
1st	Zachary Aughe	MNE	2	Elbowing	12:29	2nd	Ben Poisson	MNE	2	High-Sticking	18:22
1st	Filip Engarås	UNH	2	Hooking	14:19	3rd	Jacob Schmidt-Svejstrup	MNE	2	Boarding	8:46
1st	Simon Butala	MNE	2	Boarding	19:16	3rd	Eric Esposito	UNH	2	Slashing	12:02
2nd	Veli-Matti Tiuraniemi	MNE	2	Interference	1:36	3rd	Angus Crookshank	UNH	2	Holding	14:36
2nd	Lucas Herrmann	UNH	2	Roughing	3:07	3rd	Simon Butala	MNE	2	Roughing	17:14
2nd	Lynden Breen	MNE	2	Roughing	3:07						

New Records: New Hampshire 6-13-3, Maine 3-11-2
Three Stars: 1. Filip Engaras (New Hampshire) 2. Lynden Breen (Maine) 3. Mike Robinson (New Hampshire)
Notes: Hockey East Opening Round



College Hockey Box Score (Final) Vermont at UMass Lowell Wednesday, March 10, 2021

Referees: Geoffrey Miller

Game Start: 3:00 Terrence Murphy Game End:

Game Length: 2:33 Linesmen: Kevin Briganti Nicholas Briganti **Attendance:** 0

Scoring	1st	2nd	3rd	Final	Shots on Goal	1st	2nd	3rd	SOG		PP	PP %	PIM	SHGF
Vermont	1	1	1	3	Vermont	11	8	4	23	Vermont	0/5	.000	6/12	1
UMass Lowell	0	4	1	5	UMass Lowell	5	10	16	31	UMass Lowell	1/5	.200	6/12	0

UI	Mas	s Lov	vell	0	4		1	5		UM	lass	Lov	vell		5		10 10	5	31	UM	ass Lowel			1/5	5 .	200)	6/12	<u>:</u>	0
#	Pr	rd	Time	Team	Score	Ту	ре	S	core	ed By	/			Assi	sts						Offe	nse	On	Ic	е	Ţ	Defe	ıse	On :	Ice
1	1s	t	17:29	VER	1-0	ΕV	,	Ja	ıcqu	es Bo	ouqu	ot	(2)	Alex	Espo	sito/	2, Vlad [Dzh	ioshvil	i/4	17,2	2,6,10	,27,	G3	5	٤	3,21,2	4,11	,27,0	331
2	2n	nd	2:50	UML	1-1	ΕV	,	N	olan	Saw	chuk	(1	.)	Andr	e Lee	/7, F	Reid Stef	ans	on/9		25,5,	23,26	,9,0	31		1	5,28,2	6,4,	21,G3	35
3	2n	nd	9:13	UML	2-1	ΕV	,	Aı	ntho	ny B	axte	r (1	L)	Char	lie Le	ie Levesque/4, Ben Meehan/8 19,12,14,10,			0,28	8,G	31	1	27,25,	21,9	,17,0	335				
4	2n	nd	10:54	UML	3-1	PP		М	att l	Brow	n (5))		Char	arlie Levesque/5, Seth Barton/8 12,10,11,),11,2	4,2	7,G	31	9	,22,5	,4,G	35					
5	2n	nd	14:41	UML	4-1	ΕV	′ GW	М	att I	Brow	n (6))		Anth	thony Baxter/2 10,5,19,2			19,28	,26,	,G3	1	7	7,29,1	2,27	,4,G:	35				
6	2n	nd	19:24.0	VER	2-4	SH	1	Bı	ryce	Misle	ey (1	1)		-	9,22,27,			27,2,0	G35			21,5,26,9,14,G31								
7	3r	d	3:05	UML	5-2	ΕV	,		_	Barto	_	_		Jon	McDonald/7, Blake Wells/2 27,11,2			,28,2	2,12	2,G	31	1	22,21,27,9,6,G35							
8	3r	d	3:32	VER	3-5	ΕV		Si	moı	n Boy	/ko (2)		Chris	stian I	Ever	s/3				7,6,1	7,27,	21,0	35		9	,5,26	,23,	17,G:	31
Ħ	##	± Ve	rmont	,	,		G	Α	Р	PI	ſΜ		SOG	+/-		##	UMass	Lov	vell		,	G	: [/	Α	Р	P	IM	S	OG	+/-
H		-	rter Long				0	0	0	0/		H	0	+1		4	Sam Kn					0	_	0	0		/0		1	E
Н		_	ven Gran	ıt			0	0	0	0/		H	0	-2		_	Chase B					0	-	0	0		./2		2	E
Н		+-	ristian E				0	1	1	1/		H	3	-1	-	_	Nik Arm			nakade	<u> </u>	0	_	0	0		/2		2	-1
H		-	drew Luca				0	0	0	0/		H	0	+1	_	_	Reid Ste			-g.taac		0	-	1	1		/0		0	-1
H			non Boyk				1	0	1	0/		H	2	E	_	_	Matt Br					2	-	0	2		/0		3	+2
Н		_	ce Misley				1	0	1	0/			2	-1	_	11	Jon Mc	Doi	nald				+	1	1		/0		2	E
H	10	_	d Dzhio				0	1	1	4/		Н	1	+1	_	12	Charlie	Le	vesqu	e		0	-	2	2		/0		1	+2
Н	12	2 Nic	Hamre				0	0	0	0/		Т	0	-1	┰	14	Ben Mee	ha	n ·			0		1	1	0	/0		1	E
Н	14	4 Ace	Cowans				0	0	0	0/	/0	Т	0	E		16	Josh Lat	ta				0	1	0	0	C	/0	-	0	E
Н	16	6 Will	l Zaperni	ck			0	0	0	0/	/0	Т	0	E		17	Marek K	ore	nčík			0	1	0	0	C	/0		1	-1
Г	17	7 Jac	ques Bo	uquot			1	0	1	0/	/0	Т	3	+1	_	19	Anthony	Ва	xter			1		1	2	1	/2		3	+2
Г	2:	1 Tris	stan Mulli	n			0	0	0	0,	/0	Т	5	-2		21	Brian Ch	nam	bers			O	1	0	0	С	/0		3	-2
Г	22	2 Ale	x Espos	ito			0	1	1	0,	/0	П	1	+1		22	Blake W	ells				0		1	1	С	/0		1	+1
Г	24	4 Bria	an Kelly				0	0	0	0,	/0	П	2	E		23	Zach Ka	ise	-			0	1	0	0	С	/0		1	E
Г	2!	5 Dov	var Tinlin	g			0	0	0	0,	/0	П	1	-1		24	Lucas C	ond	otta			0	1	0	0	С	/0		2	-1
Г	26	6 Ray	y Vitolins				0	0	0	0,	/0	Г	2	-1		25	Nolan S	awo	huk			1	1	0	1	С	/0	:	2	+1
	27	7 Cor	ry Thoma	s			0	0	0	0,	/0		0	E		26	Andre L	ee				0		1	1	1	./2		1	Е
	28	8 Will	liam Lem	ay			0	0	0	0,	/0		1	-1		27	Seth Ba	irto	n			1		1	2	С	/0		3	E
	29	9 Dal	llas Come	eau			0	0	0	1/	/2		0	-1		28	Connor	So	dergr	en		C		0	0	2	:/4		2	+3
	30	0 G M	∙att Beck							Did	Not	Pla	ay .			1	G Logan	Ne	aton						E	از	Not F	Play		
	3!	5 G G	Gabe Car	riere			0	0	0	0,	/0		0	-1		31	G Ower	ı Sa	vory			0		0	0	C	/0	(0	+1
L																33	G Henry	W	elsch						L	Эid	Not F	Play		
V	'erm	nont 1	Totals				3	3	6	6/	12	L	23	-1	l	Mas	s Lowell	Tot	als			5	<u> </u>	9	14	6,	/12	3	1	+1
L	##	-	ltending				_	MIN	_	GA	_	2	3	Saves	<u> </u>	_	Goalter					-	1IN	_	GΑ	+	1 2	_	_	Saves
L		-	e Carrier	e (L, 0-5	-0)		_	8:33	3	5	5	6	15	26	_ _		Owen Sa	ove	ry (W,	4-3-1))	-	9:4	_	3	Į.	10 7	' 3	丰	20
E	mp	ty Ne	t					1:27		0					<u> </u> E	mpt	y Net					0	:16	,	0	L			丄	
Pi	rd	Playe	er		Tea	nm	Min	Inf	rac	tion				Tim	еР	rd	Player				Team	Mii	1	I	nfrac	tio	n			Time
15	st	Conn	or Soder	gren	UM		2	Hod	okin	g				8:2	.0 21	nd	Dallas (Con	neau		VER	2		Т	rippin	ıg				10:28
15	st	Vlad	Dzhioshv	ili	VEF	₹	2	Rou	ıghi	ng				11:1	.0 21	nd	Andre L	ee			UML	2		С	hargi	ng				12:28
15	st	Vlad	Dzhioshv	ili	VEF	₹	2	Hitt	ting	after	the	Wŀ	nistle	11:1	.0 21	nd	Vlad Dz	hio	shvili		VER	2		Т	rippin	ıg				19:05
15	st	Chase	e Blackm	un	UM		2	Rou	ıghi	ng				11:1	.0 3:	d d	Anthon	у В	axter		UML	2		Т	rippin	ıg				4:41
15	st	Conn	or Soder	gren	UM		2	Trip	pin	g				11:2	:5 3ı	d	Christia	ın E	vers		VER	2		s	lashir	ıg				5:11
												_						_								_				

Vlad Dzhioshvili

VER

Interference

13:28

New Records: UMass Lowell 8-8-1, Vermont 1-10-2
Three Stars: 1. Matt Brown (UMass Lowell) 2. Charlie Levesque (UMass Lowell) 3. Jacques Bouquot (Vermont)
Notes: Hockey East Opening Round

1st Nik Armstrong-Kingkade



MEN'S WEEKLY

contact: Brian Smith | bsmith@hockeyeastonline.com | 339.227.2988 | @BriSmiHE The Hockey East Association | 591 North Avenue #2 | Wakefield, MA | 01880

FOR IMMEDIATE RELEASE: MARCH 15, 2021

Four Teams Remain As Wednesday Semifinals Loom

36th Annual Hockey East Tournament Culminates on Saturday

RECENT RESULTS

Wednesday 3/10

Hockey East Opening Round at #7 UML 5, #10 UVM 3 #9 UNH 7 at #8 ME 2

Sunday 3/14

Hockey East Quarterfinals

#7 UML 2 at #2 BU 1 #5 PC 6 at #4 UConn 1 at #3 UMass 4, #6 NU 1 at #1 BC 3, #9 UNH 2

HOCKEY EAST HEADLINES

#1 Boston College earned a 3-2 victory over #9 New Hampshire on Sunday, advancing to the Hockey East Semifinals for the 26th time in program history, the most of any member school. The Eagles scored three times in less than three minutes in the first period, then held on with 35 saves from **Spencer Knight** (Darien, Conn.) who was named a finalist for Hockey East Player of the Year on Sunday. The Eagles will face UMass Lowell in the semifinals.

#7 UMass Lowell won twice to advance to the Hockey East Semifinals for the sixth time in the last seven tournaments, a stretch that includes three Hockey East Tournament championships for the River Hawks. **Matt Brown** (Wood Ridge, N.J.) scored twice in a 5-3 opening round win against Vermont, including the game-winning strike. In the River Hawks' 2-1 quarterfinal victory at Boston University, Brown again found the back of the net to tie the game, 1-1.

#5 Providence skated away with 6-1 victory over #4 UConn on Sunday, backboned by a 40-save performance from sophomore netminder **Jaxson Stauber** (Plymouth, Minn.) **Uula Ruikka** (Oulu, Finland) scored the game-winning goal and added an assist and finished the game with a plus-four on-ice rating.

#3 Massachusetts defended home ice and earned the right to host the Hockey East Semifinals by virtue of a 4-1 win over #6 Northeastern. Player of the Year finalist **Bobby Trivigno** (Setauket, N.Y.) had three points (1g, 2a) and a plus-three rating while **Filip Lindberg** (Espoo, Finland) stopped 25 of 26 shots to backbone the Minutemen. The will welcome the Friars to Amherst on Wednesday night.

Hockey East announced finalists for the three major individual awards for the 2020-21 season. Nominees for Player of the Year are led by **David Farrance** (Victor, N.Y./Boston University), **Spencer Knight** (Darien, Conn.), **Jonny Evans** (North Delta, B.C./UConn), and **Bobby Trivigno** (Setauket, N.Y./Massachusetts). Finalists for Pro Ambitions Rookie of the Year include **Drew Commesso** (Norwell, Mass./Boston University), **Josh Lopina** (Minooka, Ill./Massachusetts) and **Nikita Nesterenko** (Brooklyn, N.Y./Boston College). Top coaches as voted by their peers include **Mike Cavanaugh** (UConn), **Albie O'Connell** (Boston University), and **Jerry York** (Boston College).

The 2021 Hockey East Semifinals will take place on Wednesday, March 17. UMass Lowell will travel to Boston College at 4:30 p.m. while Providence will play at Massachusetts at 7:00 p.m. Both games will air live on NESN in New England and stream worldwide on SportsLive.

2020-21 ARMY ROTC HOCKEY EAST STANDINGS

Rk.	Team	GP	W	L	Т	OW	OL	SW	<u>HEPI</u>
1.	Boston College	21	16	4	1	3	2	0	58.61
2.	Boston University	14	10	3	1	3	1	1	56.38
3.	Massachusetts	22	13	5	4	1	1	1	55.44
4.	UConn	22	10	10	2	1	4	2	52.01
5.	Providence	23	10	8	5	0	0	2	50.80
6.	Northeastern	20	9	8	3	1	0	3	49.94
7.	UMass Lowell	16	7	8	1	1	1	0	48.00
8.	Maine	15	3	10	2	0	1	2	46.66
9.	Merrimack	18	5	11	2	0	1	0	45.38
10.	New Hampshire	21	5	13	3	3	2	2	43.66
11.	Vermont	12	1	9	2	0	0	0	38.02

























ARMY ROTC HOCKEY EAST PLAYER OF THE WEEK

MATT BROWN UMASS LOWELL

Matt Brown (Wood Ridge, N.J.) scored twice in a 5-3 opening round win against Vermont, including the game-winning strike. In the River Hawks' 2-1 quarterfinal victory at Boston University on Sunday, Brown again found the back of the net to tie the game, 1-1. The sophomore forward now has four goals in his last four outings, including two game-winning goals.





BOBBY TRIVIGNO MASSACHUSETTS

Bobby Trivigno (Setauket, N.Y.) factored in on the first three of four goals in UMass' 4-1 Quarterfinals win over Northeastern and was named the game's No. 1 star. He wrapped the postseason opener with three points (1g, 2a) and a plus-three rating. Named a finalist for Hockey East Player of the Year on Sunday, the junior forward assisted on the first two goals of the game and gave the Minutemen a much-needed cushion with his ninth goal of the season (and 75th career point) after the Huskies had cut the UMass lead to 2-1 in the second period.

PRO AMBITIONS ROOKIE OF THE WEEK

NIKITA NESTERENKO BOSTON COLLEGE

Nikita Nesterenko (Brooklyn, N.Y.) scored the game-winning goal for the Eagles in Sunday's Hockey East Quarterfinal match up with New Hampshire, an eventual 3-2 victory for top-seeded Boston College. Earlier in the day, Nesterenko was named a finalist for the Pro Ambitions Rookie of the Year Award after leading all of Hockey East with goals (7), assists (11), points (18), points per game (0.86), and shorthanded goals (1) during the regular season.



HOCKEY EAST DEFENSIVE PLAYER OF THE WEEK

UULA RUIKKA PROVIDENCE

Uula Ruikka (Oulu, Finland) scored the game-winning goal and added an assist in Providence's 6-1 win at UConn on Sunday in the Hockey East Quarterfinals. Ruikka also finished the game with a plus-four on-ice rating.





JAXSON STAUBER PROVIDENCE

Jaxson Stauber (Plymouth, Minn.) stopped 40-of-41 shots in the Friars' 6-1 win at UConn on Sunday in the Hockey East Quarterfinals, good for a 1.00 GAA and .976 save percentage which led all Hockey East goaltenders this week.























HOCKEY EAST WEEKLY TOP PERFORMERS

Spencer Knight, BC (So., G; Darien, Conn.) Kicked out 35 saves in a 3-2 victory over New Hampshire to protect a one-goal lead across the final two periods of the Eagles' Hockey East Quarterfinal win. He was named a finalist for Hockey East Player of the Year on Sunday.

Filip Lindberg, UMass (Jr., G; Espoo, Finland) Stopped 25 of 26 shots and picked up the win against #20 Northeastern in the Hockey East Quarterfinals for a .962 save percentage and a 1.00 goals against average for the week ... Was named the game's No. 2 star.

Brian Chambers, UML (So., F; Weymouth, Mass.) Netted the game-winning goal for the River Hawks at 8:19 of the third period to deliver a Hockey East Quarterfinal victory.

Luke Reid, UNH (Fr., D; Warman, Sask.) Scored a goal in each of New Hampshire's two playoff games, ending his season on the first goal-streak of his career. He netted one of this tallies while shorthanded, was on the ice for five of the Wildcats' nine goals, blocked three shots, and had five shots on net.























HOCKEY EAST SCORING LEADERS

<u>Rk</u>	. Player	Team	Yr.	Pos	GP PPG	G-A-P
1	Jonny Evans	UConn	JR	F	22 1.27	14-14-28
2	Matt Boldy	ВС	SO	F	19 1.26	10-14-24
	Zach Solow	NU	SR	F	20 1.20	11-13-24
	Bobby Trivigno	UMA	JR	F	22 1.09	8-16-24
5	Marc McLaughlin	ВС	JR	F	21 1.10	9-14-23
	Jackson Pierson	UNH	JR	F	21 1.10	8-15-23
7	Tyce Thompson	PC	JR	F	23 0.96	10-12-22
8	Jáchym Kondelík	UConn	JR	F	22 0.95	3-18-21
9	Aidan McDonough	n NU	SO	F	20 1.00	10-10-20
	Oliver Chau	UMA	SR	F	22 0.91	4-16-20
11	Jordan Harris	NU	JR	D	18 1.06	6-13-19
	Jack McBain	ВС	JR	F	21 0.90	6-13-19
	Carson Gicewicz	UMA	SR	F	22 0.86	13- 6-19



STOP IT GOALTENDING LEADERS

<u>Rk.</u>	Name	<u>School</u>	MIN	GA	GAA
1.	Filip Lindberg	UM	558:43	15	1.61
2.	Spencer Knight	ВС	1087:35	36	1.99
3.	Matt Murray	UM	776:27	26	2.01
4.	Jaxson Stauber	PC	1274:46	47	2.21
5.	Connor Murphy	NU	1195:41	53	2.66
– Cor	oference Save Pe	rcentag	e		
	nference Save Pe			S GA	SV%
Rk.		rcentage Sche	ool SV	S GA	SV%
_ Coi Rk. 1. 2.	Name	Sch	SV 223		
Rk. 1.	Name Filip Lindberg	Scho UN BO	ool SV M 223 C 534	15	.937
Rk. 1. 2.	Name Filip Lindberg Spencer Knight	Scho UN BO	M 223 C 534 U 287	15 36	.937 .937



HOCKEY EAST MONTHLY AWARDS

HOCKEY EAST
PLAYER OF THE MONTH
Month Player

Nov./Dec.
January
February

Nov./Dec.
Bobby Trivigno, UMass
David Farrance, BU
Angus Crookshank, UNH
Aidan McDonough, NU

March/April

PRO AMBITIONS
ROOKIE OF THE MONTH

Month Player
Nov./Dec. Josh Lopina, UMass
January Dylan Jackson, NU
February Vinny Duplessis, BU
March/April

STOP IT GOALTENDING
GOALTENDER OF THE MONTH

MonthPlayerNov./Dec.Spencer Knight, BCJanuaryFilip Lindberg, UMassFebruaryFilip Lindberg, UMassMarch/April























HOCKEY EAST WEEKLY AWARDS

HOCKEY	EAST OF THE WEEK	PRO AMBI	TIONS F THE WEEK	HOCKEY I	EAST /E PLAYER OF THE WEEK
Week	Player	Week	Player	Week	Player
Nov. 23	Oliver Chau, UMass	Nov. 23	Cassidy Bowes, UConn	Nov. 23	Aaron Bohlinger, UMass
Nov. 30	Matt Boldy, BC	Nov. 30	Colby Ambrosio, BC	Nov. 30	Drew Helleson, BC
Dec. 7	Matt Boldy, BC	Dec. 7	Alex Jefferies, MC	Dec. 7	Zach Vinnell, MC
	Spencer Knight, BC	Dec. 14	Henry Wilder, BC	Dec. 14	Tomáš Vomáčka, UConn
Dec. 14	Jordan Harris, NU	Dec. 21	Uula Ruikka, PC	Dec. 21	Jaxson Stauber, PC
Dec. 21	Bobby Trivigno, UMass	Dec. 28	Gunnarwolfe Fontaine, NU	Dec. 28	Henry Welsch, UML
Dec. 28	Carson Gicewicz, UMass	Jan. 5	Josh Lopina, UMass	Jan. 5	Tomáš Vomáčka, UConn
Jan. 5	Chase Blackmun, UML	Jan. 11	Dylan Jackson, NU	Jan. 11	Kalle Ericksson, UNH
Jan. 11	Christian Evers, UVM	Jan. 18	Nikita Nesterenko, BC		David Farrance, BU
Jan. 18	Jonny Evans, UConn	Jan. 25	Drew Commesso, BU	Jan. 18	Connor Murphy, NU
Jan. 25	David Farrance, BU	Feb. 1	Hudson Schandor, UConn	Jan. 25	Filip Lindberg, UMass
Feb. 1	Jonny Evans, UConn	Feb. 8	Vinny Duplessis, BU		Jaxson Stauber, PC
Feb. 8	Angus Crookshank, UNH	Feb. 15	Nick Poisson, PC	Feb. 1	Filip Lindberg, UMass
Feb. 15	Matt Boldy, BC	Feb. 22	Luke Tuch, BU	Feb. 8	Tomas Vomacka, UConn
	Aidan McDonough, NU	March 1	Victor Ostman, ME	Feb. 15	Vinny Duplessis, BU
Feb. 22	Marc McLaughlin, BC	March 8	Luke Tuch, BU	Feb. 22	Declan Carlile, MC
March 1	Garrett Wait, UMass	March 15	Nikita Nesterenko, BC	March 1	Patrick Holway, MC
March 8	Matt Boldy, BC			March 8	Victor Ostman, ME
	Jachym Kondelik, UConn			March 15	Uula Ruikka, PC
March 15	Matt Brown, UML				Jaxson Stauber, PC
	Bobby Trivigno, UMass				

	USA Today/USA Hockey Magazine Men's College Hockey Poll - 3/15									
Rk.	School, Pts. (FPV)	Record	LW							
1.	Boston College, 491 (19)	17-4-1	1							
2.	North Dakota, 482 (11)	19-5-1	2							
3.	Minnesota State, 448 (4)	20-3-1	3							
4.	Minnesota, 396	21-6-0	5							
5.	Wisconsin, 385	19-8-1	4							
6.	Michigan, 321	15-9-1	7							
7.	Massachusetts, 305	14-5-4	8							
8.	St. Cloud State, 277	16-9-0	6							
9.	Minnesota Duluth, 241	14-9-2	9							
10.	Quinnipiac, 204	17-6-4	11							
11.	Boston University,	10-4-1	10							
12.	Bemidji State, 142	15-8-3	NR							
13.	Omaha, 82	14-10-1	12							
14.	Providence, 57	11-8-5	NR							
15.	AIC, 47	13-3-0	15							

Other Receiving Votes: Bowling Green, 34; Lake Superior State, 31; Denver, 13; Army, 11; Penn State, 11; Clarkson, 10; Notre Dame, 4; Northeastern, 3; UMass Lowell, 1.

Rk. School, Pts. (FPV)	Record	LW
1. Boston College, 779 (24)	17-4-1	1
2. North Dakota, 772 (14)	19-5-1	2
3. Minnesota State, 709 (2)	20-3-1	3
4. Minnesota, 674	21-6-0	4
5. Wisconsin, 652	19-8-1	5
6. Massachusetts, 562	14-5-4	7
7. Michigan, 561	15-9-1	6
8. St. Cloud State, 528	16-9-0	8
9. Minnesota Duluth, 478	14-9-2	10
10. Quinnipiac, 419	17-6-4	12
11. Boston University, 382	10-4-1	9
12. Omaha, 291	14-10-1	11
13. Bemidji State, 288	15-8-3	15
14. Providence, 270	11-8-5	17
15. AIC, 208	13-3-0	16
16. Bowling Green, 175	20-10-1	13
17. Lake Superior State, 170	17-6-3	18
18. Clarkson, 140	11-7-4	14
19. Army, 106	11-7-4	14
20. Notre Dame, 53	14-13-2	19















Michigan 4.



Western Michigan 6, Canisius 5, Penn State 5, Northern







PNC BANK THREE STARS AWARD

At the conclusion of every Hockey East game, the "PNC Bank Three Stars of The Game" are selected by the members of the media. Season leaders in 2020-21 included:

Player	School	CI.	Pos.
Jonny Evans	UC	JR	F
Spencer Knight	ВС	SO	G
Aidan McDonough	NU	SO	F
Marc McLaughlin	ВС	JR	F
Jaxson Stauber	PC	SO	G
Tyce Thompson	PC	JR	F



WEEKLY PNC BANK THREE STAR REPORT

Wednesday 3/10

Hockey East Opening Round

at #7 UML 5, #10 UVM 3

- 1. Matt Brown, UML
- 2. Charlie Levesque, UML
- 3. Jacques Bouquot, UVM

#9 UNH 7 at #8 ME 2

- 1. Filip Engarås, UNH
- 2. Lynden Breen, ME
- 3. Mike Robinson, UNH

Sunday 3/14

Hockey East Quarterfinals

#7 UML 2 at #2 BU 1

- 1. Brian Chambers, UML
- 2. Matt Brown, UML
- 3. Andre Lee, UML

#5 PC 6 at #4 UConn 1

- 1. Uula Ruikka, PC
- 2. Jaxson Stauber, PC
- 3. Nick Poisson, PC

at #3 UMass 4, #6 NU 1

- 1. Bobby Trivigno, UMass
- 2. Filip Lindberg, UMass
- 3. Jérémie Bucheler, NU

at #1 BC 3, #9 UNH 2

- 1. Spencer Knight, BC
- 2. Nikita Nesterenko, BC
- 3. Eric MacAdams, UNH























2020-21 SEASON SUPERLATIVES

SHUTOUTS

Date	Player	Team	Opponent	Svs	Result
12/4	Spencer Knight	BC	PC	30	W, 3-0
12/5	Spencer Knight	BC	PC	36	W, 9-0
12/19	Matt Murray	UMass	UVM	15	W, 4-0
12/20	Jaxson Stauber	PC	NU	28	W, 5-0
12/30	Matt Murray	UMass	UNH	27	W, 4-0
1/1	Jaxson Stauber	PC	UVM	23	T, 0-0 (OT)
1/1	Tyler Harmon	UVM	PC	33	T, 0-0 (OT)
1/6	Matt Murray	UMass	UNH	21	W, 4-0
1/13	Connor Murphy	NU	UNH	37	W, 7-0
1/22	Jaxson Stauber	PC	UMass	28	T, 0-0 (OT)
1/22	Filip Lindberg	UMass	PC	27	T, 0-0 (OT)
1/28	Tomáš Vomáčka	UConn	PC	37	W, 2-0
1/29	Filip Lindberg	UMass	UML	16	W, 5-0
2/12	Vinny Duplessis	BU	UVM	18	W, 1-0

40 + SAVES

Date	Goalie	Team	Opponent	Svs.	Result
11/20	Tomáš Vomáčka	UConn	UMass	41	L, 1-5
1/2	Tyler Harmon	UVM	PC	46	L, 1-3
1/18	Drew Commesso	BU	UMass	44	W, 4-3 (OT)
2/6	Vinny Duplessis	BU	BC	40	W, 3-1
2/20	Victor Ostman	ME	BC	56	L, 0-3
2/26	Victor Ostman	ME	UConn	40	W, 6-4
2/27	Victor Ostman	ME	UConn	43	L, 2-4
3/5	Jaxson Stauber	PC	UConn	40	L, 3-5
3/5	Tomas Vomacka	UConn	PC	42	W, 5-3
3/14	Jaxson Stauber	PC	UConn	40	W, 6-1

HAT TRICKS:

Date	Player	Team	Opponent	Result
1/4	Chase Blackmun	UML	ME	W, 9-5
1/15	Carter Turnbull	UConn	UNH	W, 6-5 (OT)
1/30	Jonny Evans	UConn	MC	W, 6-2
2/6	Angus Crookshank	UNH	UML	W, 7-6 (OT)
2/12	Aidan McDonough	NU	UNH	W, 6-2
2/13	Jay O'Brien	BU	UVM	W, 5-1
3/5	Jáchym Kondelík	UConn	PC	W, 5-3

OVERTIME GOALS:

Date	Player	Team	Opponent	Result
12/11	Marshall Warren	BC	UConn	W, 4-3 (OT)
1/2	Jackson Pierson	UNH	UConn	W, 2-1 (OT)
1/8	Kalle Eriksson	UNH	BC	W, 4-3 (OT)
1/9	Dylan Jackson	NU	MC	W, 3-2 (OT)
1/10	Marc McLaughlin	BC	UNH	W, 3-2 (OT)
1/15	Carter Turnbull	UConn	UNH	W, 6-5 (OT)
1/18	David Farrance	BU	UMass	W, 4-3 (OT)
1/22	Robert Mastrosimone	BU	ME	W, 3-2 (OT)
2/5	Drew Helleson	BC	BU	W, 4-3 (OT)
2/6	Angus Crookshank	UNH	UML	W, 7-6 (OT)
2/9	Andre Lee	UML	UConn	W, 3-2 (OT)
2/20	Luke Tuch	BU	UConn	W, 3-2 (OT)
2/26	Marc Del Gaizo	UMass	BC	W, 3-2 (OT)

2020-21 INDIVIDUAL HIGHS:

Goals: 4 - Angus Crookshank, UNH, 4g, 1a (2/6 vs. UML)

Assists: 5 - Tyce Thompson, PC, 5a (2/6 vs. MC)

Points: 5 - last by Angus Crookshank, UNH, 4g, 1a (2/6 vs. UML) and Tyce Thompson, PC, 5a, (2/6 vs. MC)

Saves: 56 - Victor Ostman, Maine 56 (2/20/21 at Boston College)

GOAL STREAK:

5:7 - Carson Gicewicz, UMass (12/20-1/2)

ASSIST STREAK:

6:9 - Bobby Trivigno, UMass (12/20-1/6) 6:7 - Matt Boldy, BC (11/27-1/10) 6:7 - Jack McBain, BC (1/23-2/13) 6:7 - Angus Crookshank, UNH (2/6-3/10)

POINT STREAK:

8:12 - Zac Jones, UMass (12/20-1/18)

Team Highs:

Goals: 9 - BC at PC (12/5), UML vs. Maine (1/4) Shots on Goal: 59 (Boston College vs. Maine, 2/20) Consecutive Wins: 5 - Boston College (11/27 - 12/11) Unbeaten streak: 7 - Boston College (1/10 - 2/5)

THE LAST TIME:

A player had four goals:

Angus Crookshank (2/6/21 vs. UML)

In league play: Angus Crookshank (2/6/21 vs. UML)

A rookie had a hat trick:

Logan Hutsko, BC (2/12/18 vs. Harvard)

In league play: Colin White, BC (1/8/16 vs. Providence)

A defenseman had a hat trick:

Chase Blackmun, UML (1/4/21 vs. Maine)

In league play: Chase Blackmun, UML (1/4/21 vs. Maine)

A goaltender recorded 50 saves:

Victor Ostman, Maine 56 (2/20/21 at Boston College)

In league play: Victor Ostman, Maine 56 (2/20/21 at Boston College)

A team won 10 games in a row:

Boston College, 10 (11/2/19 to 1/4/20)

In league play: Boston College, 12 (12/6/13 to 2/22/14)

A team was unbeaten in 10 straight games:

Boston College, 10-0-0 (11/2/19 to 1/4/20)

In league play: Boston College, 13 games (9-0-4, 1/8/16 to 2/26/16) Northeastern, 11 games (10-0-1, 1/15/16 to 2/26/16)

A team recorded 50 shots on goal:

UConn, 52 (2/26/20 vs. Maine)

In league play: UConn, 52 (2/26/20 vs. Maine)

























19

20

MARCH

MAINE

MAINE

MASSACHUSETTS

5 NORTHEASTERN14 NEW HAMPSHIRE (QF)

Boston College 17-4-1 (16-4-1 HE)

W, 4-2

W, 3-0

W, 4-2

W, 3-2

L, 2-3 OT

27	/EMBER MASSACHUSETTS at Massachusetts	W, 4-3 W, 6-3
4 5 11	PROVIDENCE at Providence UCONN at UConn	W, 5-3 W, 9-0 W, 4-3 OT L, 1-3
8 9 16 17 22		L, 3-4 OT W, 3-2 OT W, 2-1 W, 5-3 T, 3-3 OT W, 4-2
2 5 6 12	at Northeastern BOSTON UNIVERSITY at Boston University UMASS LOWELL at UMass Lowell	W, 6-2 W, 4-3 OT L, 1-3 W, 7-1 W, 4-3



Boston University 10-4-1

(10-3-1 HE)

JAN	JANUARY			
8	PROVIDENCE	L, 3-7		
9	at Providence	W, 6-4		
17	at Massachusetts	W, 4-2		
18	MASSACHUSETTS	W, 4-3 OT		
22	MAINE	W, 3-2 OT		
23	MAINE	W, 5-1		

FEE	SRUARY	
2	at Boston College	L, 3-4 OT
5	BOSTON COLLEGE	W, 3-1
12	at Vermont	W, 1-0
13	at Vermont	W, 5-1
20	at UConn	W, 3-2 OT
26	MERRIMACK	L, 2-5
27	at Merrimack	W 4-2

27	at Merrimack	W, 4-2
MAI 6 14	RCH at UMass Lowell UMASS LOWELL (QF)	T, 3-3 OT L, 1-2



UConn 10-11-2 (10-10-2 HE)

20	/EMBER at Massachusetts MASSACHUSETTS	L, 1-5 T, 2-2
11 12 21 23	at Boston College BOSTON COLLEGE UMASS LOWELL at Massachusetts PROVIDENCE	L, 3-4 OT W, 3-1 L, 1-2 L, 2-6 W, 2-0
1 2 15 16 22	NEW HAMPSHIRE NEW HAMPSHIRE at New Hampshire at Boston College BOSTON COLLEGE at Merrimack	W, 2-1 L, 1-2 OT W, 6-5 OT W, 8-3 T, 3-3 OT L, 2-4 W, 6-1 W, 6-2
5 9 12 20 26	at Northeastern at UMass Lowell at Providence BOSTON UNIVERSITY MAINE MAINE	W, 4-1 L, 2-3 OT L, 0-4 L, 2-3 OT L, 4-6 W, 4-2
5	PROVIDENCE PROVIDENCE (QF)	W, 5-3 L, 1-6



Maine 3-11-2 (3-10-2 HE)

DECEMBER			
11	at New Hampshire	T, 1-1 OT	
12	at New Hampshire	L, 2-6	
JAN	IUARY		
3		L, 3-5	
4		L, 5-9	
	at Vermont	L, 4-5	
	at Vermont	W, 4-3	
	at Providence	W, 4-3	
	at Providence	L, 2-3	
	at Boston University	L, 2-3 OT	
23	at Boston University	L, 1-5	
FEB	RUARY		
19	at Boston College	L, 2-4	
20	at Boston College	L, 0-3	
26	at UConn	W, 6-4	
27	at UConn	L, 2-4	
MAF	RCH		
5	at Massachusetts	T, 3-3 OT	
10	NEW HAMPSHIRE (OR)	L, 2-7	



Massachusetts

14-5-4 (13-5-4 HE)

NOVEMBER

20	UCONN	W, 5-1
21	at UConn	T, 2-2 OT
27	at Boston College	L, 3-4
28	BOSTON COLLEGE	L, 3-6

DECEMBER

5	MERRIMACK	W, 3-1
6	at Merrimack	L, 2-3
19	VERMONT	W, 4-0
20	VERMONT	W, 4-1
23	UCONN	W, 6-2
30	at New Hampshire	W. 4-0

JANUARY			
1	at Northeastern	W, 4-3	
2	NORTHEASTERN	W, 5-3	
6	NEW HAMPSHIRE	W, 4-0	
17	BOSTON UNIVERSITY	L, 2-4	
18	at Boston University	L, 3-4 OT	
22	PROVIDENCE	T, 0-0 OT	
23	at Providence	T, 1-1 OT	
29	UMASS LOWELL	W, 5-0	
30	at UMass Lowell	W. 2-1	

FEBRUARY

23	at Providence	W, 8-1
26	at Boston College	W, 3-2 OT

MARCH

5	MAINE	T, 3-3 OT
14	NORTHEASTERN (QF)	W. 4-1



UMass Lowell

9-8-1 (7-8-1 HE)

T, 3-3 OT

W, 5-3

DECEMBER

MARCH

6 BOSTON UNIVERSITY

14 at Boston University (QF) W, 2-1

10 VERMONT (OR)

13 21	PROVIDENCE at UConn	L, 2-4 W, 2-1
3	MAINE MAINE at Massachusetts MASSACHUSETTS	W, 5-3 W, 9-5 L, 0-5 L, 1-2
5 6 9 12 13 19 20 26 27	RUARY NEW HAMPSHIRE at New Hampshire UCONN at Boston College BOSTON COLLEGE at Northeastern NORTHEASTERN at Vermont at Vermont	L, 1-2 L, 6-7 OT W, 3-2 OT L, 1-7 L, 3-4 W, 4-1 L, 0-4 W, 3-1 W, 3-2



Merrimack

5-11-2 (5-11-2 HE)

DECEMBER

5	at Massachusetts	L, 1-3
6	MASSACHUSETTS	W, 3-2
12	at Northeastern	L, 2-8
13	NORTHEASTERN	L, 3-6

JAN	IUARY	
9	at Northeastern	L, 2-3 OT
10	NORTHEASTERN	L, 2-3
16	at Boston College	L, 1-2
17	BOSTON COLLEGE	L, 3-5
22	at New Hampshire	W, 5-2
23	NEW HAMPSHIRE	T, 2-2 OT
29	UCONN	L, 1-6
30	at UConn	L, 2-6

FEBRUARY			
6	PROVIDENCE	L, 1-5	
7	at Providence	W, 3-2	
19	at New Hampshire	T, 3-3 OT	
20	NEW HAMPSHIRE	W, 6-2	
26	at Boston University	W, 5-2	
27	BOSTON UNIVERSITY	L, 2-4	



New Hampshire

6-14-3 (5-13-3 HE)

DECEMBER

11	MAINE	T, 1-1 OT
12	MAINE	W, 6-2
30	MASSACHUSETTS	L, 0-4

JANUARY

1	UCONN	L, 1-2
2	at UConn	W, 2-1 OT
6	at Massachusetts	L, 0-4
8	at Boston College	W, 4-3 OT
10	BOSTON COLLEGE	L, 2-3 OT
13	at Northeastern	L, 0-7
15	at UConn	L, 5-6 OT
16	UCONN	L, 3-8
22	MERRIMACK	L, 2-5
23	at Merrimack	T, 2-2 OT
29	PROVIDENCE	L, 1-5
31	at Providence	L, 2-3

FEBRUARY

- 66	EBRUARY			
5	at UMass Lowell	W, 2-1		
3	UMASS LOWELL	W, 7-6 OT		
12	NORTHEASTERN	L, 2-6		
13	at Northeastern	L, 4-5		
19	MERRIMACK	T, 3-3 OT		
20	at Merrimack	L. 2-6		

MARCH

10	at Maine (OR)	W, 7-2
14	at Boston College (QF)	L, 2-3



Northeastern

9-9-3 (9-8-3 HE)

DECEMBER

12	MERRIMACK	W, 8-2
13	at Merrimack	W, 6-3
19	PROVIDENCE	T, 3-3 OT
20	at Providence	L, 0-5
26	at Vermont	W, 4-1
27	at Vermont	T, 2-2 OT

JANUARY

1	MASSACHUSETTS	L, 3-4
2	at Massachusetts	L, 5-3
9	MERRIMACK	W, 3-2 OT
10	at Merrimack	W, 3-2
13	NEW HAMPSHIRE	W 7-0

FERRIIARY

FEE	SHUARY	
2	BOSTON COLLEGE	L, 2-6
5	UCONN	L, 1-4
12	at New Hampshire	W, 6-2
13	NEW HAMPSHIRE	W, 5-4
19	UMASS LOWELL	L, 1-4
20	at UMass Lowell	W, 4-0
27	PROVIDENCE	L, 2-4
28	at Providence	T, 3-3 OT

MARCH

5	at Boston College	L, 2-4
14	at Massachusetts (QF)	L, 1-4





Providence

11-8-5 (10-8-5 HE)

DECEMBER

	LOLINDLII			
4	at Boston College	L, 1-3		
5	BOSTON COLLEGE	L, 0-9		
13	at UMass Lowell	W, 4-2		
19	at Northeastern	T, 3-3 OT		
20	NORTHEASTERN	W, 5-0		
28	at UConn	L, 0-2		

JANUARY

UANUAIII				
1	VERMONT	T, 0-0 OT		
2	VERMONT	W, 3-1		
8	at Boston University	W, 7-3		
9	BOSTON UNIVERSITY	L, 4-6		
15	MAINE	L, 3-4		
16	MAINE	W, 3-2		
22	MASSACHUSETTS	T, 0-0 OT		
23	at Massachusetts	T, 1-1 OT		
29	at New Hampshire	W, 5-1		
31	NEW HAMPSHIRE	W, 3-2		

FEBRUARY

FEBRUARI			
6	at Merrimack	W, 5-1	
7	MERRIMACK	L, 2-3	
12	UCONN	W, 4-0	
23	MASSACHUSETTS	L, 1-8	
27	at Northeastern	W, 4-2	
28	NORTHEASTERN	T, 3-3 OT	

MARCH

5	at UConn	L, 3-5	
14	at UConn (QF)	W, 6-1	



Vermont 1-10-2 (1-9-2 HE)

DECEMBER

19	at Massachusetts	L, 0-4
20	at Massachusetts	L, 1-4
26	NORTHEASTERN	L, 1-4
27	NORTHEASTERN	T, 2-2 OT

JANUARY

JA	JANUANT			
1	at Providence	T, 0-0 OT		
2	at Providence	L, 1-3		
8	MAINE	W, 5-4		
9	MAINE	L, 3-4		

FEBRUARY

LDIIOAIII				
12	BOSTON UNIVERSITY	L, 0-1		
13	BOSTON UNIVERSITY	L, 1-5		
26	UMASS LOWELL	L, 1-3		
27	UMASS LOWELL	L, 2-3		

MARCH

10	at LIMass	Lowell (OR)	1 3-5

Hockey East Conference Scoring Leaders

					Sco	oring								
					GP	G-A-P	PPG	PIM	PP	SH	GW	HT	+/-	NHL
1	Jonny Evans	UC	JR	F	22	14-14-28	1.27	6/12	2	1	2	1	+10	
2	Matt Boldy	ВС	SO	F	19	10-14-24	1.26	2/4	2	3	2	0	+11	MIN
	Zach Solow	NU	SR	F	20	11-13-24	1.20	11/30	2	1	2	0	+1	
	Bobby Trivigno	UM	JR	F	22	8-16-24	1.09	4/8	1	1	2	0	+11	
5	Marc McLaughlin	ВС	JR	F	21	9-14-23	1.10	3/6	1	3	5	0	+17	
	Jackson Pierson	UNH	JR	F	21	8-15-23	1.10	2/4	3	0	1	0	E	
	Tyce Thompson	PC	JR	F	23	10-12-22	0.96	8/16	3	1	1	0	-3	NJD
	Jáchym Kondelík	UC	JR	F	22	3-18-21	0.95	3/6	3	0	1	1	+2	NSH
9	Aidan McDonough	NU	SO	F F	20	10-10-20	1.00	2/4	6	0	2	1	-2	VAN
11	Oliver Chau Jordan Harris	UM NU	SR JR	F D	22 18	4-16-20	0.91 1.06	1/2	2 4	1 0	1 0	0	+3 -3	MTL
11	Jack McBain	BC	JR	F	21	6-13-19 6-13-19	0.90	4/8 6/12	0	0	1	0	-3 +17	MIN
	Carson Gicewicz	UM	SR	F	22	13-6-19	0.86	12/35	5	0	1	0	+2	ITIN
14	Nikita Nesterenko	BC	FR	F	21	7-11-18	0.86	9/18	0	1	0	0	+14	MIN
	Angus Crookshank	UNH	JR	F	18	9-8-17	0.94	1/2	3	0	1	1	+1	OTT
13	Kalle Eriksson	UNH	SO	D	21	5-12-17	0.81	0/0	4	0	1	0	-13	011
	Matthew Kessel	UM	SO	D	22	9-8-17	0.77	7/14	5	0	1	0	+6	STL
	Josh Lopina	UM	FR	F	22	7-10-17	0.77	6/12	4	0	1	0	+12	
	Zac Jones	UM	SO	D	22	6-11-17	0.77	3/6	2	1	0	0	+8	NYR
	Parker Ford	PC	so	F	23	5-12-17	0.74	7/14	2	0	0	0	+1	
21	David Farrance	BU	SR	D	9	5-11-16	1.78	1/2	2	0	2	0	+3	NSH
	Jay O'Brien	BU	SO	F	14	8-8-16	1.14	4/8	3	0	1	1	+7	PHI
23	Gunnarwolfe Fontaine	NU	FR	F	20	6-9-15	0.75	5/29	3	0	0	0	-5	NSH
	Grant Jozefek	NU	SR	F	20	3-12-15	0.75	8/16	2	0	0	0	+3	
	Mike Hardman	BC	SO	F	21	8-7-15	0.71	7/14	1	0	1	0	+3	
	Patrick Grasso	UNH	SR	F	21	7-8-15	0.71	1/2	5	0	1	0	-7	
	Garrett Wait	UM	JR	F	22	7-8-15	0.68	4/8	1	0	1	0	+11	
			De	efe		an Scorin	_							
				_	GP	G-A-P	PPG	PIM	PP	SH	GW	HT	+/-	NHL
	Jordan Harris	NU	JR	D	18	6-13-19	1.06	4/8	4	0	0	0	-3	MTL
2	Kalle Eriksson	UNH	SO	D	21	5-12-17	0.81	0/0	4	0	1	0	-13	CTI
	Matthew Kessel	UM UM	S0 S0	D D	22 22	9-8-17 6-11-17	0.77 0.77	7/14 3/6	5 2	0 1	1 0	0	+6	STL NYR
_	Zac Jones David Farrance	BU	SR	D	9	5-11-17	1.78	3/6 1/2	2	0	2	0	+8 +3	NSH
	Drew Helleson	BC	SO	D	19	4-10-14	0.74	4/8	1	0	1	0	+21	COL
	Eamon Powell	BC	FR	D	21	2-11-13	0.62	3/6	1	0	0	0	+15	TBL
,	Michael Callahan	PC	JR	D	23	3-10-13	0.57	5/10	1	0	1	0	-1	ARI
9	Jayden Struble	NU	SO	D	17	2-9-11	0.65	11/33	0	0	0	0	Ē	MTL
-	John Spetz	UC	FR	D	21	3-8-11	0.52	4/8	1	0	0	0	+4	
11	Declan Carlile	MC	SO	D	14	2-8-10	0.71	5/10	1	0	0	0	Е	
	Marc Del Gaizo	UM	JR	D	20	2-8-10	0.50	2/4	0	0	1	0	+15	NSH
	Aaron Bohlinger	UM	FR	D	22	0-10-10	0.45	2/4	0	0	0	0	Е	
14	Chase Blackmun	UML	JR	D	15	6-3-9	0.60	3/6	2	0	0	1	Е	
	Zach Vinnell	MC	SO	D	16	3-6-9	0.56	3/6	2	0	0	0	Е	
	Patrick Holway	MC	SR	D	18	3-6-9	0.50	11/22	0	0	2	0	-3	DET
	Marshall Warren	BC	SO	D	20	2-7-9	0.45	7/25	0	0	1	0	+16	MIN
	Carter Berger	UC	SO	D	20	1-8-9	0.45	3/6	0	0	0	0	+3	FLA
	Ben Mirageas	PC	SR	D	23	1-8-9	0.39	8/16	1	0	0	0	+7	NYI
					chm-	n Scoring								
			r	-re	Snma _{GP}	n Scoring	PPG	PIM	PP	SH	GW	нт	+/-	NHL
1	Nikita Nesterenko	ВС	FR	F	21	7-11-18	0.86	9/18	0	1	0	0	+14	MIN
	Josh Lopina	UM	FR	F	22	7-10-17	0.77	6/12	4	0	1	0	+12	
	Gunnarwolfe Fontaine	NU	FR	F	20	6-9-15	0.75	5/29	3	0	0	0	-5	NSH
	Dylan Jackson	NU	FR	F	20	5-9-14	0.70	4/8	0	0	2	0	+2	
	Colby Ambrosio	ВС	FR	F	21	7-7-14	0.67	3/6	1	1	0	0	+10	COL
	Hudson Schandor	UC	FR	F	21	6-8-14	0.67	5/10	2	0	2	0	+4	
7	Eamon Powell	ВС	FR	D	21	2-11-13	0.62	3/6	1	0	0	0	+15	TBL
8	Ty Jackson	NU	FR	F	20	7-5-12	0.60	7/14	2	0	1	0	+4	
9	John Spetz	UC	FR	D	21	3-8-11	0.52	4/8	1	0	0	0	+4	
	Nick Poisson	PC	FR	F	22	4-7-11	0.50	5/21	0	0	1	0	-1	
11	Alex Jefferies	MC	FR	F	12	4-6-10	0.83	1/2	2	0	0	0	-4	NYI
	Luke Tuch	BU	FR	F	14	6-4-10	0.71	5/10	0	0	2	0	+2	MTL
	Lynden Breen	ME	FR	F	15	2-8-10	0.67	2/4	0	0	0	0	-8	
	Trevor Kuntar	ВС	FR	F	20	6-4-10	0.50	9/29	1	0	1	0	+5	BOS
	Aaron Bohlinger	UM	FR	D	22	0-10-10	0.45	2/4	0	0	0	0	Е	

Hockey East Conference Scoring Leaders

	CR	<u>= y</u>	La	<u> </u>	CU		CIC	ince Scoring	LCa	uei	<u> </u>			
Goal Scoring					GP	G	GPG	Assist Scoring				GP	Α	APG
1 Jonny Evans		UC	JR	F	22	14	0.64	1 Jáchym Kondelík	UC	JR	F	22	18	0.82
2 Carson Gicewicz		UM	SR	F	22	13	0.59	2 Oliver Chau	UM	SR	F	22	16	0.73
3 Zach Solow		NU	SR	F	20	11	0.55	Bobby Trivigno	UM	JR	F	22	16	0.73
4 Matt Boldy		ВС	SO	F	19	10	0.53	4 Jackson Pierson	UNF	l JR	F	21	15	0.71
Aidan McDonough		NU	SO	F	20	10	0.50	5 Matt Boldy	ВС	SO	F	19	14	0.74
Tyce Thompson		PC	JR	F	23	10	0.43	Marc McLaughlin	ВС	JR	F	21	14	0.67
7 Angus Crookshank		UNH	JR	F	18	9	0.50	Jonny Evans	UC	JR	F	22	14	0.64
Marc McLaughlin		BC	JR	F	21	9	0.43	8 Jordan Harris	NU	JR	D	18	13	0.72
Carter Turnbull		UC	JR	F	22	9	0.41	Zach Solow	NU	SR	F	20	13	0.65
Matthew Kessel		UM	SO	D	22	9	0.41	Jack McBain	BC	JR	F	21	13	0.62
11 Jay O'Brien		BU	S0	F	14	8	0.41	11 Grant Jozefek	NU	SR	F	20	12	0.60
•				F							D D			
Mike Hardman		ВС	SO		21	8	0.38	Kalle Eriksson	UNF			21	12	0.57
Jackson Pierson Bobby Trivigno		UNH UM	JR JR	F F	21 22	8 8	0.38 0.36	Tyce Thompson Parker Ford	PC PC	JR SO	F F	23 23	12 12	0.52 0.52
Power Play Goals								Dower Play Points						
Power Play Goals		NII I	60	_	GP	G	GPG	Power Play Points	NILI	CD E	GP		G-A-P	PPG
1 Aidan McDonough		NU	SO CD	F	20	6	0.30	1 Zach Solow	NU	SR F	20		-11-13	0.65
2 Patrick Grasso		UNH		F	21	5	0.24	Kalle Eriksson	UNH	SO D	21		4-9-13	0.62
Matthew Kessel		UM	SO	D	22	5	0.23	3 Jackson Pierson	UNH	JR F	21		3-9-12	0.57
Carson Gicewicz		UM		F	22	5	0.23	4 Jordan Harris	NU	JR D	18		4-7-11	0.61
5 Alex Newhook		BC	SO	F	9	4	0.44	Patrick Grasso	UNH	SR F	21		5-6-11	0.52
Jordan Harris		NU	JR	D	18	4	0.22	6 Aidan McDonough	NU	SO F	20		6-4-10	0.50
Kalle Eriksson		UNH	SO	D	21	4	0.19	Grant Jozefek	NU	SR F	20		2-8-10	0.50
Carter Turnbull		UC	JR	F	22	4	0.18	Jonny Evans	UC	JR F	22		2-8-10	0.45
Josh Lopina		UM	FR	F	22	4	0.18	9 Oliver Chau	UM	SR F	22		2-7-9	0.41
10 9 Players Tied With						3		10 3 Players Tied With				8	Points	
Shorthanded Goals					GP	G	GPG	Game-Winning Goal	ls			GI	• G	GPG
1 Matt Boldy		ВС	SO	F	19	3	0.16	1 Marc McLaughlin		ВС	JR F	2:	1 5	0.24
Marc McLaughlin		ВС	JR	F	21	3	0.14	2 14 Players Tied With					2	
3 Logan Cockerill		BU	SR	F	10	2	0.20	,,,,,,,,,,,,,,,,,,,,,,,,,,,,,,,,,,,,,,,						
Eduards Tralmaks		ME	SR	F	11	2	0.18							
Filip Engarås		UNH	JR	F	20	2	0.10							
6 14 Players Tied With			5	•		1	0.10							
Plus-Minus					GP		+/-	Hat Tricks					GP	нт
1 Drew Helleson		ВС	SO	D			+21	1 Jay O'Brien		BU	so	F	14	1
2 Jack McBain		BC	JR	F	21		+17	Chase Blackmun		UML	JR	D.	15	1
Marc McLaughlin		BC	JR	F	21		+17	Angus Crookshank		UNH	JR	F	18	1
4 Marshall Warren		BC	SO				+16	•			SO	F	20	1
5 Marc Del Gaizo		UM	JR	D			+15	Aidan McDonough		NU UC	JR	F	22	1
		BC	FR	D	21		+15	Jonny Evans Carter Turnbull		UC	JR	г Е	22	
Eamon Powell												Г		1
7 Nikita Nesterenko		BC	FR	F	21		+14	Jáchym Kondelík		UC	JR	F	22	1
8 Michael Karow		ВС	SR				+13							
Colin Felix		UM	JR	D			+13							
10 Patrick Giles Josh Lopina		BC UM	JR FR	F F	21 22		+12 +12							
								Eaco-Off Dorsonton						
Blocked Shots	шс	ED		P	BLK	•	BLK/G	Face-Off Percentage		חו ו	_	FW 74	FL 44	FO %
1 John Spetz	UC	FR		21	51		2.43	1 Reid Stefanson	UM			74	44	.627
2 Declan Carlile	MC	SO		.4	44		3.14	2 Max Newton	MC	SR		107	73	.594
3 Cam McDonald	PC	SO		22	38		1.73	3 Artem Shlaine	UC	FR		147	101	.593
4 Michael Karow	BC	SR		21	36		1.71	4 Nick Poisson	PC	FR	F	47	33	.588
5 Michael Callahan	PC	JR	D 2	23	34		1.48	5 Carson Gicewicz	UM	SR	F	53	38	.582
6 Dominic Dockery	MC	SR	D 1	.8	33		1.83	6 Parker Ford	PC	SO	F	270	202	.572
7 Jordan Harris	NU	JR	D 1	.8	31		1.72	7 Jason O'Neill	PC	SR	F	223	169	.569
Adam Karashik	UC	SR	D 2	22	31		1.41	8 Philip Lagunov	UM	SR	F	108	82	.568
9 Drew Helleson	ВС	SO	D 1	.9	30		1.58	9 Matt Boldy	ВС	so	F	82	63	.566
10 Ryan Verrier	UNH			21	29		1.38	10 Lucas Condotta	UM			161		.559
Zac Jones	UM	SO	D 2	22	29		1.32							

Hockey East Conference Goaltending Leaders

					Goals	Agains	t Av	/erage					
					GP	Minutes	GA	GAA	Record	so	Saves	Save %	NHL
1	Filip Lindberg		UM	JR	9	558:43	15	1.61	4-1-4	2	223	.937	MIN
2	Spencer Knight		ВС	so	18	1087:35	36	1.99	15-2-1	3	534	.937	FLA
3	Matt Murray		UM	SR	13	776:27	26	2.01	9-4-0	3	272	.913	
4	Jaxson Stauber		PC	SO	21	1274:46	47	2.21	10-6-5	4	505	.915	
5	Connor Murphy		NU	so	20	1195:41	53	2.66	9-8-3	2	551	.912	
6	Tomáš Vomáčka		UC	JR	22	1333:43	60	2.70	10-10-2	1	622	.912	NSH
7	Drew Commesso		BU	FR	9	522:50	24	2.75	6-1-1	0	287	.923	CHI
8	Henry Welsch		UML	FR	9	476:24	22	2.77	4-4-0	0	187	.895	
9	Zachary Borgiel		MC	FR	15	792:23	41	3.10	4-8-2	0	310	.883	
10	Tyler Harmon		UVM	SR	10	497:52	28	3.37	1-5-2	1	267	.905	
11	Owen Savory		UML	JR	7	387:50	22	3.40	3-3-1	0	117	.842	
12	Mike Robinson		UNH	SR	19	1108:35	64	3.46	4-11-3	0	458	.877	SJS
13	Victor Ostman		ME	FR	10	546:10	32	3.52	3-5-1	0	319	.909	
14	Matthew Thiessen		ME	SO	8	354:52	25	4.23	0-5-1	0	180	.878	VAN
					Sa	ve Perc	enta	age					
					GP	Minutes	GA	GAA	Record	so	Saves	Save %	NHL
1	Filip Lindberg		UM	JR	9	558:43	15	1.61	4-1-4	2	223	.937	MIN
2	Spencer Knight		ВС	so	18	1087:35	36	1.99	15-2-1	3	534	.937	FLA
3	Drew Commesso		BU	FR	9	522:50	24	2.75	6-1-1	0	287	.923	CHI
4	Jaxson Stauber		PC	SO	21	1274:46	47	2.21	10-6-5	4	505	.915	
5	Matt Murray		UM	SR	13	776:27	26	2.01	9-4-0	3	272	.913	
6	Connor Murphy		NU	SO	20	1195:41	53	2.66	9-8-3	2	551	.912	
7	Tomáš Vomáčka		UC	JR	22	1333:43	60	2.70	10-10-2	1	622	.912	NSH
8	Victor Ostman		ME	FR	10	546:10	32	3.52	3-5-1	0	319	.909	
9	Tyler Harmon		UVM	SR	10	497:52	28	3.37	1-5-2	1	267	.905	
10	Henry Welsch		UML	FR	9	476:24	22	2.77	4-4-0	0	187	.895	
11	Zachary Borgiel		MC	FR	15	792:23	41	3.10	4-8-2	0	310	.883	
12	Matthew Thiessen		ME	SO	8	354:52	25	4.23	0-5-1	0	180	.878	VAN
	Mike Robinson		UNH	SR JR	19 7	1108:35 387:50	64 22	3.46 3.40	4-11-3	0 0	458 117	.877 .842	SJS
	Owen Savory		UML	JK	/	387:50		3.40	3-3-1	<u> </u>	117	.642	
Sav	res			GP	SVS/G	Saves	Sh	utouts				GP	Shutouts
1	Tomáš Vomáčka	UC	JR	22	28.3	622	1 3	Jaxson Sta	uber	PC	SO	21	4
2	Connor Murphy	NU	SO	20	27.6	551	2 [Matt Murray	/	UM	SR	13	3
3	Spencer Knight	ВС	SO	18	29.7	534	9	Spencer Kn	ight	ВС	SO	18	3
4	Jaxson Stauber	PC	SO	21	24.0	505	4 I	Filip Lindber	rg	UM	JR	9	2
5	Mike Robinson	UNH	SR	19	24.1	458	(Connor Mur	rphy	NU	SO	20	2
6	Victor Ostman	ME	FR	10	31.9	319	6 ١	Vinny Duple	essis	BU	FR	5	1
7	Zachary Borgiel	MC	FR	15	20.7	310	-	Tyler Harmo	n	UVM	SR	10	1
8	Drew Commesso	BU	FR	9	31.9	287	-	Tomáš Vom	ıáčka	UC	JR	22	1
9	Matt Murray	UM	SR	13	20.9	272							
10	Tyler Harmon	UVM	SR	10	26.7	267							
11	Filip Lindberg	UM	JR	9	24.8	223							
12	Henry Welsch	UML	FR	9	20.8	187							
13	Matthew Thiessen	ME	SO	8	22.5	180							
	Gabe Carriere	UVM	FR	5	24.2	121							
	Owen Savory	UML	JR	7	16.7	117							
	Vinny Duplessis	BU	FR	5	21.4	107							
	Henry Wilder	ВС	FR	3	33.3	100							
	Troy Kobryn	MC	SO	3	24.3	73							
	Ty Taylor	UNH	JR	5	13.8	69							
20	Jere Huhtamaa	MC	SO	3	22.3	67							

Hockey East Conference Team Stats



TEAM OFFENSE

TEAM DEFENSE







POWER PLAY

PENALTY KILL

	Team	Totals	SHA	PP %	Team	Totals	SHF	PK %
1	Northeastern	25/92	1	27.2	1 Massachusetts	82/90	3	91.1
2	Maine	15/63	3	23.8	2 Boston College	72/84	8	85.7
3	Massachusetts	22/94	2	23.4	3 Northeastern	63/75	1	84.0
4	Merrimack	14/66	2	21.2	4 Providence	73/87	1	83.9
5	UMass Lowell	11/54	2	20.4	5 Boston University	49/59	2	83.1
6	Providence	16/84	5	19.0	6 Maine	60/74	3	81.1
7	UConn	18/98	2	18.4	7 Merrimack	58/74	1	78.4
8	New Hampshire	17/98	3	17.3	8 UConn	72/93	3	77.4
9	Boston College	12/76	3	15.8	9 UMass Lowell	45/60	2	75.0
10	Boston University	9/59	1	15.3	10 Vermont	34/46	0	73.9
11	Vermont	5/42	2	11.9	11 New Hampshire	54/84	2	64.3





PENALTY MINUTES

SHOTS ON GOAL

	Team	Games	PIM	PIM/G	Team		Games	SOG	SOG/G
1	Maine	15	229	15.3	1 UConn		22	778	35.4
2	Northeastern	20	241	12.1	2 Provide	ence	23	784	34.1
3	New Hampshire	21	233	11.1	3 Boston	College	21	706	33.6
4	Boston College	21	224	10.7	4 Massa	chusetts	22	712	32.4
5	Boston University	14	149	10.6	5 UMass	Lowell	16	484	30.2
6	UConn	22	230	10.5	6 Merrim	ack	18	513	28.5
7	Merrimack	18	185	10.3	7 New H	ampshire	21	597	28.4
8	UMass Lowell	16	164	10.2	8 Northe	astern	20	552	27.6
9	Providence	23	224	9.7	9 Boston	University	14	369	26.4
10	Vermont	12	115	9.6	10 Maine		15	373	24.9
11	Massachusetts	22	210	9.5	11 Vermor	nt	12	250	20.8





SCORING BY PERIOD

GOALS ALLOWED BY PERIOD

	Team	1st	2nd	3rd	ОΤ	Total	Team	1st	2nd	3rd	ОΤ	Total	
1	Boston College	19	32	28	3	82	1 Boston University	19	9	8	1	37	
2	Massachusetts	23	30	22	1	76	Vermont	16	8	13	0	37	
3	UConn	20	20	28	1	69	3 Massachusetts	9	13	19	1	42	
4	Northeastern	21	25	21	1	68	4 Boston College	11	17	16	2	46	
5	Providence	14	16	33	0	63	5 UMass Lowell	16	20	16	1	53	
6	New Hampshire	17	10	21	3	51	6 Northeastern	18	18	24	0	60	
7	Boston University	20	13	13	3	49	7 Maine	21	13	26	1	61	
8	Merrimack	20	13	14	0	47	Providence	22	21	18	0	61	
9	UMass Lowell	17	10	18	1	46	9 UConn	22	15	22	4	63	
0	Maine	14	11	16	0	41	10 Merrimack	15	22	28	1	66	
.1	Vermont	6	3	8	0	17	11 New Hampshire	22	27	32	2	83	





SPECIAL TEAMS NET

Team	PPF	SHA	PP NET	PPA	SHF	SH NET	ST NET						
1 Massachusetts	22	2	+20	8	3	-5	+15						
2 Northeastern	25	1	+24	12	1	-11	+13						
3 Boston College	12	3	+9	12	8	-4	+5						
4 Maine	15	3	+12	14	3	-11	+1						
5 Boston University	9	1	+8	10	2	-8	0						
6 UConn	18	2	+16	21	3	-18	-2						
Providence	16	5	+11	14	1	-13	-2						
8 Merrimack	14	2	+12	16	1	-15	-3						
9 UMass Lowell	11	2	+9	15	2	-13	-4						
10 Vermont	5	2	+3	12	0	-12	-9						
11 New Hampshire	17	3	+14	30	2	-28	-14						





Hockey East Overall Scoring Leaders

					Sco	oring								
					GP	G-A-P	PPG	PIM	PP	SH	GW	нт	+/-	NHL
1	Jonny Evans	UC	JR	F	23	14-15-29	1.26	6/12	2	1	2	1	+8	
2	Bobby Trivigno	UM	JR	F	23	9-18-27	1.17	4/8	1	1	2	0	+14	
3	Matt Boldy	BC	SO	F	20	10-16-26	1.30	2/4	2	3	2	0	+12	MIN
	Jackson Pierson	UNH	JR	F	23	9-16-25	1.09	2/4	3	0	2	0	E	
5	Zach Solow	NU	SR	F	21	11-13-24	1.14	11/30	2	1	2	0	+1	
_	Tyce Thompson	PC	JR	F	24	11-13-24	1.00	8/16	3	1	1	0	-1	NJD
	Marc McLaughlin	BC UC	JR JR	F F	22 23	9-14-23	1.05	3/6	1	3 0	5	0	+17	NCH
	Jáchym Kondelík Aidan McDonough	NU	SO	F	23 21	4-18-22 10-10-20	0.96 0.95	3/6 2/4	<i>5</i>	0	1 2	1 1	E -3	NSH VAN
9	Oliver Chau	UM	SR	F	23	4-16-20	0.93	1/2	2	1	1	0	-3 +3	VAIN
11	Jordan Harris	NU	JR	D	19	6-13-19	1.00	4/8	4	0	0	0	-5	MTL
	Nikita Nesterenko	BC	FR	F	22	8-11-19	0.86	9/18	0	1	1	0	+15	MIN
	Jack McBain	BC	JR	F	22	6-13-19	0.86	6/12	0	0	1	0	+18	MIN
	Carson Gicewicz	UM	SR	F	23	13-6-19	0.83	12/35	5	0	1	0	+1	
15	Angus Crookshank	UNH	JR	F	20	9-9-18	0.90	2/4	3	0	1	1	+2	OTT
	Matthew Kessel	UM	SO	D	23	9-9-18	0.78	7/14	5	0	1	0	+8	STL
	Zac Jones	UM	SO	D	23	7-11-18	0.78	3/6	2	1	1	0	+9	NYR
	Josh Lopina	UM	FR	F	23	7-11-18	0.78	6/12	4	0	1	0	+15	
	Kalle Eriksson	UNH	SO	D	23	6-12-18	0.78	1/2	4	0	1	0	-12	
	Parker Ford	PC	SO	F	24	6-12-18	0.75	7/14	2	0	0	0	+2	
21	David Farrance	BU	SR	D	10	5-11-16	1.60	1/2	2	0	2	0	+2	NSH
	Jay O'Brien	BU	SO	F	15	8-8-16	1.07	4/8	3	0	1	1	+7	PHI
	Mike Hardman	ВС	SO	F F	22	9-7-16	0.73	7/14	1 1	0	1 1	0	+3	
25	Garrett Wait 7 Players Tied With	UM	JR	Г	23	8-8-16 15 Points	0.70	4/8	1	U	1	U	+14	
23	7 Hayers fred With					15 1011163								
			De	efe	nsen	nan Scorin	g							
					GP	G-A-P	PPG	PIM	PP	SH	GW	HT	+/-	NHL
1	Jordan Harris	NU	JR	D	19	6-13-19	1.00	4/8	4	0	0	0	-5	MTL
2	Matthew Kessel	UM	SO	D	23	9-9-18	0.78	7/14	5	0	1	0	+8	STL
	Zac Jones	UM	SO	D	23	7-11-18	0.78	3/6	2	1	1	0	+9	NYR
_	Kalle Eriksson	UNH	SO CD	D	23	6-12-18	0.78	1/2	4	0	1	0	-12	NGU
	David Farrance Drew Helleson	BU	SR SO	D D	10	5-11-16	1.60 0.75	1/2	2	0	2 1	0	+2 +23	NSH COL
	Eamon Powell	BC BC	FR	D	20 22	4-11-15 2-12-14	0.75	4/8 3/6	1 1	0	0	0	+23	TBL
	Michael Callahan	PC	JR	D	24	3-10-13	0.54	6/12	1	0	1	0	-1	ARI
	Jayden Struble	NU	SO	D	18	2-10-12	0.67	11/33	0	0	0	0	-2	MTL
	John Spetz	UC	FR	D	22	3-8-11	0.50	5/10	1	0	0	0	+3	
	Ben Mirageas	PC	SR	D	24	1-10-11	0.46	10/20	1	0	0	0	+8	NYI
12	Declan Carlile	MC	SO	D	14	2-8-10	0.71	5/10	1	0	0	0	Е	
	Seth Barton	UML	JR	D	18	2-8-10	0.56	1/2	0	0	0	0	-8	DET
	Marshall Warren	ВС	SO	D	21	2-8-10	0.48	7/25	0	0	1	0	+18	MIN
	Marc Del Gaizo	UM	JR	D	21	2-8-10	0.48	2/4	0	0	1	0	+16	NSH
	Ryan Verrier	UNH	JR	D	23	2-8-10	0.43	12/24	0	0	0	0	-2	
	Aaron Bohlinger	UM	FR	D	23	0-10-10	0.43	2/4	0	0	0	0	Е	
			F	re	shma	n Scoring								
			•		GP	G-A-P	PPG	PIM	PP	SH	GW	нт	+/-	NHL
1	Nikita Nesterenko	ВС	FR	F	22	8-11-19	0.86	9/18	0	1	1	0	+15	MIN
	Josh Lopina	UM	FR	F	23	7-11-18	0.78	6/12	4	0	1	0	+15	
3	Gunnarwolfe Fontaine	NU	FR	F	21	6-9-15	0.71	5/29	3	0	0	0	-7	NSH
	Colby Ambrosio	BC	FR	F	22	7-8-15	0.68	3/6	1	1	0	0	+11	COL
5	Dylan Jackson	NU	FR	F	21	5-9-14	0.67	4/8	0	0	2	0	+1	
	Hudson Schandor	UC	FR	F	22	6-8-14	0.64	5/10	2	0	2	0	+2	
	Eamon Powell	ВС	FR	D	22	2-12-14	0.64	3/6	1	0	0	0	+16	TBL
	Nick Poisson	PC	FR	F	23	5-8-13	0.57	6/23	0	0	1	0	+1	
	Ty Jackson	NU	FR	F	21	7-5-12	0.57	8/16	2	0	1	0	+3	
10	Lynden Breen	ME	FR	F	16	3-8-11	0.69	3/6	0	0	0	0	-10	
4.0	John Spetz	UC	FR	D	22	3-8-11	0.50	5/10	1	0	0	0	+3	RIVE
12	Alex Jefferies Luke Tuch	MC BU	FR FR	F F	12 15	4-6-10 6-4-10	0.83 0.67	1/2 5/10	2 0	0	0 2	0	-4 +1	NYI MTL
	Trevor Kuntar	ВC	FR	F	21	6-4-10 6-4-10	0.67	5/10 9/29	1	0	1	0	+1	BOS
	Aaron Bohlinger	UM	FR	D	23	0-10-10	0.48	2/4	0	0	0	0	+4 E	503
	Action bollinger	OI·I	1 1	0	23	0 10 10	0.45	2/4	U	U	U	U	L	

Hockey East Overall Scoring Leaders

	пос	JKE	<u>= y</u>	Ed	15L	U	vei a	in Scoring Lea	aue	:15				
Goal Scoring					GP	G	GPG	Assist Scoring				GP	Α	APG
1 Jonny Evans		UC	JR	F	23	14	0.61	1 Jáchym Kondelík	UC	JR	F	23	18	0.78
2 Carson Gicewicz		UM	SR	F	23	13	0.57	Bobby Trivigno	UM			23	18	0.78
3 Zach Solow		NU	SR	F	21	11	0.52	3 Matt Boldy	ВС	SC		20	16	0.80
Tyce Thompson		PC	JR	F	24	11	0.46	Oliver Chau	UM			23	16	0.70
5 Matt Boldy		BC	SO	F	20	10	0.50	Jackson Pierson	UNI			23	16	0.70
Aidan McDonough		NU	SO	F	21	10	0.48	6 Jonny Evans	UC	JR		23	15	0.65
7 Angus Crookshank		UNH	JR	F	20	9	0.45	7 Marc McLaughlin	BC	JR		22	14	0.64
Marc McLaughlin		BC	JR	F	22	9	0.43	8 Jordan Harris	NU	JR		19	13	0.68
Mike Hardman		BC	SO	F	22	9	0.41	Zach Solow	NU	SR		21	13	0.62
		UC	JR	F	23	9	0.41	Jack McBain	BC	JR		21	13	0.52
Carter Turnbull				F										
Bobby Trivigno		UM	JR		23	9	0.39	Tyce Thompson	PC	JR	Г	24	13	0.54
Matthew Kessel		UM	SO	D	23	9	0.39	12 4 Players Tied With					12	
Jackson Pierson		UNH	JR	F	23	9	0.39							
Power Play Goals					GP	G	GPG	Power Play Points			GP	•	G-A-P	PPG
1 Aidan McDonough		NU	SO	F	21	6	0.29	1 Zach Solow	NU	SR F	21	. 2	-11-13	0.62
2 Matthew Kessel		UM	SO	D	23	5	0.22	Kalle Eriksson	UNH	SO [23	;	4-9-13	0.57
Carson Gicewicz		UM	SR	F	23	5	0.22	3 Jackson Pierson	UNH	JR F	23	;	3-9-12	0.52
Patrick Grasso		UNH	SR	F	23	5	0.22	4 Jordan Harris	NU	JR [) 19)	4-7-11	0.58
5 Alex Newhook		ВС	SO	F	10	4	0.40	Patrick Grasso	UNH	SR F	23	;	5-6-11	0.48
Jordan Harris		NU	JR	D	19	4	0.21	6 Aidan McDonough	NU	SO F	21		6-4-10	0.48
Carter Turnbull		UC	JR	F	23	4	0.17	Grant Jozefek	NU	SR F	21		2-8-10	0.48
Josh Lopina		UM	FR	F	23	4	0.17	Jonny Evans	UC	JR F			2-8-10	0.43
Kalle Eriksson		UNH	SO	D	23	4	0.17	9 Oliver Chau	UM	SR F			2-7-9	0.39
10 9 Players Tied With		····		_		3	0.27	10 3 Players Tied With	.	.			3 Points	0.00
Shorthanded Goals								Cama Winning Coals						
		вс	so	F	GP 20	G	GPG 0.15	Game-Winning Goals	•	вс	JR I	G l ∃ 2:		GPG 0.23
1 Matt Boldy					22	3		1 Marc McLaughlin		ьс	JK I		2 2	0.23
Marc McLaughlin		BC	JR	F			0.14	2 17 Players Tied With					2	
3 Logan Cockerill		BU	SR		11	2	0.18							
Eduards Tralmaks		ME	SR	F	12	2	0.17							
Filip Engarås		UNH	JR	F	22	2	0.09							
6 17 Players Tied With						1								
Plus-Minus					GP		+/-	Hat Tricks					GP	нт
1 Drew Helleson		ВС	SO	D	20		+23	1 Jay O'Brien		BU	SO	F	15	1
2 Marshall Warren		ВС	SO	D	21		+18	Chase Blackmun		UML	JR	D	17	1
Jack McBain		ВС	JR	F	22		+18	Angus Crookshank		UNH	JR	F	20	1
4 Marc McLaughlin		ВС	JR	F	22		+17	Aidan McDonough		NU	SO	F	21	1
5 Marc Del Gaizo		UM	JR	D	21		+16	Jonny Evans		UC	JR	F	23	1
Eamon Powell		ВС	FR	D	22		+16	Carter Turnbull		UC	JR	F	23	1
7 Nikita Nesterenko		ВС	FR	F	22		+15	Jáchym Kondelík		UC	JR	F	23	1
Josh Lopina		UM	FR	F	23		+15	,						
9 4 Players Tied With							+14							
Blocked Shots				GP.	BLI	, ,	BLK/G	Face-Off Percentage				FW	FL	FO %
1 John Spetz	UC	FR		3 P 22	51 51		2.41	1 Reid Stefanson	UM	L JR	F	102	63	.618
2 Declan Carlile	MC	SO		22 14	4		3.14	2 Artem Shlaine	UC			162	107	.602
3 Cam McDonald	PC	SO		23	42		1.83	3 Max Newton	MC		RF	107	73	.594
4 Michael Callahan	PC	JR		23 24			1.58	4 Carson Gicewicz	UM		R F	54	73 38	
					38									.587
5 Michael Karow	BC	SR		22	37		1.68	5 Jason O'Neill	PC		R F	234	177	.569
6 Dominic Dockery	MC	SR		18	33		1.83	6 Lucas Condotta	UM			187	142	.568
Jordan Harris	NU	JR		19	33		1.74	7 Nick Poisson	PC			50	38	.568
Adam Karashik	UC	SR		23	33		1.43	8 Parker Ford	PC) F	284	217	.567
9 Ryan Verrier	UNH	JR		23	3:		1.35	9 Matt Boldy	ВС) F	82	64	.562
10 Drew Helleson	ВС	SO	D	20	30	ט	1.50	10 Philip Lagunov	UM	SF	R F	110	86	.561

Hockey East Overall Goaltending Leaders

					Goals	Agains	t Av	erage					
					GP	Minutes	GA	GAA	Record	so	Saves	Save %	NHL
1	Filip Lindberg		UM	JR	10	618:43	16	1.55	5-1-4	2	248	.939	MIN
2	Spencer Knight		ВС	so	19	1147:35	38	1.99	16-2-1	3	569	.937	FLA
3	Matt Murray		UM	SR	13	776:27	26	2.01	9-4-0	3	272	.913	
4	Jaxson Stauber		PC	SO	22	1334:37	48	2.16	11-6-5	4	545	.919	
5	Gabe Carriere		UVM	FR	6	284:11	12	2.53	0-5-0	0	147	.925	
6	Henry Welsch		UML	FR	10	536:15	23	2.57	5-4-0	0	203	.898	
7	Drew Commesso		BU	FR	10	581:24	26	2.68	6-2-1	0	314	.924	CHI
8	Connor Murphy		NU	SO	21	1255:41	57	2.72	9-9-3	2	575	.910	
9	Tomáš Vomáčka		UC	JR	23	1393:38	66	2.84	10-11-2	1	659	.909	NSH
10	Zachary Borgiel		MC	FR	15	792:23	41	3.10	4-8-2	0	310	.883	
11	Owen Savory		UML	JR	8	447:34	25	3.35	4-3-1	0	137	.846	
12	Mike Robinson		UNH	SR	21	1227:35	69	3.37	5-12-3	0	511	.881	SJS
13	Tyler Harmon		UVM	SR	10	497:52	28	3.37	1-5-2	1	267	.905	
14	Victor Ostman		ME	FR	11	604:52	38	3.77	3-6-1	0	348	.902	
15	Matthew Thiessen		ME	SO	8	354:52	25	4.23	0-5-1	0	180	.878	VAN
					Sa	ve Perc	enta	age					
					GP	Minutes	GA	GAA	Record	so	Saves	Save %	NHL
1	Filip Lindberg		UM	JR	10	618:43	16	1.55	5-1-4	2	248	.939	MIN
	Spencer Knight		ВС	SO	19	1147:35	38	1.99	16-2-1	3	569	.937	FLA
	Gabe Carriere		UVM	FR	6	284:11	12	2.53	0-5-0	0	147	.925	
	Drew Commesso		BU	FR	10	581:24	26	2.68	6-2-1	0	314	.924	CHI
5	Jaxson Stauber		PC	so	22	1334:37	48	2.16	11-6-5	4	545	.919	
6	Matt Murray		UM	SR	13	776:27	26	2.01	9-4-0	3	272	.913	
	Connor Murphy		NU	so	21	1255:41	57	2.72	9-9-3	2	575	.910	
8	Tomáš Vomáčka		UC	JR	23	1393:38	66	2.84	10-11-2	1	659	.909	NSH
9	Tyler Harmon		UVM	SR	10	497:52	28	3.37	1-5-2	1	267	.905	
10	Victor Ostman		ME	FR	11	604:52	38	3.77	3-6-1	0	348	.902	
11	Henry Welsch		UML	FR	10	536:15	23	2.57	5-4-0	0	203	.898	
12	Zachary Borgiel		MC	FR	15	792:23	41	3.10	4-8-2	0	310	.883	
13	Mike Robinson		UNH	SR	21	1227:35	69	3.37	5-12-3	0	511	.881	SJS
14	Matthew Thiessen		ME	so	8	354:52	25	4.23	0-5-1	0	180	.878	VAN
15	Owen Savory		UML	JR	8	447:34	25	3.35	4-3-1	0	137	.846	
Sav	/es			GP :	SVS/G	Saves	Sh	utouts				GP	Shutouts
	Tomáš Vomáčka	UC	JR	23	28.7	659		axson Sta	uher	PC	so	22	4
	Connor Murphy	NU	SO	21	27.4	575		Matt Murray		UM	SR	13	3
	Spencer Knight	BC	SO	19	29.9	569		Spencer Kn		BC	SO	19	3
	Jaxson Stauber	PC	SO	22	24.8	545		ilip Lindbei	_	UM	JR	10	2
	Mike Robinson	UNH	SR	21	24.3	511		Connor Mui	•	NU	SO	21	2
	Victor Ostman	ME	FR	11	31.6	348		/inny Duple		BU	FR	5	1
	Drew Commesso	BU	FR	10	31.4	314		yler Harmo		UVM	SR	10	1
	Zachary Borgiel	MC	FR	15	20.7	310		romáš Vom		UC	JR	23	1
	Matt Murray	UM	SR	13	20.9	272							
10	Tyler Harmon	UVM	SR	10	26.7	267							
11	Filip Lindberg	UM	JR	10	24.8	248							
12	Henry Welsch	UML	FR	10	20.3	203							
	Matthew Thiessen	ME	SO	8	22.5	180							
14	Gabe Carriere	UVM	FR	6	24.5	147							
15	Owen Savory	UML	JR	8	17.1	137							
16	Vinny Duplessis	BU	FR	5	21.4	107							
17	Henry Wilder	ВС	FR	3	33.3	100							
18	Troy Kobryn	MC	SO	3	24.3	73							
19	Ty Taylor	UNH	JR	5	13.8	69							
20	Jere Huhtamaa	MC	SO	3	22.3	67							

Hockey East Overall Team Stats

TEAM OFFENSE

TEAM DEFENSE







POWER PLAY

PENALTY KILL

	Team	Totals	SHA	PP %	Team	Totals	SHF	PK %
1	Northeastern	25/93	1	26.9	1 Massachusetts	83/91	3	91.2
2	Massachusetts	22/94	2	23.4	2 Boston College	74/86	8	86.0
3	Maine	15/67	5	22.4	3 Providence	78/92	1	84.8
4	Merrimack	14/66	2	21.2	4 Northeastern	63/75	1	84.0
5	UMass Lowell	12/61	3	19.7	5 Boston University	51/61	2	83.6
6	Providence	16/88	5	18.2	6 Maine	65/81	3	80.2
7	New Hampshire	19/107	3	17.8	7 Merrimack	58/74	1	78.4
8	UConn	18/103	2	17.5	8 UConn	76/97	3	78.4
9	Boston College	12/80	3	15.0	9 UMass Lowell	51/66	2	77.3
	Boston University	9/60	1	15.0	10 Vermont	38/51	1	74.5
11	Vermont	5/47	2	10.6	11 New Hampshire	62/92	4	67.4





PENALTY MINUTES

SHOTS ON GOAL

	Team	Games	PIM	PIM/G		Team	Games	SOG	SOG/G
1	Maine	16	245	15.3	1	UConn	23	819	35.6
2	Northeastern	21	243	11.6	2	Providence	24	827	34.5
3	New Hampshire	23	251	10.9	3	Boston College	22	742	33.7
4	Boston College	22	228	10.4	4	Massachusetts	23	740	32.2
5	UConn	23	238	10.3	5	UMass Lowell	18	544	30.2
6	Merrimack	18	185	10.3	6	New Hampshire	23	670	29.1
7	Boston University	15	153	10.2	7	Merrimack	18	513	28.5
8	UMass Lowell	18	178	9.9	8	Northeastern	21	578	27.5
9	Vermont	13	127	9.8	9	Boston University	15	386	25.7
10	Providence	24	234	9.8	10	Maine	16	395	24.7
11	Massachusetts	23	214	9.3	11	Vermont	13	273	21.0





SCORING BY PERIOD

GOALS ALLOWED BY PERIOD

	Team	1st	2nd	3rd	от	Total	Team	1st	2nd	3rd	от	Total
1	Boston College	22	32	28	3	85	1 Boston University	20	9	9	1	39
2	Massachusetts	25	31	23	1	80	2 Vermont	16	12	14	0	42
3	UConn	20	21	28	1	70	3 Massachusetts	9	14	19	1	43
4	Northeastern	21	26	21	1	69	4 Boston College	11	19	16	2	48
	Providence	15	18	36	0	69	5 UMass Lowell	18	21	17	1	57
6	New Hampshire	18	15	24	3	60	6 Providence	22	22	18	0	62
7	UMass Lowell	18	14	20	1	53	7 Northeastern	20	19	25	0	64
8	Boston University	21	13	13	3	50	8 Merrimack	15	22	28	1	66
9	Merrimack	20	13	14	0	47	9 Maine	22	16	29	1	68
10	Maine	14	13	16	0	43	10 UConn	23	17	25	4	69
11	Vermont	7	4	9	0	20	11 New Hampshire	25	29	32	2	88





SPECIAL TEAMS NET

Team	PPF	SHA	PP NET	PPA	SHF	SH NET	ST NET
1 Massachusetts	22	2	+20	8	3	-5	+15
2 Northeastern	25	1	+24	12	1	-11	+13
3 Boston College	12	3	+9	12	8	-4	+5
4 Boston University	9	1	+8	10	2	-8	0
5 UConn	18	2	+16	21	3	-18	-2
Providence	16	5	+11	14	1	-13	-2
7 Maine	15	5	+10	16	3	-13	-3
Merrimack	14	2	+12	16	1	-15	-3
9 UMass Lowell	12	3	+9	15	2	-13	-4
10 Vermont	5	2	+3	13	1	-12	-9
11 New Hampshire	19	3	+16	30	4	-26	-10





National Category Leaders

_					
Po	oints Per Game		GP	G-A-P	P/GM
1	Cole Caufield (MTL)	Wisconsin	SO F 28	25-21-46	1.64
2	Odeen Tufto	Quinnipiac	SR F 27	6-38-44	1.63
3	Will Calverley	RIT	JRF 18	12-13-25	1.39
4	Linus Weissbach (BUF)	Wisconsin	SR F 28	11-27-38	1.36
5	Ty Pelton-Byce	Wisconsin	SR F 21	12-16-28	1.33
6	Thomas Bordeleau (SJS)	Michigan	FR F 23	8-22-30	1.30
7	Matt Boldy (MIN)	Boston College	SO F 20	10-16-26	1.30
8	Jordan Kawaguchi	North Dakota	SR F 24	7-24-31	1.29
9	Jonny Evans	UConn	JR F 23	14-15-29	1.26
10	Tobias Fladeby	American International	SR F 13	9-7-16	1.23
11	Keaton Mastrodonato	Canisius	SO F 15	9-9-18	1.20
12	Colin Bilek	Army West Point	JR F 21	18-7-25	1.19
13	Bobby Trivigno	Massachusetts	JR F 23	9-18-27	1.17
14	Shane Pinto (OTT)	North Dakota	SO F 24	15-13-28	1.17
15	Collin Adams (NYI)	North Dakota	SR F 25	11-18-29	1.16
16	Zach Solow	Northeastern	SR F 21	11-13-24	1.14
17	Jakov Novak (OTT)	Bentley	JR F 15	7-10-17	1.13
18	Joseph Nardi	Northern Michigan	SR F 27	11-19-30	1.11
19	Alex Steeves	Notre Dame	JR F 29	15-17-32	1.10
20	Elijah Gonsalves	RIT	SO F 20	9-13-22	1.10
21	Brandon Kruse (VGK)	Bowling Green	SR F 31	11-23-34	1.10
22	Julian Napravnik	Minnesota State	JR F 23	10-15-25	1.09
	Jackson Pierson	New Hampshire	JR F 23	9-16-25	1.09
	André Ghantous	Northern Michigan	SO F 23	7-18-25	1.09
25	Nick Swaney (MIN)	Minnesota Duluth	SR F 25	13-14-27	1.08

G	oals Against Ave	rage		Minutes	GA	GAA
1	Dryden McKay	Minnesota State	JR	1300:48	27	1.25
2	Filip Lindberg (MIN)	Massachusetts	JR	618:43	16	1.55
3	Jack LaFontaine (CAR)	Minnesota	SR	1462:38	40	1.64
4	Cameron Rowe	Wisconsin	FR	703:41	20	1.71
5	Keith Petruzzelli (DET)	Quinnipiac	SR	1581:04	47	1.78
6	Adam Scheel	North Dakota	JR	1262:30	38	1.81
7	Blake Pietila	Michigan Tech	SO	1393:58	42	1.81
8	Trevin Kozlowski	Army West Point	SR	1179:58	36	1.83
9	Strauss Mann	Michigan	JR	1139:00	35	1.84
10	Mareks Mitens	Lake Superior State	SR	1204:05	37	1.84
11	Spencer Knight (FLA)	Boston College	SO	1147:35	38	1.99
12	Ethan Haider (NSH)	Clarkson	FR	959:52	32	2.00
13	Matt Murray	Massachusetts	SR	776:27	26	2.01
14	Jaxson Stauber	Providence	SO	1334:37	48	2.16
15	Eric Dop	Bowling Green	SR	1306:07	47	2.16
16	Jacob Barczewski	Canisius	SO	520:21	19	2.19
17	Zach Driscoll	Bemidji State	SR	1502:32	55	2.20
18	Stefano Durante	American International	SR	570:35	22	2.31
19	Emil Zetterquist	St. Lawrence	JR	843:34	33	2.35
20	Ryan Fanti	Minnesota Duluth	SO	1093:48	43	2.36
21	Dylan St. Cyr	Notre Dame	SR	1254:42	51	2.44
22	Magnus Chrona (TBL)	Denver	SO	975:03	41	2.52
23	Gabe Carriere	Vermont	FR	284:11	12	2.53
24	Dávid Hrenák (LOS)	St. Cloud State	SR	1221:38	52	2.55
25	Carter Gylander (DET)	Colgate	FR	980:39	42	2.57

Po	oints Per Game (I	Defensemen)		GР	G-A-P	P/GM
1	Jordan Harris (MTL)	Northeastern	JR D	19	6-13-19	1.00
2	Zach Metsa	Quinnipiac	JR D	27	5-20-25	0.93
3	Dan Willett	RIT	SR D	20	4-14-18	0.90
4	Will Cullen	Bowling Green	JR D	28	6-19-25	0.89
5	Ronnie Attard (PHI)	Western Michigan	SO D	25	8-14-22	0.88
6	Brennan Kapcheck	American International	SR D	16	0-14-14	0.88
7	Cam York (PHI)	Michigan	SO D	23	4-16-20	0.87
8	Nick Perbix (TBL)	St. Cloud State	JR D	25	6-14-20	0.80
9	Nick Jenny	Robert Morris	SR D	24	6-13-19	0.79
10	Matthew Kessel (STL)	Massachusetts	SO D	23	9-9-18	0.78
	Zac Jones (NYR)	Massachusetts	SO D	23	7-11-18	0.78
	Jackson LaCombe (ANA)	Minnesota	SO D	23	4-14-18	0.78
	Kalle Eriksson	New Hampshire	SO D	23	6-12-18	0.78
14	Matt Kiersted	North Dakota	SR D	25	3-16-19	0.76
15	Drew Bavaro	Bentley	FR D	16	2-10-12	0.75
	Drew Helleson (COL)	Boston College	SO D	20	4-11-15	0.75
17	Declan Carlile	Merrimack	SO D	14	2-8-10	0.71
18	Peter DiLiberatore (VGK)	Quinnipiac	JR D	27	5-14-19	0.70
19	John Zimmerman	Army West Point	SR D	20	1-13-14	0.70
20	Brandon Scanlin	Omaha	SO D	23	2-14-16	0.70

_						
Sa	ve Percentage			Saves	GA	Save %
1	Cameron Rowe	Wisconsin	FR	333	20	.943
2	Filip Lindberg (MIN)	Massachusetts	JR	248	16	.939
3	Spencer Knight (FLA)	Boston College	SO	569	38	.937
4	Dryden McKay	Minnesota State	JR	401	27	.937
5	Jack LaFontaine (CAR)	Minnesota	SR	587	40	.936
6	Blake Pietila	Michigan Tech	SO	596	42	.934
7	Mareks Mitens	Lake Superior State	SR	519	37	.933
8	Jacob Barczewski	Canisius	SO	258	19	.931
9	Strauss Mann	Michigan	JR	470	35	.931
10	Keith Petruzzelli (DET)	Quinnipiac	SR	612	47	.929
11	Adam Scheel	North Dakota	JR	494	38	.929
12	Emil Zetterquist	St. Lawrence	JR	425	33	.928
13	Zach Driscoll	Bemidji State	SR	696	55	.927
14	Ludvig Persson	Miami	FR	533	43	.925
15	Trevin Kozlowski	Army West Point	SR	446	36	.925
16	Gabe Carriere	Vermont	FR	147	12	.925
17	Drew Commesso (CHI)	Boston University	FR	314	26	.924
18	Drew DeRidder	Michigan State	JR	723	60	.923
19	Eric Dop	Bowling Green	SR	566	47	.923
20	Dylan St. Cyr	Notre Dame	SR	597	51	.921

Po	ints Per Game (Fresl	nmen)		GP	G-A-P	P/GM
1	Thomas Bordeleau (SJS)	Michigan	F	23	8-22-30	1.30
2	Randy Hernandez	Robert Morris	F	24	11-14-25	1.04
3	Kent Johnson	Michigan	F	25	8-18-26	1.04
4	Matty Beniers	Michigan	F	23	10-13-23	1.00
5	Veeti Miettinen (TOR)	St. Cloud State	F	25	10-13-23	0.92
6	Brendan Brisson (VGK)	Michigan	F	23	10-11-21	0.91
7	Carson Briere	Mercyhurst	F	21	5-14-19	0.90
8	Landon Slaggert (CHI)	Notre Dame	F	25	8-14-22	0.88
9	Nikita Nesterenko (MIN)	Boston College	F	22	8-11-19	0.86
10	Carter Savoie (EDM)	Denver	F	23	12-7-19	0.83
11	Travis Treloar	Ohio State	F	25	8-12-20	0.80
12	Dante Sheriff	Mercyhurst	F	19	5-10-15	0.79
13	Josh Lopina	Massachusetts	F	23	7-11-18	0.78
14	Alex Campbell (NSH)	Clarkson	F	22	4-13-17	0.77
15	Matthew Kopperud	Arizona State	F	25	13-6-19	0.76
16	Drew Bavaro	Bentley	D	16	2-10-12	0.75
	Austin Heidemann	Mercyhurst	F	16	7-5-12	0.75
18	Ty Smilanic (FLA)	Quinnipiac	F	27	14-6-20	0.74
19	Mitch Machlitt	Army West Point	F	21	5-10-15	0.71
	Gunnarwolfe Fontaine (NSH)	Northeastern	F	21	6-9-15	0.71

w	inning Percentag	Δ			
					Win %
	Dryden McKay	Minnesota State	JR	19-2-0	.905
2	Spencer Knight (FLA)	Boston College	SO	16-2-1	.868
3	Cameron Rowe	Wisconsin	FR	9-1-1	.864
4	Adam Scheel	North Dakota	JR	17-3-1	.833
5	Trevin Kozlowski	Army West Point	SR	14-3-1	.806
6	Jack LaFontaine (CAR)	Minnesota	SR	19-6-0	.760
7	Jacob Barczewski	Canisius	SO	6-2-0	.750
8	Drew Commesso (CHI)	Boston University	FR	6-2-1	.722
9	Keith Petruzzelli (DET)	Quinnipiac	SR	17-6-4	.704
10	Stefano Durante	American International	SR	7-3-0	.700
	Filip Lindberg (MIN)	Massachusetts	JR	5-1-4	.700
12	Matt Murray	Massachusetts	SR	9-4-0	.692
13	Mareks Mitens	Lake Superior State	SR	12-5-3	.675
14	Zach Driscoll	Bemidji State	SR	14-8-3	.620
15	Dávid Hrenák (LOS)	St. Cloud State	SR	13-8-0	.619
16	Eric Dop	Bowling Green	SR	13-8-1	.614
	Jaxson Stauber	Providence	SO	11-6-5	.614
18	Ryan Fanti	Minnesota Duluth	SO	10-6-2	.611
	Alex Aslanidis	Western Michigan	FR	5-3-1	.611
20	Blake Pietila	Michigan Tech	SO	14-9-0	.609

National Category Leaders

_						
Go	oals Per Game			GΡ	G	G/GM
1	Cole Caufield (MTL)	Wisconsin	SO F	28	25	0.89
2	Colin Bilek	Army West Point	JR F	21	18	0.86
3	Tobias Fladeby	American International	SR F	13	9	0.69
4	Will Calverley	RIT	JR F	18	12	0.67
5	Sampo Ranta (COL)	Minnesota	JR F	27	17	0.63
6	Shane Pinto (OTT)	North Dakota	SO F	24	15	0.62
7	Jonny Evans	UConn	JR F	23	14	0.61
8	Keaton Mastrodonato	Canisius	SO F	15	9	0.60
9	Ty Pelton-Byce	Wisconsin	SR F	21	12	0.57
10	Carson Gicewicz	Massachusetts	SR F	23	13	0.57
11	Ethen Frank	Western Michigan	SR F	24	13	0.54
12	Jay O'Brien (PHI)	Boston University	SO F	15	8	0.53
13	Jonathan Bendorf	Mercyhurst	SO F	21	11	0.52
	Zach Solow	Northeastern	SR F	21	11	0.52
15	Carter Savoie (EDM)	Denver	FR F	23	12	0.52
16	Matthew Kopperud	Arizona State	FR F	25	13	0.52
	Nick Swaney (MIN)	Minnesota Duluth	SR F	25	13	0.52
	Cole Koepke (TBL)	Minnesota Duluth	JR F	25	13	0.52
19	Ethan de Jong	Quinnipiac	JR F	27	14	0.52
	Ty Smilanic (FLA)	Quinnipiac	FR F	27	14	0.52
21	Alex Steeves	Notre Dame	JR F	29	15	0.52
22	Connor Ford	Bowling Green	SR F	31	16	0.52
23	Pete Veillette	Lake Superior State	JR F	26	13	0.50
	Matt Boldy (MIN)	Boston College	SO F	20	10	0.50
	Eduards Tralmaks	Maine	SR F	12	6	0.50

As	sists Per Game				GР	A	A/GM
1	Odeen Tufto	Quinnipiac	SR	F	27	38	1.41
2	Jordan Kawaguchi	North Dakota	SR	F	24	24	1.00
3	Linus Weissbach (BUF)	Wisconsin	SR	F	28	27	0.96
4	Thomas Bordeleau (SJS)	Michigan	FR	F	23	22	0.96
5	Brennan Kapcheck	American International	SR	D	16	14	0.88
6	Chris Theodore	American International	JR	F	16	13	0.81
7	Matt Boldy (MIN)	Boston College	SO	F	20	16	0.80
8	Jáchym Kondelík (NSH)	UConn	JR	F	23	18	0.78
	Bobby Trivigno	Massachusetts	JR	F	23	18	0.78
	André Ghantous	Northern Michigan	SO	F	23	18	0.78
11	Ty Pelton-Byce	Wisconsin	SR	F	21	16	0.76
12	Cole Caufield (MTL)	Wisconsin	SO	F	28	21	0.75
	Nick Prkusic	Robert Morris	SR	F	24	18	0.75
14	Brandon Kruse (VGK)	Bowling Green	SR	F	31	23	0.74
15	Zach Metsa	Quinnipiac	JR	D	27	20	0.74
16	Luke Santerno	Bentley	SR	F	15	11	0.73
17	Will Calverley	RIT	JR	F	18	13	0.72
18	Kent Johnson	Michigan	FR	F	25	18	0.72
	Collin Adams (NYI)	North Dakota	SR	F	25	18	0.72
	Drew Worrad	Western Michigan	JR	F	25	18	0.72
21	Joseph Nardi	Northern Michigan	SR	F	27	19	0.70
22	Dan Willett	RIT	SR	D	20	14	0.70
	Jake Hamacher	RIT	SR	F	20	14	0.70
24	Oliver Chau	Massachusetts	SR	F	23	16	0.70
	Cam York (PHI)	Michigan	SO	D	23	16	0.70
I	Jackson Pierson	New Hampshire	JR	F	23	16	0.70

Po	wer Play Goals			GP	PPG/G	PPG
1	Cole Caufield (MTL)	Wisconsin	SO F	28	0.32	9
2	Colin Bilek	Army West Point	JR F	21	0.38	8
	Ethan de Jong	Quinnipiac	JR F	27	0.30	8
4	Ty Pelton-Byce	Wisconsin	SR F	21	0.33	7
	Shane Pinto (OTT)	North Dakota	SO F	24	0.29	7
	Matthew Kopperud	Arizona State	FR F	25	0.28	7
7	Aidan McDonough (VAN)	Northeastern	SO F	21	0.29	6
	Carter Savoie (EDM)	Denver	FR F	23	0.26	6
	Ethen Frank	Western Michigan	SR F	24	0.25	6
	Ty Smilanic (FLA)	Quinnipiac	FR F	27	0.22	6
	Alec Broetzman	Michigan Tech	JR F	30	0.20	6
	Connor Ford	Bowling Green	SR F	31	0.19	6
13	10 Players Tied With					5

Game-Winning Go	als		GP	GWG
1 Julian Napravnik	Minnesota State	JR F	23	6
2 Marc McLaughlin	Boston College	JR F	22	5
Scott Reedy (SJS)	Minnesota	SR F	24	5
4 Colin Bilek	Army West Point	JR F	21	4
Brannon McManus	Minnesota	SR F	23	4
Kobe Roth	Minnesota Duluth	SR F	25	4
Alex Ierullo	Bemidji State	JR F	26	4
Ashton Calder	Lake Superior State	JR F	26	4
Max Johnson	Bowling Green	SR F	27	4
Sampo Ranta (COL)	Minnesota	JR F	27	4
Ty Smilanic (FLA)	Quinnipiac	FR F	27	4
Brian Halonen	Michigan Tech	JR F	28	4
Cole Caufield (MTL)	Wisconsin	SO F	28	4
Cameron Wright	Bowling Green	SR F	31	4
15 22 Players Tied With				3

_						
Sł	northanded Goals			GР	SHG/G	SHG
1	Matt Boldy (MIN)	Boston College	SO F	20	0.15	3
	Marc McLaughlin	Boston College	JR F	22	0.14	3
3	Logan Cockerill (NYI)	Boston University	SR F	11	0.18	2
	Eduards Tralmaks	Maine	SR F	12	0.17	2
	Kaden Pickering	St. Lawrence	JR F	15	0.13	2
	Willie Knierim	Arizona State	SR F	18	0.11	2
	Josh McKechney	Colgate	SR F	21	0.10	2
	Filip Engarås (EDM)	New Hampshire	JR F	22	0.09	2
	Jackson LaCombe (ANA)	Minnesota	SO D	23	0.09	2
	Jake Transit	Ferris State	JR F	24	0.08	2
	Owen Lindmark (FLA)	Wisconsin	SO F	24	0.08	2
	Paul Washe	Western Michigan	SR F	25	0.08	2
	Pete Veillette	Lake Superior State	JR F	26	0.08	2
14	74 Players Tied With					1

National Team Leaders

GP Goals G/GM

25 100 4.00

27 101 3.74

85 3.86 28 107 3.82

59 3.69

31 1.41

22

22

16

TEAM SCORING

SCORING OFFENSE

1 North Dakota

3 Wisconsin 4 Minnesota

2 Boston College

5 American International

TEAM DEFENSE













3 / timerican international	10	55	3.03	
6 Minnesota State	24	87	3.62	
7 Michigan	25	89	3.56	
8 Robert Morris	24	85	3.54	
9 Canisius	15	53	3.53	
10 Quinnipiac	27	95	3.52	
11 Bowling Green	31	108	3.48	
12 Massachusetts	23	80	3.48	
13 RIT	20	68	3.40	
14 Boston University	15	50	3.33	
15 Omaha	25	83	3.32	
16 Northeastern	21	69	3.29	
17 Army West Point	21	68	3.24	
18 St. Cloud State	25	80	3.20	
19 Minnesota Duluth	25	77	3.08	
Western Michigan	25	77	3.08	
21 Mercyhurst	21	64	3.05	
22 UConn	23	70	3.04	
23 Penn State	21	62	2.95	
24 UMass Lowell	18	53	2.94	
25 Notre Dame	29	84	2.90	
26 Bemidji State	26	75	2.88	
Lake Superior State	26	75	2.88	
28 Providence	24	69	2.88	
29 Denver	23	66	2.87	
30 Clarkson	22	62	2.82	
31 Maine	16	43	2.69	
32 Niagara	21	56	2.67	
33 Northern Michigan	27	71	2.63	
34 Bentley	16	42	2.62	
35 Arizona State	26	68	2.62	
36 Merrimack	18	47	2.61	
37 New Hampshire	23	60	2.61	
38 Michigan Tech	30	78	2.60	
39 Air Force	14	35	2.50	
40 Sacred Heart	18	43	2.39	
41 Ferris State	25	55	2.20	
42 St. Lawrence	15	32	2.13	
43 Colgate	21	44	2.10	
44 Ohio State	27	53	1.96	
45 Miami	25	48	1.92	
46 Holy Cross	16	30	1.88	
47 Long Island University	13	23	1.77	
48 Colorado College	23	36	1.57	
49 Vermont	13	20	1.54	
50 Michigan State	27	40	1.48	

TEAM DEFENSE						
SCORING DEFENSE	GP	Goals	G/GM			
1 Minnesota State	24	33	1.38			
2 Massachusetts	23	43	1.87			
3 Michigan	25	48	1.92			
4 Minnesota	27	52	1.93			
Quinnipiac	27	52	1.93			
6 North Dakota	25	49	1.96			
7 American International	16	32	2.00			
8 Lake Superior State	26	54	2.08			
9 Army West Point	21	44	2.10			
10 Michigan Tech	30	63	2.10			
11 Bowling Green	31	67	2.16			
12 Boston College	22	48	2.18			
13 Bemidji State	26	59	2.27			
14 Minnesota Duluth	25	58	2.32			
15 Wisconsin	28	65	2.32			
16 Clarkson	22	52	2.36			
17 Canisius	15	38	2.53			
18 Providence	24	62	2.53			
19 Boston University	15	39	2.60			
St. Cloud State	25	65				
	15	39	2.60			
St. Lawrence 22 Notre Dame	29	78	2.60 2.69			
23 Denver	23	64	2.78			
24 Michigan State	27	77	2.85			
25 Robert Morris	24	69	2.88			
26 Colgate	21	61	2.90			
27 Omaha	25	74	2.96			
28 UConn	23	69	3.00			
29 Northeastern	21	64	3.05			
30 UMass Lowell	18	57	3.17			
31 Bentley	16	51	3.19			
32 Mercyhurst	21	67	3.19			
33 Vermont	13	42	3.23			
34 Niagara	21	68	3.24			
35 Holy Cross	16	52	3.25			
36 Sacred Heart	18	59	3.28			
37 Colorado College	23	79	3.43			
38 RIT	20	70	3.50			
39 Northern Michigan	27	96	3.56			
40 Miami	25	89	3.56			
Western Michigan	25	89	3.56			
42 Alabama Huntsville	22	80	3.64			
43 Merrimack	18	66	3.67			
Penn State	21	77	3.67			
45 Ohio State	27	101	3.74			
46 New Hampshire	23	88	3.83			
47 Air Force	14	56	4.00			
48 Arizona State	26	106	4.08			
49 Ferris State	25	103	4.12			
50 Long Island University	13	55	4.23			
51 Maine	16	68	4.25			













51 Alabama Huntsville



National Team Leaders

POWER DIAY

PENALTY KILL



	1 '
(atlantic)	2 '
(atlantic)	3 ا
	4 1

POWER PLAT						
POWER PLAY	Totals	SHA	PP%			
1 Wisconsin	28/88	1	31.8			
2 Western Michigan	23/76	3	30.3			
3 Northeastern	25/93	1	26.9			
4 Minnesota State	23/86	1	26.7			
5 Quinnipiac	32/126	2	25.4			
6 Robert Morris	23/92	6	25.0			
7 North Dakota	27/112	0	24.1			
8 Army West Point	23/96	1	24.0			
9 Massachusetts	22/94	2	23.4			
10 RIT	21/90	3	23.3			
11 Michigan	17/73	0	23.3			
12 St. Cloud State	19/82	0	23.2			
13 American International	18/78	1	23.1			
14 Penn State	13/58	1	22.4			
15 Maine	15/67	5	22.4			
16 Michigan Tech	21/95	1	22.1			
17 Bentley	11/51	0	21.6			
18 Merrimack	14/66	2	21.2			

OWER PLAY	Totals	SHA	PP%
1 Wisconsin	28/88	1	31.8
2 Western Michigan	23/76	3	30.3
3 Northeastern	25/93	1	26.9
4 Minnesota State	23/86	1	26.7
5 Quinnipiac	32/126	2	25.4
6 Robert Morris	23/92	6	25.0
7 North Dakota	27/112	0	24.1
8 Army West Point	23/96	1	24.0
9 Massachusetts	22/94	2	23.4
0 RIT	21/90	3	23.3
1 Michigan	17/73	0	23.3
2 St. Cloud State	19/82	0	23.2
3 American International	18/78	1	23.1
4 Penn State	13/58	1	22.4
5 Maine	15/67	5	22.4
6 Michigan Tech	21/95	1	22.1
7 Bentley	11/51	0	21.6
8 Merrimack	14/66	2	21.2
9 Omaha	20/98	5	20.4
0 Minnesota Duluth	18/89	1	20.2
1 Air Force	10/50	1	20.0
2 Minnecota	17/96	2	10 0

	11 Michigan	1///3	U	23.3
	12 St. Cloud State	19/82	0	23.2
	13 American International	18/78	1	23.1
	14 Penn State	13/58	1	22.4
	15 Maine	15/67	5	22.4
	16 Michigan Tech	21/95	1	22.1
	17 Bentley	11/51	0	21.6
	18 Merrimack	14/66	2	21.2
	19 Omaha	20/98	5	20.4
	20 Minnesota Duluth	18/89	1	20.2
	21 Air Force	10/50	1	20.0
ECAC	22 Minnesota	17/86	2	19.8
HOCKEY	23 UMass Lowell	12/61	3	19.7
- HOUNLI	24 Ferris State	14/72	2	19.4
	25 Notre Dame	14/73	0	19.2
	26 Sacred Heart	13/68	4	19.1

16/84

2 19.0

1 18.8

1 18.8

5 18.6

5 18.2

3 17.8

3 17.8

2 17.5

2

4.8

2/42



27 Clarkson



	34 0001111	10/103	_	17.5
100 Care 100	35 Mercyhurst	12/69	2	17.4
	36 Ohio State	15/88	4	17.0
	37 Arizona State	14/84	4	16.7
	Canisius	9/54	1	16.7
	39 Alabama Huntsville	11/68	1	16.2
	40 Bemidji State	12/79	3	15.2
	41 Boston College	12/80	3	15.0
AGILE	Boston University	9/60	1	15.0
11 ★ ★ ★ ★ / F	43 Miami	12/83	1	14.5
***	44 Holy Cross	7/53	1	13.2
*	45 Lake Superior State	13/105	1	12.4
	46 St. Lawrence	6/51	1	11.8
	47 Colgate	8/70	1	11.4
	48 Vermont	5/47	2	10.6
	49 Michigan State	5/71	0	7.0
	50 Colorado College	5/89	3	5.6

51 Long Island University

PENALTY KILL	Totals	SHF	PK%
1 Bemidji State	68/73	2	93.2
2 Massachusetts	83/91	3	91.2
3 Michigan Tech	72/80	1	90.0
4 St. Lawrence	51/57	3	89.5
5 Quinnipiac	92/104	1	88.5
6 St. Cloud State	79/91	1	86.8
7 North Dakota	90/104	4	86.5
8 Boston College	74/86	8	86.0
9 Minnesota	58/68	4	85.3
10 Omaha	86/101	2	85.1
11 Minnesota State	62/73	2	84.9
Wisconsin	62/73	3	84.9
13 Providence	78/92	1	84.8
14 Niagara	66/78	3	84.6
15 Northeastern	63/75	1	84.0
16 Denver	77/92	1	83.7
17 Boston University	51/61	2	83.6
18 Lake Superior State	78/94	3	83.0
19 Sacred Heart	53/64	0	82.8
20 Clarkson	70/85	1	82.4
21 Bentley	57/70	0	81.4
22 Michigan	61/75	0	81.3
23 Alabama Huntsville	76/94	1	80.9
24 RIT	59/73	5	80.8
25 Mercyhurst	63/78	1	80.8
Notre Dame	63/78	1	80.8
27 Holy Cross	54/67	1	80.6
28 Bowling Green	86/107	5	80.4
29 Maine	65/81	3	80.2
30 Canisius	40/50	4	80.0
31 Robert Morris	66/83	1	79.5
32 Arizona State	58/73	2	79.5
33 Merrimack	58/74	1	78.4
34 UConn	76/97	3	78.4
35 Michigan State	71/91	1	78.0
36 UMass Lowell	51/66	2	77.3
37 American International	54/70	1	77.1
Army West Point	54/70	2	77.1
39 Northern Michigan	84/109	2	77.1
40 Ohio State	79/103	1	76.7
41 Penn State	46/60	0	76.7
42 Miami	62/81	1	76.5
43 Western Michigan	64/85	2	75.3
44 Minnesota Duluth	68/91	2	74.7
45 Vermont	38/51	1	74.5
46 Colgate	58/78	3	74.4
47 Ferris State	65/90	2	72.2
48 Colorado College	57/80	1	71.2
49 Air Force	44/62	2	71.0
FO New Herenekins	62/02		67.4

62/92

43/64

4 67.4

1 67.2

50 New Hampshire

51 Long Island University













