









2021 HOCKEY EAST MEN'S TOURNAMENT MEDIA INFORMATION













PRESS RELEASE

contact: Brian Smith I bsmith@hockeyeastonline.com I 339.227.2988 I @BriSmi22
The Hockey East Association I 591 North Avenue #2 I Wakefield, MA I 01880 I

FOR IMMEDIATE RELEASE: MARCH 8, 2021

2021 Hockey East Men's Tournament Field Set

36th Annual Tournament Begins Wednesday

WAKEFIELD, Mass. - The Hockey East Association announced today the seeding and tournament field for the 2021 Hockey East Men's Tournament, a single-elimination format with each game hosted at the home arena of the higher seed. A full schedule for the 37th annual postseason can be found below.

The men's playoff will be a 10-team affair, with two Opening Round games on Wednesday, March 10 Vermont and UMass Lowell and New Hampshire and Maine. The winners of those contests will move on to the quarterfinals on Sunday, March 14. Semifinals are slated to take place on Wednesday, March 17 with the championship game held on Saturday, March 20 to determine the winner of the 2021 Lamoriello Trophy and an automatic berth into the NCAA Tournament.

Boston College earned the top seed and right to host each game in the Hockey East Tournament after skating to a 16-4-1 record in regular season play. The Eagles earned the #1 seed for the 16th time in program history and are seeking the Lamoriello Trophy for the first time since 2012. Their 11 tournament titles are the most in the 35-year history of the tournament. In 2019, head coach **Jerry York** won his 63rd game in the Hockey East Tournament, the most of any coach, and currently has a record of 63-23-1 in the league postseason. Boston College will host either Vermont, New Hampshire, or Maine in the quarterfinals on Sunday, March 14 at 4:30 p.m.

Boston University clinched the #2 seed on Saturday, finishing the regular season with a 10-3-1 mark in 14 contests to secure hosting rights through at least the semifinals. The Terriers have won two of the last five Lamoriello Trophies and are looking to become just the second program to win at last 10 Hockey East Tournament crowns. BU will welcome either UMass Lowell, Maine, or New Hampshire in the quarterfinals on Sunday, March 14 at 1:00 p.m.

Massachusetts earns a top-three seed in the Hockey East Tournament for the second consecutive field after winning the program's first regular season title in 2018-19. The Minutemen carried a 13-5-4 record during the regular season and ended the year on a seven-game unbeaten streak (4-0-3) despite dropping two of the shootouts. Northeastern will travel to Amherst for a 4:30 p.m. puck drop in the quarterfinals on Sunday, March 14. The Huskies finished the regular season with a 9-8-3 mark and enter the tournament as the reigning champions from the 2019 playoff. UMass won both of the two regular season meetings between the squads, 4-3 and 5-3, on January 1-2. All time, Northeastern owns a 4-1 record over Massachusetts in the Hockey East Tournament. The teams most recent playoff clash was in a 2018 quarterfinal series, a Northeastern sweep.

UConn finished the regular season with a 10-10-2 record to claim the #3 seed in the Hockey East Tournament, the Huskies' best finish since joining the league in 2014-15. UConn currently has an 0-8 record in four trips to the league postseason. The Huskies welcome Providence to Storrs on Sunday, March 14 at 3:30 p.m. for their first home Hockey East playoff game. The teams met three times during the regular season as UConn earned a 2-1-0 record, including a 5-3 victory on March 5 at home. The Friars earned a 10-8-5 record in 23 regular season games, the most in the league in 2020-21. Seeking its first tournament title since 1996, Providence is 16-12 in the postseason with **Nate Leaman** behind the bench.

UMass Lowell (7-8-1) draws Vermont (1-9-2) for the fourth all-time postseason meeting between the two programs. The River Hawks are 46-50-3 all time in the Hockey East Tournament, including winning three of the last seven titles and appearing in the championship game five years in a row from 2013-17. **Norm Bazin** has a 20-11 record in tournament games, the second-highest total among active head coaches behind Jerry York's record 63. Vermont returns to the tournament for the first time since 2018 and have one at least game in 11 of 12 of their postseason appearances. The teams will play their opening round contest on Wednesday at 3:00 p.m. The game will air live on NESN and stream on SportsLive.

- continued -























Maine (3-10-2) will host their first game of the 2020-21 season when they welcome archrival New Hampshire (5-13-3) to Alfond Arena on Wednesday at 4:30 p.m. In eight prior postseason meetings, the Black Bears own a 7-1 record over the Wildcats, most recently sweeping an opening round series in 2018. Maine has not advanced out of the quarterfinals since 2012, while New Hampshire last moved on to the penultimate round in 2015.

Merrimack's men's program will not compete in the 2021 Hockey East Tournament due to COVID-19 protocols. They finish the year with a 5-11-2 mark that placed them ninth in the final Army ROTC Hockey East Standings.

ABOUT HOCKEY EAST: The Hockey East Association is an 11-team Division I college men's hockey conference founded in 1984 and a 10-team Division I women's league which began play in 2002-03. The men's league has won nine NCAA championships in the past 26 years including Providence College in 2015 at TD Garden in Boston. Since 1999, Hockey East has won seven men's NCAA Championships with 16 NCAA Championship Game appearances, while placing 27 teams in the Frozen Four and 71 teams in the NCAA Tournament during that time. Overall, Hockey East has sent 115 teams to the men's NCAA Tournament since its inaugural season, more than any other conference in that span. Hockey East is home to 11 Hobey Baker winners and three Patty Kazmaier honorees.

2021 Hockey East Men's Tournament Schedule

Day	Date	Away	Home	Time	TV/Streaming
Wed.	March 10	#10 Vermont	#7 UMass Lowell	3:00 p.m.	NESN/SportsLive
Wed.	March 10	#9 New Hampshire	#8 Maine	4:30 p.m.	SportsLive
Sun.	March 14	TBD	#2 Boston University	1:00 p.m.	NESN+/SportsLive
Sun.	March 14	#5 Providence	#4 UConn	3:30 p.m.	SportsLive
Sun.	March 14	TBD	#1 Boston College	4:30 p.m.	NESN/SportsLive
Sun.	March 14	#6 Northeastern	#3 Massachusetts	4:30 p.m.	NESN+/SportsLive
Wed.	March 17	Semifinal #1		4:30 p.m.	NESN
Wed.	March 17	Semifinal #2		7:00 p.m.	NESN
Sat.	March 20	Championship Game		7:00 p.m.	NESN

Final Army ROTC Hockey East Men's Standings

	,,	,			i mai i mily i to i o i tookoy =aot mon o otaniamigo							
Rk.	Team	GP	W	L	T	OW	OL	SW	HEPI			
1.	Boston College	21	16	4	1	3	2	0	58.61			
2.	Boston University	14	10	3	1	3	1	1	56.38			
3.	Massachusetts	22	13	5	4	1	1	1	55.44			
4.	UConn	22	10	10	2	1	4	2	52.01			
5.	Providence	23	10	8	5	0	0	2	50.80			
6.	Northeastern	20	9	8	3	1	0	3	49.94			
7.	UMass Lowell	16	7	8	1	1	1	0	48.00			
8.	Maine	15	3	10	2	0	1	2	46.66			
9.	Merrimack	18	5	11	2	0	1	0	45.38			
10.	New Hampshire	21	5	13	3	3	2	2	43.66			
11.	Vermont	12	1	9	2	0	0	0	38.02			

HOCKEY EAST

























WOMEN'S WEEKLY

contact: Brian Smith | bsmith@hockeyeastonline.com | 339.227.2988 | @BriSmiHE The Hockey East Association | 591 North Avenue #2 | Wakefield, MA | 01880

FOR IMMEDIATE RELEASE: MARCH 8, 2021

Northeastern Wins Fourth Straight Bertagna Trophy

Hockey East Earns Three Bids in the National Tournament For First Time

RECENT RESULTS

Wednesday 3/3

Hockey East Semifinals at #1 NU 2, #7 UConn 1 at #3 PC 1, #5 ME 0 (OT)

Saturday 3/6

Hockey East Championship at #1 NU 6. #3 PC 2

HOCKEY EAST HEADLINES

Northeastern earned is fourth consecutive Hockey East Tournament title with a 6-2 win over Providence on Saturday night. **Maureen Murphy** (Buffalo, N.Y.) scored the game-winning goal on the power-play while **Aerin Frankel** (Briarcliff Manor, N.Y.) made 29 saves. Frankel was named to her fourth All-Tournament Team and awarded her third Tournament MVP award after backboning the Huskies to their 15th consecutive win in the Hockey East Tournament. Frankel is a perfect 15-0-0 in the postseason in her career. Head Coach **Dave Flint** earned his 26th and 27th career wins in the league postseason, the most of any coach in league history.

Hockey East has earned three bids into the National Collegiate Women's Ice Hockey Tournament for the first time in league history. Northeastern has been selected as the top overall seed while Boston College and Providence have earned At-Large bids into national tournament. Quarterfinal play begins March 15 with the entirety of the national tournament will take place in Erie, Pennsylvania.

The Huskies advanced to the title game after a hard-fought 2-1 victory over UConn in Wednesday's semifinal, needing a shorthanded goal from **Chloe Aurard** (Villard-de-Lans, France) with just 3:38 left in the game to secure the win. **Skylar Fontaine** (East Greenwich, R.I.) set up the decisive strike and finished the weekend with 20 career points (8g, 12a) in the Hockey East Tournament, tied for fifth most of any skater in league history and tops among blueliners. Her eight power-play points (4g, 4a) are the most of any player in tournament history.

Providence advanced to the title game for the first time since 2012, toppling #5 Maine in a 1-0 overtime affair in the semifinals. **Hunter Barnett** (Caledon, Ont.) buried the winner after getting a diving, no look pass from **Giana Savastano** (Mapleville, R.I.) Friars netminder **Sandra Abstreiter** (Freising, Germany) pitched a 33-save shutout in the semifinal before posting 41 saves in the championship game.

Named to the 2021 Hockey East All-Tournament Team were Frankel, Fontaine, Aurard, and teammate **Alina Mueller** (Winterthur, Switzerland) and they were joined by a duo of Providence Friars in rookie blueliner **Brooke Becker** (Orchard Park, N.Y.) and junior forward **Caroline Peterson** (East Falmouth, Mass.)

FINAL 2020-21 ARMY ROTC HOCKEY EAST STANDINGS

l									
Rk.	Team	GP	W	L	Т	OW	OL	SW	<u>HEPI</u>
1.	Northeastern	19	17	1	1	1	0	0	62.75
2.	Boston College	18	14	4	0	2	0	0	57.04
3.	Providence	17	10	6	1	0	1	0	54.44
4.	Vermont	10	6	4	0	1	0	0	51.94
5.	Maine	16	7	8	1	0	1	1	51.75
6.	Boston University	11	6	5	0	0	0	0	50.47
7.	UConn	18	8	9	1	0	2	1	50.40
8.	New Hampshire	20	6	13	1	0	0	1	45.10
9.	Holy Cross	19	4	14	1	0	0	0	41.05
10.	Merrimack	16	1	15	0	0	0	0	36.57























ARMY ROTC HOCKEY EAST PLAYER OF THE WEEK

AERIN FRANKEL NORTHEASTERN

Aerin Frankel (Briarcliff Manor, N.Y.) was named to her fourth All-Tournament Team and awarded her third Tournament MVP award after backboning the Huskies to their 15th consecutive win in the Hockey East Tournament and their fourth straight Bertagna Trophy. Frankel is a perfect 15-0-0 in the postseason in her career.



PRO AMBITIONS ROOKIE OF THE WEEK

MOLLY GRIFFIN NORTHEASTERN

Molly Griffin (Arlington, Mass.) helped lift Northeastern to the 2021 Hockey East Tournament title, scoring a goal in the championship game that gave the Huskies' a three-goal lead just 2:01 into the third period. She fired two shots on net in the title contest while the marker was the second of her first-year campaign.



HOCKEY EAST DEFENSIVE PLAYER OF THE WEEK

SKYLAR FONTAINE NORTHEASTERN

Skylar Fontaine (East

Greenwich, R.I.) set up the decisive, shorthanded strike in the Huskies' 2-1 semifinal win over UConn. She added a goal and an assist in the championship game. The senior defenseman finished the weekend with 20 career points (8g, 12a) in the Hockey East Tournament, tied for fifth most of any skater in league history and tops among blueliners. Her eight power-play points (4g, 4a) are the most of any player in tournament history.























HOCKEY EAST TOP PERFORMERS

Loryn Porter, ME (Sr., G; North Bay, Ont.) Stopped 22 of 23 shots she faced in a 1-0 setback in the Hockey East Tournament semifinals. She now sits in the top five on several all-time leader boards for the Hockey East Tournament, including goals against average and save percentage, among all goaltenders with at least 100 minutes of postseason work.

Chloe Aurard, NU (Jr., F; Villard-de-Lans, France) Named to the Hockey East All-Tournament Team after scoring four points on three assists and scoring the game-winning goal in the semifinals.

Alina Mueller, NU (Jr., F; Winterthur, Switzerland) Named to the Hockey East All-Tournament Team as she registered four points (2g, 2a) including a game-winning assist in the semifinals, to help the Huskies capture their fourth consecutive Bertagna Trophy.

Hunter Barnett, PC (Jr., F; Caledon, Ont.) Scored the overtime game-winning goal in the semifinals to send the Friars to the championship game for the first time since 2012 in a 1-0 win.

Sandra Abstreiter, **PC** (Sr., G; Freising, Germany) Pitched a 33-save shutout in the semifinal before posting 41 saves in the championship game.

Brooke Becker, **PC** (Fr., D; Orchard Park, N.Y.) Named to the Hockey East All-Tournament Team after scoring the opening goal of a 4-3 win over BU in the quarterfinals, the first-ever postseason win for the Friars over the Terriers. She added two assists and finished with an even plus-minus rating in three tournament games.

Caroline Peterson (Jr., F; East Falmouth, Mass.) Named to the Hockey East All-Tournament Team for her effort in lifting Providence to the Hockey East Championship Game for the first time since 2012. She scored two goals, including the game-winner, as part of a three-point night in the quarterfinal win over BU before finding the back of the net again in the title tilt.





















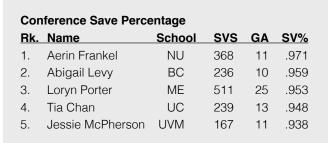
HOCKEY EAST SCORING LEADERS

Rk.	Player	School	Yr.	Pos.	GP PPG	G-A-P
1	Alina Mueller	NU	JR	F	19 1.63	9-22-31
2	Chloé Aurard	NU	JR	F	19 1.11	13- 8-21
	Skylar Fontaine	NU	SR	D	19 1.11	9-12-21
4	Savannah Norcro	ss BC	JR	F	18 1.11	11- 9-20
	Kelly Browne	ВС	JR	F	18 1.11	7-13-20
6	Katy Knoll	NU	SO	F	19 0.95	10- 8-18
7	Hannah Bilka	ВС	SO	F	17 0.88	7- 8-15
	Sara Hjalmarsson	PC	JR	F	17 0.88	5-10-15
9	Maureen Murphy	NU	JR	F	10 1.40	5- 9-14
	Hadley Hartmetz	ВС	SO	D	17 0.82	1-13-14
	Viki Harkness	UConn	JR	F	18 0.78	3-11-14



HOCKEY EAST GOALTENDING LEADERS

Co	Conference Goals Against Average							
Rk.	Name	School	MIN	GA	GAA			
1.	Aerin Frankel	NU	1023:01	11	0.65			
2.	Abigail Levy	ВС	489:49	10	1.22			
3.	Tia Chan	UC	544:40	13	1.43			
4.	Loryn Porter	ME	963:03	25	1.56			
5.	Jessie McPherson	UVM	419:55	11	1.57			

























HOCKEY EAST WEEKLY AWARDS

HOCKEY EAST PLAYER OF THE WEEK

Week Player Nov. 23 Gaby Roy, BC Nov. 30 Lauren DeBlois, PC Kelly Browne, BC Dec. 7 Dec. 14 Natalie Snodgrass, UConn Dec. 21 Val Caldwell, UVM Dec. 28 Nicole Kelly, UNH Jan. 5 Aerin Frankel, NU Jan. 11 Maude Poulin-Labelle, UVM Jan. 18 Alina Mueller, NU Jan. 25 Ava Boutilier, UNH Alina Mueller, NU Maureen Murphy, NU Feb. 1 Aerin Frankel, NU Feb. 8 Feb. 15 Ida Kuoppala, ME Jesse Compher, BU

PRO AMBITIONS ROOKIE OF THE WEEK

Player Week Nov. 23 Morgan Sadler, ME Gaby Roy, BC Nov. 30 Dec. 7 Nicole Kelly, UNH Dec. 14 Millie Sirum, HC Dec. 21 Jada Habisch, UConn Dec. 28 Chavonne Truter, UNH Jan. 5 Bryn Saarela, HC Jessie McPherson, UVM Jan. 11 Jan. 18 Tia Chan, UConn Jan. 25 Brianna Brooks, UNH Natalie Tulchinsky, BC Feb. 1 Feb. 8 Lindsay Bochna, PC Feb. 15 Rahel Enzler, ME Millie Sirum, HC Feb. 22

March 1 Brooke Becker, PC

March 8 Molly Griffin, NU

HOCKEY EAST DEFENSIVE PLAYER OF THE WEEK

Player Week Nov. 23 Sandra Abstreiter, PC Nov. 30 Sandra Abstreiter, PC Dec. 7 Maddy McArthur, BC Dec. 14 Emma Gorski, MC Dec. 21 Loryn Porter, ME Dec. 28 Ava Boutilier, UNH Jan. 5 Jessie McPherson, UVM Cayla Barnes, BC Jan. 11 Jan. 18 Alexie Guay, BC Loryn Porter, ME Jan. 25 Feb. 1 Aerin Frankel, NU Feb. 8 Ava Boutilier, UNH Feb. 15 Abigail Levy, BC Feb. 22 Aerin Frankel, NU March 1 Loryn Porter, ME March 8 Skylar Fontaine, NU

HOCKEY EAST MONTHLY AWARDS

ARMY ROTC PLAYER OF THE MONTH

Feb. 22 Jesse Compher, BU

March 1 Savannah Bouzide, UConn
Aerin Fraknel, NU

March 8 Aerin Frankel, NU

Month Player
Nov./Dec. Sara Hjalmarsson, PC
Jan. Alina Mueller, NU
Feb. Alina Mueller, NU
March

PRO AMBITIONS
ROOKIE OF THE MONTH
Month Player

Nov./Dec. Nicole Kelly, UNH
Jan. Claire Tyo, PC
Feb. Brooke Becker, PC
March

HOCKEY EAST
GOALTENDER OF THE MONTH
Month Player

Nov./Dec. Sandra Abstreiter, PC
Jan. Aerin Frankel, NU
Feb. Aerin Frankel, NU
March

USA Today/USA Hockey Magazine Women's College Hockey Poll - 3/2

Rk.	School, Pts. (FPV)	Record	LW			
1.	Wisconsin, 181 (10)	12-3-1	1			
2.	Northeastern, 176 (9)	18-1-1	2			
3.	Ohio State, 152	11-5-0	3			
4.	Minnesota, 129	11-7-1	4			
5.	Minnesota Duluth, 113	11-5-0	6			
6.	Colgate, 95	13-6-1	5			
7.	Penn State, 74	16-2-2	8			
8.	Boston College, 51	14-5-0	7			
9.	Providence, 39	11-6-1	10			
10.	Clarkson, 16	10-5-0	9			

Others receiving votes: Quinnipiac, 11; St. Lawrence, 5; Mercy-hurst, 3.

USCHO.com Women's College Hockey Poll - 3/8

Rk.	School, Pts. (FPV)	Record	LW
1.	Northeastern, 148 (13)	20-1-1	2
2.	Wisconsin, 137 (2)	14-3-1	1
3.	Ohio State, 119	12-6-0	3
6.	Colgate, 102	15-6-1	5
9.	Minnesota, 79	11-8-1	4
5.	Minnesota Duluth, 66	11-6-0	7
6.	Boston College, 57	14-5-0	6
8.	Penn State, 48	16-3-2	7
7.	Providence, 25	12-7-1	10
8.	Robert Morris, 17	16-7-1	NR

Others receiving votes: St. Lawrence 9, Quinnipiac 7, Clarkson 6, Syracuse 5.





















PNC BANK THREE STARS AWARD

At the conclusion of every Hockey East game, the "PNC Bank Three Stars of The Game" are selected by the members of the media. Season leaders in 2020-21 included:

Player	School	CI.	Pos.
Ava Boutilier	UNH	SR	G
Jillian Fey	ВС	JR	F
Aerin Frankel - Winner	NU	SR	G
Ida Kuoppala	ME	SO	F
Alina Mueller	NU	JR	F
Natalie Snodgrass	UC	SR	F



WEEKLY PNC BANK THREE STARS REPORT

Wednesday 3/3

Hockey East Semifinals at #3 PC 1, #5 ME 0 (OT)

- 1. Hunter Barnett, PC
- 2. Sandra Abstreiter, PC
- 3. Loryn Porter, ME

at #1 NU 2, #7 UConn 1

- 1. Chloe Aurard, NU
- 2. Alina Mueller, NU
- 3. Coryn Tormala, UConn

Saturday 3/6

Hockey East Championship at #1 NU 6, #3 PC 2

- 1. Skylar Fontaine, NU
- 2. Tessa Ward, NU
- 3. Maureen Murphy, NU























Boston College 14-5-0 (14-4-0 HE)



Boston University 6-6-0 (6-5-0 HE)



UConn 9-10-1 (8-9-1 HE)



Holy Cross 4-15-1 (4-14-1 HE)



Maine 8-9-1 (7-8-1 HE)

NOV	<u>'EMBER</u>	
20		W, 6-2
21		W, 4-1
	PROVIDENCE	L, 2-3
28	at Providence	L, 2-3
DEC	EMBER	
4	at UConn	W, 5-3
5	UCONN	W, 3-1
11	NORTHEASTERN	L, 1-4
13	at Northeastern	W, 2-1
JAN	<u>UARY</u>	
8	MERRIMACK	W, 5-3
9	at Merrimack	W, 3-1
15	HOLY CROSS	W, 3-2
	at Holy Cross	W, 5-1
	UCONN	W, 2-1 OT
30	UCONN	W, 3-2
31	at UConn	W, 4-0
FEB	RUARY	
12	PROVIDENCE	W, 2-1 OT
19	BOSTON UNIVERSITY	L, 2-3
20	at Boston University	W, 2-0

L, 1-5

28 UCONN (QF)

DEC 4 5 11	EMBER at New Hampshire at New Hampshire at UConn	W, 2-1 L, 3-4 L, 1-4			
JAN	JARY				
23	MAINE	W, 1-0			
24	MAINE	L, 0-2			
FEBRUARY					
<u> </u>	1071111				
5	MERRIMACK	W, 6-0			
		W, 6-0 W, 2-0			
5	MERRIMACK				
5 7	MERRIMACK at Merrimack	W, 2-0			
5 7 12	MERRIMACK at Merrimack VERMONT VERMONT at Boston College	W, 2-0 L, 0-4			
5 7 12 13	MERRIMACK at Merrimack VERMONT VERMONT	W, 2-0 L, 0-4 W, 4-1			

NO	/EMBER				
21 22		L, 2-6 T, 1-1			
DEC	<u>CEMBER</u>				
4	BOSTON COLLEGE	L, 3-5			
5 11	at Boston College BOSTON UNIVERSITY	L, 1-3 W, 4-1			
	MERRIMACK	W, 4-1			
19		W, 5-0			
JAN	<u>IUARY</u>				
8	VERMONT	L, 0-2			
9	VERMONT	L, 2-3 OT			
15 16		W, 1-0 W, 4-0			
23		L, 1-2 OT			
26	at Northeastern	L, 0-2			
30	at Boston College	L, 2-3			
31	BOSTON COLLEGE	L, 0-4			
	RUARY				
5	···· ··· · -	W, 3-0			
12 13	HOLY CROSS at Holy Cross	W, 1-0 W, 4-2			
28	at Boston College (QF)	W, 5-1			
MARCH					

3 at Northeastern (SF)

L, 1-2

NOV	'EMBER	
20	MAINE	L, 1-2
21	MAINE	W, 3-2
	EMBER	
4		L, 0-2
5	PROVIDENCE	L, 1-4
	at Merrimack	W, 4-2
	MERRIMACK	L, 2-3
23	'	L, 2-6
30	NEW HAMPSHIRE	W, 5-2
JAN	UARY	
	at Vermont	L, 0-4
2	at Vermont	L, 1-6
	PROVIDENCE	L, 2-5
15		L, 2-3
16	BOSTON COLLEGE	L, 1-5
	RUARY	
5		L, 0-8
	at Northeastern	L, 0-12
	at UConn	L, 0-1
	UCONN	L, 2-4
	MAINE	W, 2-1
	MAINE	T, 1-1 OT
25	at New Hampshire (OR)	L, 0-3

NO	<u>/EMBER</u>	
20	at Holy Cross	W, 2-1
21	at Holy Cross	L, 2-3
	<u>CEMBER</u>	
11	at 11011 Hamponio	W, 2-1
12	at New Hampshire	W, 2-1
18	at Providence	L, 0-4
19	at Providence	W, 2-1
	<u>IUARY</u>	
3		L, 0-3
4	at Northeastern	L, 0-1
17		L, 2-3 OT
22	at Boston University	L, 0-1
29	at Boston University	W, 2-0
	BRUARY	
5		L, 0-3
13		W, 2-1
14		W, 6-1
19	··· · , · · · · ·	L, 1-2
20	··· · , · · · · ·	T, 1-1 OT
28	at Vermont (QF)	W, 3-1
	RCH (AT)	
3	at Providence (SF)	L, 0-1 OT



Merrimack 1-15-0 (1-15-0 HE)



New Hampshire 7-14-1 (6-13-1 HE)



Northeastern 20-1-1 (17-1-1 HE)



Providence 12-7-1 (10-6-1 HE)



Vermont 6-5-0 (6-4-0 HE)

DEC	EMBER		NO	/EMBER	
11	HOLY CROSS	L, 2-4	20	BOSTON COLLEGE	L, 2-6
12	at Holy Cross	W, 3-2	21	at Boston College	L, 1-4
18	at UConn	L, 0-4		_	
19	UCONN	L, 0-5	DEC	CEMBER .	
			4	BOSTON UNIVERSITY	L, 1-2
JAN	<u>UARY</u>		5	BOSTON UNIVERSITY	W, 4-3
8	at Boston College	L, 3-5	11	MAINE	L, 1-2
9	BOSTON COLLEGE	L, 1-3	12	MAINE	L, 1-2
15	PROVIDENCE	L, 0-3	19	at Vermont	L, 2-4
17	at Providence	L, 2-4	20	at Vermont	W, 2-0
22	NEW HAMPSHIRE	L, 0-3	23	HOLY CROSS	W, 6-2
23	at New Hampshire	L, 0-4	30	at Holy Cross	L, 2-5
29	at Northeastern	L, 0-5			
30	NORTHEASTERN	L, 0-6	JAN	<u>IUARY</u>	
			8	at Northeastern	L, 1-3
	RUARY		9	NORTHEASTERN	T, 2-2 OT
5	at Boston University	L, 0-6	15	UCONN	L, 0-1
7	BOSTON UNIVERSITY	L, 0-2	16		L, 0-4
13	MAINE	L, 1-2	22		W, 3-0
14	MAINE	L, 1-6	23	MERRIMACK	W, 4-0
				BRUARY	\\\
			5	PROVIDENCE	W, 1-0
			7	at Providence	L, 4-5
			13	NORTHEASTERN	L, 1-6
			14	at Northeastern	L, 1-4
			25	` ,	W, 3-0
			28	at Northeastern (QF)	L, 0-7

DEC	EMBER	
11	at Boston College	W, 4-1
13	BOSTON COLLEGE	L, 1-2
JAN 3 4 8 9 12 17 22 23 26 29	MARY MAINE MAINE NEW HAMPSHIRE at New Hampshire PROVIDENCE MAINE PROVIDENCE at Providence UCONN MERRIMACK	W, 4-1 W, 1-0 W, 3-1 T, 2-2 OT W, 4-0 W, 3-2 OT W, 4-1 W, 5-0 W, 2-0 W, 5-0
30	at Merrimack	W, 6-0
FEB	RUARY	
5 6 13 14 19 20 28	NEW HAMPSHIRE at Vermont	W, 8-0 W, 12-0 W, 6-1 W, 4-1 W, 3-1 W, 7-0
MAF 3 6	ICH UCONN (SF) PROVIDENCE (C)	W, 2-1 W, 6-2

 	21 22 27	VEMBER UCONN at UCONN at Boston College BOSTON COLLEGE	W, 6-2 T, 1-1 W, 3-2 W, 3-2
)	DEC	EMBER	
-)	4 5	HOLY CROSS at Holy Cross MAINE	W, 2-0 W, 4-1 W, 4-0
-		MAINE	L, 1-2
)		<u>UARY</u>	
)		at Holy Cross	W, 5-2
)		at Northeastern	L, 0-4
)		at Merrimack	W, 3-0
		MERRIMACK	W, 4-2
		at Northeastern	L, 1-4
)	23	NORTHEASTERN	L, 0-5
	FEB	RUARY	
		at New Hampshire	L, 0-1
	6	NEW HAMPSHIRE	W, 5-4
	12	at Boston College	L, 1-2 OT
)		BOSTON UNIVERSITY	
	MAF	RCH	
<u> </u>	3	MAINE (SF) at Northeastern (C)	W, 1-0 OT L, 2-6

DEC 19 20	CEMBER NEW HAMPSHIRE NEW HAMPSHIRE	W, 4-2 L, 0-2
<u>JAN</u> 1	IUARY HOLY CROSS	W, 4-0
2	HOLY CROSS	W. 6-1
8	at UConn	W, 2-0
9	at UConn	W, 3-2 OT
FEE	BRUARY	
12	at Boston University	W, 4-0
13	at Boston University	L, 1-4
19	NORTHEASTERN	L, 1-3
20	NORTHEASTERN	L, 1-4
28	MAINE (QF)	L, 1-3

2020-21 SEASON SUPERLATIVES

SHUTOUTS

Date	Player	Team	Opponent	Svs	Result
12/4	Sandra Abstreiter	PC	HC	16	W, 2-0
12/5	Kate Stuart	BU	MC	24	W, 6-0
12/18	Samantha Carpentier-Yelle	UConn	MC	14	W, 4-0
12/18	Sandra Abstreiter	PC	ME	23	W, 4-0
12/19	Tia Chan	UConn	MC	25	W, 5-0
12/20	Ava Boutilier	UNH	UVM	30	W, 2-0
1/1	Jessie McPherson	UVM	HC	17	W, 4-0
1/3	Aerin Frankel	NU	ME	16	W, 3-0
1/4	Aerin Frankel	NU	ME	21	W, 1-0
1/8	Jessie McPherson	UVM	UConn	26	W, 2-0
1/12	Aerin Frankel	NU	PC	32	W, 4-0
1/15	Sandra Abstreiter	PC	MC	22	W, 3-0
1/16	Samantha Carpentier-Yelle	UConn	UNH	20	W, 4-0
1/22	Ava Boutilier	UNH	MC	18	W, 3-0
1/23	Aerin Frankel	NU	PC	27	W, 5-0
1/23	Ava Boutilier	UNH	MC	12	W, 4-0
1/23	Corinne Schroeder	BU	ME	20	W, 1-0
1/24	Loryn Porter	ME	BU	37	W, 2-0
1/26	Aerin Frankel	NU	UConn	14	W, 2-0
1/29	Aerin Frankel	NU	MC	16	W, 5-0
1/30	Gwyneth Philips	NU	MC	21	W, 6-0
1/31	Abigail Levy	BC	UConn	33	W, 4-0
2/5	Aerin Frankel	NU	HC	17	W, 8-0
2/5	Ava Boutilier	UNH	PC	21	W, 1-0
2/5	Samantha Carpentier-Yelle	UConn	ME	29	W, 3-0
2/6	Aerin Frankel	NU	HC	12	W, 12-0
2/7	Corinne Schroeder	BU	MC	18	W, 2-0
2/12	Tia Chan	UConn	HC	20	W, 1-0
2/12	Jessie McPherson	UVM	BU	22	W, 4-0
2/20	Abigail Levy	BC	BU	35	W, 2-0
2/28	Aerin Frankel	NU	UNH	21	W, 7-0
3/3	Sandra Abstreiter	PC	ME	33	W, 1-0 (OT)

40 + SAVES

Date	Goalie	Team	Opponent	Svs.	Result
12/5	Julia Pelletier	HC	PC	43	L, 1-4
12/12	Emma Gorski	MC	HC	44	W, 3-2
12/30	Jada Brenon	HC	UNH	49	W, 5-2
1/23	Tia Chan	UConn	BC	40	L, 1-2 (OT)
1/3	Loryn Porter	ME	NU	44	L, 0-3
1/4	Loryn Porter	ME	NU	40	L, 0-1
1/9	Jada Brenon	HC	PC	43	L, 2-5
1/17	Loryn Porter	ME	NU	51	L, 2-3 (OT)
2/5	Loryn Porter	ME	UConn	41	L, 0-3
3/6	Sandra Abstreiter	PC	NU	41	L, 2-6

HAT TRICKS:

Date	Player	Team	Opponent	Result
11/20	Gaby Roy	BC	UNH	W, 6-2
12/18	Jada Habisch	UConn	MC	W, 4-0
1/29	Maureen Murphy	NU	MC	W, 5-0
12/5	Chloé Aurard	NU	HC	W, 8-0

OVERTIME GOALS:

Date	Player	Team	Opponent	Result
1/9	Theresa Schafzahl	UVM	UConn	W, 3-2 (OT)
1/17	Chloé Aurard	NU	ME	W, 3-2 (OT)
1/23	Jillian Fey	BC	UConn	W, 2-1 (OT)
2/12	Cayla Barnes	BC	PC	W, 2-1 (OT)'
3/3	Hunger Barnett	PC	ME	W, 1-0 (OT)

2020-21 INDIVIDUAL HIGHS:

Goals: 4 - last by Gaby Roy, BC, 4g (11/20 vs. UNH)

Assists: 5 - last by Alina Mueller, NU, 4a (2/6 vs. HC)

Points: 5 - last by Alina Mueller, NU, 1g, 4a (2/6 vs. HC)

Saves: 51 - Loryn Porter, Maine (1/17 vs. NU)

GOAL STREAK:

4:4 - Chloé Aurard, NU (1/12-1/23)

4:5 - Savannah Bouzide, UConn (11/21-12/5)

ASSIST STREAK:

6:8 - Alina Mueller, NU (1/9-1/26)

POINT STREAK:

7:9 - Chloé Aurard, NU (1/9-1/29)

Team Highs:

Goals: 12 - NU vs. HC (12/6)

Shots on Goal: 54 - NU vs. Maine (1/17)
Consecutive Wins: 14 - NU (1/12/21 - present)
Unbeaten streak: 18 (17-0-1) - NU (1/3/21 - present)

THE LAST TIME

A player had four goals:

Gaby Roy, BC (11/20/20 vs. UNH)

In league play: Gaby Roy, BC (11/20/20 vs. UNH)

A rookie had a hat trick:

Jada Habisch, UConn (12/18/20 vs. MC)

In league play: Jada Habisch, UConn (12/18/20 vs. MC)

A defenseman had a hat trick:

Maude Poulin-Labelle, UVM (10/29/19 vs. Dartmouth)
In league play: Toni Ann Miano, BC (1/13/18 vs. NU)

A goaltender recorded 50 saves:

Loryn Porter, Maine 51 (1/17/21 vs. NU)

In league play: Loryn Porter, Maine 51 (1/17/21 vs. NU)

A team won 10 games in a row:

Northeastern, 16 games (1/12/21 to present)

In league play: Northeastern, 13 games, (1/12/21 to 2/28/21)

A team was unbeaten in 10 straight games:

20 - Northeastern (1/3/21- present; 19-0-1)

In league play: 17 - Northeastern (1/3/21-2/20/21; 16-0-1)

A team recorded 50 shots-on-goal:

Northeastern, 54 (1/17/21 vs. Maine)

In league play: Northeastern, 54 (1/17/21 vs. Maine)





















Conference Scoring Leaders

					Scoring										
					GP	G-A-P	PPG	PIM	PP	SH	GW	HT	+/-		
	Alina Mueller	NU	JR	F	19	9-22-31	1.63	3/6	1	0	2	0	+28		
2	Chloé Aurard	NU	JR	F	19	13-8-21	1.11	5/10	3	1	5	1	+25		
	Skylar Fontaine	NU	SR	D F	19	9-12-21	1.11	1/2	5	1	3	0	+28		
4	Savannah Norcross Kelly Browne	BC BC	JR JR	F	18 18	11-9-20 7-13-20	1.11 1.11	2/4 3/6	0	1 1	3 1	0 0	+15 +15		
6	Katy Knoll	NU	SO	F	19	10-8-18	0.95	6/12	1	1	3	0	+19		
	Hannah Bilka	BC	SO	F	17	7-8-15	0.88	1/2	1	2	1	0	+14		
	Sara Hjalmarsson	PC	JR	F	17	5-10-15	0.88	3/6	2	0	1	0	+9		
9	Maureen Murphy	NU	JR	F	10	5-9-14	1.40	1/2	0	1	0	1	+20		
	Hadley Hartmetz	ВС	so	D	17	1-13-14	0.82	4/8	0	0	0	0	+18		
	Viki Harkness	UC	JR	F	18	3-11-14	0.78	0/0	1	0	0	0	+8		
12	Ida Kuoppala	ME	SO	F	14	8-5-13	0.93	0/0	2	1	3	0	+1		
	Savannah Bouzide	UC	SR	F	18	6-7-13	0.72	3/6	2	0	0	0	+4		
1 5	Brooke Hobson Millie Sirum	NU HCR	SR FR	D F	19 17	2-11-13 6-6-12	0.68 0.71	9/18 6/12	1 3	0	0 0	0 0	+25 -11		
13	Bryn Saarela	HCR	FR	F	19	6-6-12	0.71	3/6	0	0	0	0	-11		
	Megan Carter	NU	SO	D	19	5-7-12	0.63	9/18	2	0	0	0	+19		
	Nicole Kelly	UNH	FR	F	20	3-9-12	0.60	10/31	0	0	0	0	-4		
19	Jesse Compher	BU	SR	F	8	7-4-11	1.38	0/0	1	1	2	0	+7		
	Alexie Guay	BC	SO	D	16	5-6-11	0.69	5/10	0	0	0	0	+13		
	Caroline Peterson	PC	JR	F	17	5-6-11	0.65	1/2	2	0	1	0	+3		
	Bailey Burton	PC	SO	F	17	4-7-11	0.65	1/2	1	0	0	0	+1		
	Brooke Becker	PC	FR	D	17	2-9-11	0.65	8/16	1	0	0	0	+2		
	Jillian Fey	BC	JR	F F	18	7-4-11	0.61	8/16	0	0 0	4 1	0	+4 -4		
	Lauren Martin	UNH	JR	Г	20	5-6-11	0.55	2/4	U	U	1	U	-4		
	Defenseman Scoring														
					GP	G-A-P	PPG	PIM	PP	SH	GW	нт	+/-		
1	Skylar Fontaine	NU	SR	D	19	9-12-21	1.11	1/2	5	1	3	0	+28		
2	Hadley Hartmetz	ВС	so	D	17	1-13-14	0.82	4/8	0	0	0	0	+18		
	Brooke Hobson	NU	SR	D	19	2-11-13	0.68	9/18	1	0	0	0	+25		
	Megan Carter	NU	S0	D	19	5-7-12	0.63	9/18	2	0	0	0	+19		
5	Alexie Guay	BC	SO ED	D	16	5-6-11	0.69	5/10	0	0	0	0	+13		
7	Brooke Becker Maude Poulin-Labelle	PC UVM	FR JR	D D	17 10	2-9-11 1-8-9	0.65 0.90	8/16 1/2	1 1	0	0 1	0 0	+2 +7		
,	Cayla Barnes	BC	JR	D	17	3-6-9	0.53	6/12	0	0	2	0	+10		
	Claire Tyo	PC	FR	D	17	3-6-9	0.53	4/8	2	0	1	0	+3		
	Emily Rickwood	UNH	JR	D	20	1-8-9	0.45	4/8	0	0	1	0	-7		
11	Charli Kettlye	UNH	FR	D	19	3-5-8	0.42	3/6	1	0	2	0	-3		
12	Lauren DeBlois	PC	so	D	17	4-3-7	0.41	2/4	3	0	2	0	+2		
	Rae Breton	UNH	so	D	18	1-5-6	0.33	3/6	0	0	0	0	-3		
14	Elise Morphy	ME	FR	D	16	1-4-5	0.31	0/0	1	0	0	0	-3		
	Chloe Gonsalves	PC UC	SR	D D	17	0-5-5	0.29	3/6	0	0	0 1	0 0	+6		
	Camryn Wong Allison Attea	HCR	JR SR	D	18 19	2-3-5 2-3-5	0.28 0.26	2/4 4/8	0 1	0	1	0	-1 -13		
	Emma Lange	HCR	JR	D		1-4-5	0.26	8/16	0	0	0	0	-10		
	. .							-, -							
			Fre	est	nman Sc	oring									
					GP	G-A-P	PPG	PIM	PP	SH	GW	HT	+/-		
1	Millie Sirum	HCR	FR	F	17	6-6-12	0.71	6/12	3	0	0	0	-11		
	Bryn Saarela	HCR	FR	F	19	6-6-12	0.63	3/6	0	0	0	0 0	-6		
1	Nicole Kelly Brooke Becker	UNH PC	FR FR	F D	20 17	3-9-12 2-9-11	0.60 0.65	10/31 8/16	0 1	0	0 0	0	-4 +2		
	Jada Habisch	UC	FR	F	18	5-5-10	0.56	2/4	1	0	1	1	+8		
	Claire Tyo	PC	FR	D	17	3-6-9	0.53	4/8	2	0	1	0	+3		
	Gaby Roy	ВС	FR	F	9	5-3-8	0.89	2/4	1	0	2	1	+7		
	Rahel Enzler	ME	FR	F	15	3-5-8	0.53	0/0	1	0	0	0	+1		
	Charli Kettlye	UNH	FR	D	19	3-5-8	0.42	3/6	1	0	2	0	-3		
	Chavonne Truter	UNH	FR	F	19	4-3-7	0.37	10/20	0	0	0	0	-3		
11	Lindsay Bochna	PC	FR	F	15	5-1-6	0.40	3/6	0	0	2	0	+3		
	Avery Myers	UNH	FR	F	16	4-2-6	0.38	2/4	0	0	0	0	+3		
	Brianna Brooks	UNH	FR FR	F F	16 19	4-2-6 2-4-6	0.38 0.32	3/6 5/10	0 1	0	1 0	0 0	-5 -8		
	Lilly Feeney Ciara Wall	HCR UNH	FR FR	F	19 19	2-4-6 0-6-6	0.32	5/10 0/0	0	0 0	0	0	-8 +1		
	Ciara Trail	OINII	1 1	•	1.7	0 0 0	5.52	3/0	J	J	U	J			

Conference Scoring Leaders

Goal Scoring						GP	G	GPG	Assist Scoring					GF	• А	APG
1 Chloé Aurard		NU	J JI	2	F	19	13	0.68	1 Alina Mueller		NU	JR	F	19		
2 Savannah Norcross		ВС			F	18	11	0.61	2 Hadley Hartmetz		ВС	SC		17		
3 Katy Knoll		NU	J S	0	F	19	10	0.53	Kelly Browne		ВС	JR	F	18	3 13	0.72
4 Skylar Fontaine		NU	J S	R	D	19	9	0.47	4 Skylar Fontaine		NU	SR	D	19	12	0.63
Alina Mueller		NU	J JI	2	F	19	9	0.47	5 Viki Harkness		UC	JR	F	18	3 11	0.61
6 Ida Kuoppala		ME	S	0	F	14	8	0.57	Brooke Hobson		NU	SR	D	19	11	0.58
7 Jesse Compher		Вι	J S	R	F	8	7	0.88	7 Sara Hjalmarsson		PC	JR	F	17	7 10	0.59
Hannah Bilka		ВС	S	0	F	17	7	0.41	8 Maureen Murphy		NU	JR	F	10) 9	0.90
Jillian Fey		ВС) JF	2	F	18	7	0.39	Brooke Becker		PC	FR	D	17	7 9	0.53
Kelly Browne		ВС) JI	₹	F	18	7	0.39	Savannah Norcross		ВС	JR	F	18	3 9	0.50
11 6 Players Tied With							6		Nicole Kelly		UNH	FR	F	20) 9	0.45
									12 6 Players Tied With						8	
Power Play Goals						GP	G	GPG	Power Play Points				GP		G-A-F	PPG
1 Skylar Fontaine	N	IU	SR	D		19	5	0.26	1 Alina Mueller	NU	JR	F	19	1	-10-11	
2 Millie Sirum		ICR	FR	F		17	3	0.20	2 Skylar Fontaine	NU	SR		19	1	5-2-7	
Lauren DeBlois		C	SO)	17	3	0.18	3 Brooke Hobson	NU	SR		19		1-5-6	
Chloé Aurard		IU	JR	F		19	3	0.16	4 Ida Kuoppala	ME	SO		14		2-3-5	
Jada Christian		INH	SO			20	3	0.15	Millie Sirum	HCR	FR	F	17		3-2-5	
6 8 Players Tied With	Ü		50	•		_0	2	0.15	Sara Hjalmarsson	PC	JR	F	17		2-3-5	
o o mayero mea men							_		Caroline Peterson	PC	JR	F	17		2-3-5	
									Claire Tyo	PC	FR	D	17		2-3-5	
									9 Chloe Gonsalves	PC	SR		17		0-4-4	
									Bryn Saarela	HCR	FR	F	19		0-4-4	
									Jada Christian	UNH	so	F	20		3-1-4	
Shorthanded Goals						GP	G	GPG	Game-Winning Goals					GI	P 6	GPG
1 Annelise Rice		PC		SR.	F	16	2	0.12	1 Chloé Aurard	3	NU	J JF	R F			
Hannah Bilka		BC			F	17	2	0.12	2 Jillian Fey		BC					
3 10 Players Tied With		ьс		,0	•	1.7	1	0.12	3 Ida Kuoppala		ME					
3 10 Hayers Fied With							-		Annelise Rice		PC					
									Savannah Norcross		BC					
									Natalie Snodgrass		UC					
									Skylar Fontaine		NU					
									Katy Knoll		NU		0 F			
									9 7 Players Tied With						2	
Plus-Minus						GP		+/-	Hat Tricks						GP	нт
1 Skylar Fontaine		N	IU	SR	D	19		+28	1 Gaby Roy		ВС	F	R	F	9	1
Alina Mueller			IU	JR	F	19		+28	Maureen Murphy		NU	Ji		F	10	1
3 Brooke Hobson			IU	SR	D	19		+25	Jada Habisch		UC	F		F	18	1
Chloé Aurard				JR	F	19		+25	Chloé Aurard		NU			F	19	1
5 Maureen Murphy				JR	F	10		+20								
6 Megan Carter				SO	D	19		+19								
Katy Knoll				SO	F	19		+19								
8 Hadley Hartmetz				SO	D	17		+18								
9 Savannah Norcross				JR	F	18		+15								
Kelly Browne		В		JR	F	18		+15								
Blocked Shots				GP		BLK		BLK/G	Face-Off Percentage	<u> </u>				FW	FL	FO %
1 Emily Rickwood	UNH	JR	D	20		48		2.40	1 Danielle Fox		JC	JR	F	219	104	.678
2 Taylor Leech	ME	SR	D	16		47		2.94	2 Ally Johnson		1E	JR		158	94	.627
3 Allison Attea	HCR	SR	D	19		40		2.11	3 Jada Christian		JNH		F	34	21	.618
Maddie Truax	UNH	SR	D	20		40		2.00	4 Kelly Browne		3C	JR		219	145	.602
5 Julia MacLean	MC	JR	D	15		33		2.20	5 Jesse Compher		BU	SR		91	63	.591
Cayla Barnes	BC	JR	D	17		33		1.94	6 Theresa Schafzahl		JVM	JR	F	23	16	.590
7 Bailey Bennett	HCR	SR	D	17		32		1.88	7 Alina Mueller		NU	JR		206	145	.587
8 Chloe Gonsalves	PC	SR	D	17		31		1.82	8 Savannah Bouzide		JC	SR		159	112	.587
9 Emma Lange	HCR	JR	D	19		29		1.53	9 Natálie Mlynková		JVM	FR		105	74	.587
Megan Carter	NU	SO		19		29		1.53	10 Allison Reeb		1C	SO		39	30	.565
			_					2.55			-				23	.505

Conference Goaltending Leaders

1 Aerin Frankel						Goa	als	Agains	st Avera	ige						
2 Abigail Levy 3 Tia Chan 4 Loryn Porter 5 Me SR 16 963:03 25 1.56 7-8-1 1 511 953 5 Jessie McPherson 6 Kate Stuart 7 Corinne Schroeder 8 DU SR 7 4419:55 11 1.57 4-3-0 3 167 9388 6 Kate Stuart 8 Boul JR 4 238:36 7 1.76 3-1-0 1 104 937 7 Corinne Schroeder 8 DU SR 7 380:52 12 1.84 3-4-0 2 147 9.225 8 Sandra Abstretter 9 PC JR 17 1018:19 33 1.94 10-6-1 3 424 9.28 9 Samantha Carpentier-Yelle 10 VNH SR 18 1051:55 45 2.57 6-11-1 4 480 9.914 11 Jada Brenon 12 Abigail Levy 8 DE JR 9 Minutes 14 Tia Chan 15 Aria Carpentier-Yelle 16 Aria Carpentier-Yelle 17 Aria Carpentier-Yelle 18 Aria Carpentier-Yelle 19 Save Percentier 10 Ava Boutilier 10 Ava Boutilier 10 Ava Boutilier 11 Jada Brenon 11 Aerin Frankel 10 C JR 17 1018:19 33 1.94 10-6-1 3 424 9.928 13 Loryn Porter 14 Aria Carpentier-Yelle 19 C JR 17 1018:19 33 1.14-0 0 50 Saves 19 Save Mc So 15 861:11 55 3.83 1-14-0 0 469 8.895 10 Ava Boutilier 10 Ava Boutilier 10 Ava Boutilier 11 Jada Brenon 11 Aerin Frankel 10 C JR 17 1018:19 33 1.94 10-6-1 3 424 9.928 13 Loryn Porter 14 Tia Chan 15 Aria Carpentier-Yelle 16 Kate Stuart 17 Aria Carpentier-Yelle 18 U JR 7 1018:19 33 1.94 10-6-1 3 424 9.928 14 Tia Chan 15 Aria Carpentier-Yelle 16 Kate Stuart 17 Aria Carpentier-Yelle 18 U JR 7 1018:19 33 1.94 10-6-1 3 424 9.928 18 Corinne Schroeder 19 Aria Carpentier-Yelle 10 Ava Boutilier 11 Jada Brenon 10 HCR JR 18 30.1 542 11 Jada Brenon 10 HCR JR 18 18 1051:55 545 12 Loryn Porter 11 Ade Brenon 12 Lerma Gorski 13 Ada Brenon 14 CR JR 18 30.1 542 14 Alexin Frankel 14 Alexin Grankel 15 Alexin Grankel 15 Alexin Grankel 16 Aria Carpentier-Yelle 17 Alexin Grankel 18 Alexin Grankel 19 Alexin Grankel 19 Alexin Grankel 19 Alexin Grankel 10 Ava Boutilier 10 Ava B								GP	Minutes	GA	GAA	Record	so	Sav	es .	Save %
3 Ta Chan UC FR 9 544.40 13 1.43 4.4-1 2 2299 9.48 4 Loryn Porter ME SR 16 963-03 25 1.56 7-8-1 1 511 953 5 Jessie McPherson UVM FR 7 419:55 11 1.57 4-3-0 3 167 .938 6 Kate Stuart BU JR 4 238:36 7 1.76 3-1-0 1 104 .937 7 Corinne Schroeder BU SR 7 390:52 12 1.84 3-4-0 2 147 .925 8 Sandra Abstreiter PC JR 17 1018:19 33 1.94 10-6-1 3 424 .928 9 Samantha Carpentier-Yelle UC JR 11 5-40:01 19 2.11 4-5-0 3 221 .921 10 Ava Boutliller UNH SR 18 1051:55 45 2.57 6-11-1 4 480 .914 11 Jada Brenon HCR JR 18 999:04 60 3.60 4-13-1 0 542 .900 12 Emma Gorski MC SO 15 861:11 55 3.83 1-14-0 0 469 .895 Save Percentage Save Percentage Save Mc So 15 861:11 55 3.83 1-14-0 0 469 .895 1 Aerin Frankel NU SR 17 1023:01 11 0.65 15-1-1 8 368 9.71 2 Abigail Levy BC JR 9 489:49 10 1.22 6-2-0 2 236 .959 3 Loryn Porter ME SR 16 963:03 25 1.56 7-8-1 1 511 .953 4 Ta Chan UC FR 9 544:40 13 1.43 4-4-1 2 239 .948 5 Jessie McPherson UVM FR 7 419:55 11 1.57 4-3-0 3 167 .938 8 Corinne Schroeder BU JR 4 238:36 7 1.76 3-1-0 1 104 .937 7 Sandra Abstreiter PC JR 17 1018:19 33 1.94 10-6-1 3 424 .928 8 Corinne Schroeder BU SR 7 300:52 12 1.56 7-8-1 1 511 .953 8 Save McPherson UVM FR 7 419:55 11 1.57 4-3-0 3 167 .938 8 Corinne Schroeder BU SR 7 300:52 12 1.84 3-4-0 2 147 .925 9 Samantha Carpentier-Yelle UC JR 11 540:01 19 2.11 4-5-0 3 221 .921 10 Ava Boutliller UNH SR 18 30.1 542 .990 12 Emma Gorski MC SO 15 861:11 55 3.83 1-14-0 0 469 .895 Saves CP SVS/6 Save Shutouts CP SVS/6 Save Shut	1	Aerin Frankel			-	NU	SR	17	1023:01	11	0.65	15-1-1	8	3	868	.971
4 Loryn Porter ME SR 16 963-03 25 1.56 7-8-1 1 511 953 5 Jessie McPherson UVM FR 7 419-55 11 1.57 4-3-0 3 167 9.38 6 Kate Stuart BU JR 4 238:36 7 1.76 3-1-0 1 1.04 9.37 7 Corinne Schroeder BU SR 7 390:52 12 1.84 3-4-0 2 147 9.25 9 Samantha Carpentier-Yelle UC JR 17 1018:19 33 1.94 10-6-1 3 424 9.28 9 Samantha Carpentier-Yelle UC JR 11 540:01 19 2.11 4-5-0 3 221 9.91 10 Ava Boutilier UNH SR 18 1051:55 45 2.57 6-11-1 4 480 9.914 11 Jada Brenon HCR JR 18 999:04 60 3.60 4-13-1 0 542 9.900 12 Emma Gorski MC SO 15 861:11 55 3.83 1-14-0 0 469 8.895 Save Percentage Sa	2	Abigail Levy			-	вс	JR	9	489:49	10	1.22	6-2-0	2	2	236	.959
5 Jessie McPherson 6 Kate Stuart 7 derinne Schroeder 8 BU JR 4 238:36 7 1.76 3-1-0 1 104 .937 7 Corinne Schroeder 8 BU JR 4 238:36 7 1.76 3-1-0 1 104 .937 8 Sandra Abstreiter PC JR 17 1018:19 33 1.94 10-6-1 3 424 .928 9 Samantha Carpentier-Yelle UC JR 11 5-00.01 19 2.11 4-5-0 3 221 .921 10 Ava Boutilier 11 Jada Brenon HCR JR 18 999.04 60 3.60 4-13-1 0 542 .9900 12 Emma Gorski MC SO 15 861:11 55 3.83 1-14-0 0 469 .895 Save Percentage Save Percentage FW Minutes GA GAA Record SO Saves PGP Minutes GA GAA Record SO Saves 1 Aerin Frankel NU SR 17 1023:01 11 0.65 15-1-1 8 368 .971 2 Abigall Levy BC JR 9 489:49 10 1.22 6-2-0 2 236 .959 3 Loryn Porter ME SR 16 963:03 25 1.56 7-8-1 1 511 .953 3 Loryn Porter BU JR 4 238:36 7 1.76 3-1-0 1 104 .937 5 Jessie McPherson UVM FR 7 419:55 11 1.57 4-3-0 3 167 .938 5 Jessie McPherson UVM FR 7 419:55 11 1.57 4-3-0 3 167 .938 6 Kate Stuart BU JR 4 238:36 7 1.76 3-1-0 1 104 .937 7 Sandra Abstreiter PC JR 17 1018:19 33 1.94 10-6-1 3 424 .928 8 Corinne Schroeder BU SR 7 300:52 12 1.84 3-4-0 2 147 .925 Saves Save Mc So 15 861:11 55 3.83 1-14-0 0 469 .895 Save McPherson UVM FR 7 419:55 11 1.57 4-3-0 3 167 .938 6 Kate Stuart BU JR 8 28 16 963:03 25 1.56 7-8-1 1 511 .953 8 Corinne Schroeder BU JR 8 18 1051:55 51 1.57 4-3-0 3 167 .938 8 Corinne Schroeder BU JR 8 18 1051:55 54 2.57 6-11-1 4 480 .914 11 Jada Brenon HCR JR 18 30.1 542 11 Jada Brenon HCR JR 18 30.1 542 11 Jada Brenon HCR JR 18 30.1 542 12 Lerma Gorski MC SO 15 313 469 Samantha Carpentier-Yelle UV JR 11 540:01 19 2.11 4-5-0 3 221 .921 10 Ava Boutilier UNH SR 18 6.7 480 3 Ava Boutilier UNH	3	Tia Chan				UC	FR	9	544:40	13	1.43	4-4-1	2	2	239	.948
6 Kate Stuart 7 Corinne Schroeder 8 BU JR 4 238:36 7 1.76 3-1-0 1 1 104 9.937 7 Corinne Schroeder 8 BU SR 7 390:52 12 1.84 3-4-0 2 147 9.925 8 Sandra Abstreiter PC JR 17 1018:19 33 1.94 10-6-1 3 424 9.28 9 Samantha Carpentier-Yelle UC JR 11 540:01 19 2.11 4-5-0 3 221 9.91 10 Ava Boutilier UNH SR 18 1051:55 45 2.57 6-11-1 4 480 9.914 11 Jada Brenon HCR JR 18 999:04 60 3.60 4-13-1 0 542 9.90 12 Emma Gorski **Boutilier** **Boutilier** **Boutilier** **Boutilier** **Boutilier** **Bo	4	Loryn Porter				ME	SR	16	963:03	25	1.56	7-8-1	1	5	11	.953
8 Sandra Abstreiter BU SR 7 390;52 12 1.84 3-4-0 2 147 9.25 8 Sandra Abstreiter PC JR 17 1018:19 33 1.94 10-6-1 3 424 9.28 9 Samantha Carpentier-Yelle UC JR 11 540:01 19 2.11 4-5-0 3 221 9.21 10 Ava Boutilier UNH SR 18 1051:55 45 2.57 6-11-1 4 480 9.14 11 Jada Brenon HCR JR 18 999:04 60 3.60 4-13-1 0 5-42 9.900 12 Emma Gorski MC SO 15 861:11 55 3.83 1-14-0 0 469 8.95 Save Percentage FR	5	Jessie McPherson			1	UVM	FR	7	419:55	11	1.57	4-3-0	3	1	.67	.938
8 Sandra Abstreiter 9 Samantha Carpentier-Yelle 10 Ava Boutilier 10 Ava Boutilier 11 Jada Brenon 12 Emma Gorski 12 Emma Gorski 13 Mel Brenon 14 Acrin Frankel 15 Jassie McPherson 15 Jassie McPherson 16 Kate Stuart 17 Java Boutilier 18 Java Boutilier 19 Java Boutilier 20 Java Boutilier 20 Java Boutilier 20 Java Boutilier 21 Java Boutilier 21 Java Boutilier 22 Java Boutilier 23 Java Boutilier 24 Java Boutilier 25 Java Boutilier 26 Java Boutilier 27 Java Boutilier 28 Java Boutilier 28 Java Boutilier 28 Java Boutilier 30 Java Boutilier 40 Java Boutilier 40 Java Boutilier 40 Java Boutilier 41 Java Boutilier 41 Java Boutilier 42 Java Boutilier 43 Ava Boutilier 44 Java Boutilier 45 Java Boutilier 46 Java Boutilier 47 Java Boutilier 48 Java Boutilier 49 Java Boutilier 40 Java Boutilier 40 Java Boutilier 40 Java Boutilier 40 Java Boutilier 41 Java Boutilier 41 Java Boutilier 41 Java Boutilier 42 Java Boutilier 43 Ava Boutilier 44 Java Boutilier 54 Java Boutilier 55 Java Boutilier 65 Java Boutilier 76 Java Boutilier 77 Java Boutilier 86 Java Boutilier 87 Java Boutilier 88 Java Boutilier 98 Java Boutilier 99 Java Boutilier 90 Java Boutilier	6	Kate Stuart				ВU	JR	4	238:36	7	1.76	3-1-0	1	1	.04	.937
9 Samantha Carpentier-Yelle 10 Ava Boutillier 11 Jada Brenon 12 Emma Gorski 11 Jada Brenon 12 Emma Gorski 11 Jada Brenon 13 Emma Gorski 14 Emma Gorski 15 Save Percentage Save Percentage GP Minutes GA GAA Record SO Saves Save % 1 Aerin Frankel 2 Abigall Levy 3 BC JR 9 489:49 10 1.22 6-2-0 2 236 .959 3 Loryn Porter 4 ME SR 16 963:03 25 1.56 7-8-1 1 511 .953 4 Tia Chan 10 UC FR 9 544:40 13 1.43 4-4-1 2 239 .948 5 Jessie McPherson 10 UVM FR 7 419:55 11 1.57 4-3-0 3 167 .938 6 Kate Stuart 1 BU JR 4 288:36 7 1.76 3-1-0 1 10 4-9 1 1	7	Corinne Schroeder				ВU	SR	7	390:52	12	1.84	3-4-0	2	1	.47	.925
10 Ava Boutliller	8	Sandra Abstreiter				PC	JR	17	1018:19	33	1.94	10-6-1	3	4	24	.928
11 Jada Brenon	9	Samantha Carpentier-Yelle				UC	JR	11	540:01	19	2.11	4-5-0	3	2	21	.921
Salve Percentage Percentage Salve Percentage Percent	10	Ava Boutilier				UNH	SR	18	1051:55	45	2.57	6-11-1	4	4	180	.914
Save Percentage	11	Jada Brenon				HCR	JR	18	999:04	60	3.60	4-13-1	0	5	42	.900
Aerin Frankel	12	Emma Gorski				MC	SO	15	861:11	55	3.83	1-14-0	0	4	169	.895
Aerin Frankel							Sav	e Per	centage							
1 Aerin Frankel									_		GΔΔ	Record	so	Sav	/AC	Save %
2 Abigail Levy 3 Loryn Porter ME SR 16 963:03 25 1.56 7-8-1 1 511 .953 4 Tia Chan UC FR 9 544:40 13 1.43 4-4-1 2 239 .948 5 Jessie McPherson UVM FR 7 419:55 11 1.57 4-3-0 3 167 .938 6 Kate Stuart BU JR 4 238:36 7 1.76 3-1-0 1 104 .937 7 Sandra Abstreiter PC JR 17 1018:19 33 1.94 10-6-1 3 424 .928 8 Corinne Schroeder BU SR 7 390:52 12 1.84 3-4-0 2 147 .925 9 Samantha Carpentier-Yelle UC JR 11 540:01 19 2.11 4-5-0 3 221 .921 10 Ava Boutilier UNH SR 18 1051:55 45 2.57 6-11-1 4 480 .914 11 Jada Brenon HCR JR 18 30.1 542 1 Jada Brenon HCR JR 18 30.1 542 1 Jada Brenon HCR JR 18 30.1 542 2 Loryn Porter ME SR 16 31.9 511 2 Ava Boutilier UNH SR 18 30.1 542 1 Jada Brenon HCR JR 18 30.1 542 1 Aerin Frankel NU SR 17 8 2 Loryn Porter ME SR 16 31.9 511 2 Ava Boutilier UNH SR 18 4 3 Ava Boutilier UNH SR 18 26.7 480 3 Jessie McPherson UVM FR 7 3 4 Emma Gorski MC SO 15 31.3 469 Samantha Carpentier-Yelle UC JR 11 34 6 Aerin Frankel NU SR 17 3 3 Au Boutilier UNH SR 18 26.7 480 Samantha Carpentier-Yelle UC JR 11 3 3 6 Aerin Frankel NU SR 17 3 8 Abigail Levy BC JR 9 26.6 239 Abigail Levy BC JR	1	Aerin Frankel				NU	SR									
3 Loryn Porter																
4 Tia Chan UC FR 9 544:40 13 1.43 4-4-1 2 239 .948 5 Jessie McPherson UVM FR 7 419:55 11 1.57 4-3-0 3 167 .938 6 Kate Stuart BU JR 4 238:36 7 1.76 3-1-0 1 104 .937 7 Sandra Abstreiter PC JR 17 1018:19 33 1.94 10-6-1 3 424 .928 8 Corinne Schroeder BU SR 7 390:52 12 1.84 3-4-0 2 147 .925 9 Samantha Carpentier-Yelle UC JR 11 540:01 19 2.11 4-5-0 3 221 .921 10 Ava Boutilier UNH SR 18 1051:55 45 2.57 6-11-1 4 480 .914 11 Jada Brenon HCR JR 18 999:04 60 3.60 4-13-1 0 542 .900 12 Lemma Gorski MC SR 18 <t< td=""><td></td><td></td><td></td><td></td><td></td><td></td><td></td><td></td><td></td><td></td><td></td><td></td><td></td><td></td><td></td><td></td></t<>																
S Jessie McPherson		•														
Saves Susy Shutouts BU JR 4 238:36 7 1.76 3-1-0 1 104 .937																
7 Sandra Abstreiter																
8 Corinne Schroeder 9 Sumantha Carpentier-Yelle UC JR 11 540:01 19 2.11 4-5-0 3 221 .921 10 Ava Boutilier UNH SR 18 1051:55 45 2.57 6-11-1 4 480 .914 11 Jada Brenon HCR JR 18 18 1051:55 45 2.57 6-11-1 4 480 .914 11 Jada Brenon HCR JR 18 30.1 542 1 Aerin Frankel NU SR 17 8 2 Loryn Porter ME SR 16 31.9 511 2 Ava Boutilier UNH SR 18 26.7 480 3 Jessie McPherson UVM FR 7 3 4 Emma Gorski MC SO 15 31.3 469 Samantha Carpentier-Yelle UC JR 11 3 6 Aerin Frankel NU SR 17 3 6 Aerin Frankel NU SR 17 21.6 368 6 Corinne Schroeder BU SR 17 23.9 167 Loryn Porter ME NU SR 17 22.9 10 Maddy McArthur BC JR 18 20.1 221 9 Gwyneth Philips NU SC JR 9 26.0 19 Samantha Carpentier-Yelle UC JR 11 10 Maddy McArthur BC JR 16 29.3 176 Kate Stuart BU JR 4 26.0 104 14 Kelly Pickreign BC JR 4 22.2 89 15 Nikki Harnett UNH SO 2 28.5 57																
9 Samantha Carpentier-Yelle 10 Ava Boutilier 11 Jada Brenon 12 Emma Gorski 12 Loryn Porter 13 Ava Boutilier 14 C JR 18 30.1 542 15 Loryn Porter 15 Sandra Abstreiter 16 Aerin Frankel 17 Sandra Abstreiter 18 PC JR 17 24.9 19 Sandra Abstreiter 19 C JR 17 21.6 368 10 Aerin Frankel 10 NU SR 17 10 Again Abstreiter 11 Aerin Frankel 12 Ava Boutilier 13 Again Abstreiter 14 Again Abstreiter 15 Sandra Abstreiter 16 Aerin Frankel 17 Again A																
10 Ava Boutilier																
HCR JR 18 999:04 60 3.60 4-13-1 0 542 .900		·														
Saves GP SVS Saves Shutouts NU SR 17 8 8 1 1 2 1 2 4 4 8 8 1 1 3 1 3 1 1 4 9 1 8 8 1 1 3 1 1 1 1 1 1 1																
1 Jada Brenon HCR JR 18 18 30.1 542 1 Aerin Frankel NU SR 17 8 2 Loryn Porter ME SR 16 31.9 511 2 Ava Boutilier UNH SR 18 4 3 Ava Boutilier UNH SR 18 26.7 480 3 Jessie McPherson UVM FR 7 3 4 Emma Gorski MC SO 15 31.3 469 Samantha Carpentier-Yelle UC JR 11 3 5 Sandra Abstreiter PC JR 17 24.9 424 Sandra Abstreiter PC JR 17 3 6 Aerin Frankel NU SR 17 21.6 368 6 Corinne Schroeder BU SR 7 2 7 Tia Chan UC FR 9 26.6 239 Abigail Levy BC JR 9 2 8 Abigail Levy BC JR 9 26.2 236 Tia Chan UC FR 9 2 9 Samantha Carpentier-Yelle UC JR 11 20.1 221 9 Gwyneth Philips NU SO 2 10 Maddy McArthur BC JR 6 29.3 176 Kate Stuart BU JR 4 11 12 20.1 147 11 11 12 20.1 147 11 11 12 20.1 147 11 11 12 20.1 147 11 11 12 20.1 147 11 11 12 20.1 147 11 11 11 11 11 11 11 11 11 11 11 11 11																
1 Jada Brenon HCR JR 18 18 30.1 542 1 Aerin Frankel NU SR 17 8 2 Loryn Porter ME SR 16 31.9 511 2 Ava Boutilier UNH SR 18 4 3 Ava Boutilier UNH SR 18 26.7 480 3 Jessie McPherson UVM FR 7 3 4 Emma Gorski MC SO 15 31.3 469 Samantha Carpentier-Yelle UC JR 11 3 5 Sandra Abstreiter PC JR 17 24.9 424 Sandra Abstreiter PC JR 17 3 6 Aerin Frankel NU SR 17 21.6 368 6 Corinne Schroeder BU SR 7 2 7 Tia Chan UC FR 9 26.6 239 Abigail Levy BC JR 9 2 8 Abigail Levy BC JR 9 26.2 236 Tia Chan UC FR 9 2 9 Samantha Carpentier-Yelle UC JR 11 20.1 221 9 Gwyneth Philips NU SO 2 10 Maddy McArthur BC JR 6 29.3 176 Kate Stuart BU JR 4 11 12 20.1 147 11 11 12 20.1 147 11 11 12 20.1 147 11 11 12 20.1 147 11 11 12 20.1 147 11 11 12 20.1 147 11 11 11 11 11 11 11 11 11 11 11 11 11	_															
2 Loryn Porter ME SR 16 31.9 511 2 Ava Boutilier UNH SR 18 4 3 Ava Boutilier UNH SR 18 26.7 480 3 Jessie McPherson UVM FR 7 3 4 Emma Gorski MC SO 15 31.3 469 Samantha Carpentier-Yelle UC JR 11 3 5 Sandra Abstreiter PC JR 17 24.9 424 Sandra Abstreiter PC JR 17 3 6 Aerin Frankel NU SR 17 21.6 368 6 Corinne Schroeder BU SR 7 2 7 Tia Chan UC FR 9 26.6 239 Abigail Levy BC JR 9 2 8 Abigail Levy BC JR 11 20.1 221 9 Gwyneth Philips NU SO 2 1 10 Maddy McArthur BC JR 7 23.9 167 Loryn						-										
3 Ava Boutilier UNH SR 18 26.7 480 480 Samantha Carpentier-Yelle UVM FR 7 3 4 Emma Gorski MC SO 15 31.3 469 Samantha Carpentier-Yelle UC JR 11 3 5 Sandra Abstreiter PC JR 17 24.9 424 Sandra Abstreiter PC JR 17 3 6 Aerin Frankel NU SR 17 21.6 368 6 Corinne Schroeder BU SR 7 2 7 Tia Chan UC FR 9 26.6 239 Abigail Levy BC JR 9 2 8 Abigail Levy BC JR 9 26.2 236 Tia Chan UC FR 9 9 9 Samantha Carpentier-Yelle UC JR 11 20.1 221 9 Gwyneth Philips NU SO 2 2 10 Maddy McArthur BC JR 6 29.3 176 Kate Stuart BU JR 4 1 11 Jessie McPherson UVM FR 7 23.9 167 Loryn Porter ME SR 16 1 12 Corinne Schroeder BU JR 4 26.0 104 147 13 Kate Stuart BU JR 4 22.2 89 89 15 Nikki Harnett UNH SO 2 28.5 57																
4 Emma Gorski MC SO 15 31.3 469 Samantha Carpentier-Yelle UC JR 11 3 5 Sandra Abstreiter PC JR 17 24.9 424 Sandra Abstreiter PC JR 17 3 6 Aerin Frankel NU SR 17 21.6 368 6 Corinne Schroeder BU SR 7 2 7 Tia Chan UC FR 9 26.6 239 Abigail Levy BC JR 9 2 8 Abigail Levy BC JR 9 26.2 236 Tia Chan UC FR 9 2 9 Samantha Carpentier-Yelle UC JR 11 20.1 221 9 Gwyneth Philips NU SO 2 1 10 Maddy McArthur BC JR 6 29.3 176 Kate Stuart BU JR 4 1 12 Corinne Schroeder BU SR 7 21.0 147																
5 Sandra Abstreiter PC JR 17 24.9 424 Sandra Abstreiter PC JR 17 3 6 Aerin Frankel NU SR 17 21.6 368 6 Corinne Schroeder BU SR 7 2 7 Tia Chan UC FR 9 26.6 239 Abigail Levy BC JR 9 2 8 Abigail Levy BC JR 9 26.2 236 Tia Chan UC FR 9 2 9 Samantha Carpentier-Yelle UC JR 11 20.1 221 9 Gwyneth Philips NU SO 2 1 10 Maddy McArthur BC JR 6 29.3 176 Kate Stuart BU JR 4 1 11 Jessie McPherson UVM FR 7 23.9 167 Loryn Porter ME SR 16 1 12 Corinne Schroeder BU JR 4 26.0 104 4																
6 Aerin Frankel NU SR 17 21.6 368 6 Corinne Schroeder BU SR 7 2 7 Tia Chan UC FR 9 26.6 239 Abigail Levy BC JR 9 2 8 Abigail Levy BC JR 9 26.2 236 Tia Chan UC FR 9 2 9 Samantha Carpentier-Yelle UC JR 11 20.1 221 9 Gwyneth Philips NU SO 2 1 10 Maddy McArthur BC JR 6 29.3 176 Kate Stuart BU JR 4 1 11 Jessie McPherson UVM FR 7 23.9 167 Loryn Porter ME SR 16 1 12 Corinne Schroeder BU JR 4 26.0 104 14 Kelly Pickreign BC JR 4 22.2 89 15 Nikki Harnett UNH SO 2 28.5 <											•	-Yelle				
7 Tia Chan UC FR 9 26.6 239 Abigail Levy BC JR 9 2 8 Abigail Levy BC JR 9 26.2 236 Tia Chan UC FR 9 2 9 Samantha Carpentier-Yelle UC JR 11 20.1 221 9 Gwyneth Philips NU SO 2 1 10 Maddy McArthur BC JR 6 29.3 176 Kate Stuart BU JR 4 1 11 Jessie McPherson UVM FR 7 23.9 167 Loryn Porter ME SR 16 1 12 Corinne Schroeder BU SR 7 21.0 147 13 Kate Stuart BU JR 4 26.0 104 14 Kelly Pickreign BC JR 4 22.2 89 15 Nikki Harnett UNH SO 2 28.5 57																
8 Abigail Levy BC JR 9 26.2 236 Tia Chan UC FR 9 2 9 Samantha Carpentier-Yelle UC JR 11 20.1 221 9 Gwyneth Philips NU SO 2 1 10 Maddy McArthur BC JR 6 29.3 176 Kate Stuart BU JR 4 1 11 Jessie McPherson UVM FR 7 23.9 167 Loryn Porter ME SR 16 1 12 Corinne Schroeder BU SR 7 21.0 147 13 Kate Stuart BU JR 4 26.0 104 14 Kelly Pickreign BC JR 4 22.2 89 15 Nikki Harnett UNH SO 2 28.5 57											roeder					
9 Samantha Carpentier-Yelle UC JR 11 20.1 221 9 Gwyneth Philips NU SO 2 1 10 Maddy McArthur BC JR 6 29.3 176 Kate Stuart BU JR 4 1 11 Jessie McPherson UVM FR 7 23.9 167 Loryn Porter ME SR 16 1 12 Corinne Schroeder BU SR 7 21.0 147 13 Kate Stuart BU JR 4 26.0 104 14 Kelly Pickreign BC JR 4 22.2 89 15 Nikki Harnett UNH SO 2 28.5 57									_							
10 Maddy McArthur BC JR 6 29.3 176 Kate Stuart BU JR 4 1 11 Jessie McPherson UVM FR 7 23.9 167 Loryn Porter ME SR 16 1 12 Corinne Schroeder BU SR 7 21.0 147 13 Kate Stuart BU JR 4 26.0 104 14 Kelly Pickreign BC JR 4 22.2 89 15 Nikki Harnett UNH SO 2 28.5 57		=														
11 Jessie McPherson UVM FR 7 23.9 167 Loryn Porter ME SR 16 1 12 Corinne Schroeder BU SR 7 21.0 147 13 Kate Stuart BU JR 4 26.0 104 14 Kelly Pickreign BC JR 4 22.2 89 15 Nikki Harnett UNH SO 2 28.5 57									-		lips					
12 Corinne Schroeder BU SR 7 21.0 147 13 Kate Stuart BU JR 4 26.0 104 14 Kelly Pickreign BC JR 4 22.2 89 15 Nikki Harnett UNH SO 2 28.5 57		•														
13 Kate Stuart BU JR 4 26.0 104 14 Kelly Pickreign BC JR 4 22.2 89 15 Nikki Harnett UNH SO 2 28.5 57									Loryn	Porter	•		ME	SR	16	1
14 Kelly Pickreign BC JR 4 22.2 89 15 Nikki Harnett UNH SO 2 28.5 57			BU		7	21	.0									
15 Nikki Harnett UNH SO 2 28.5 57					4											
16 Julia Pallation HCD CD 2 26.0 E2																
		Julia Pelletier			2			52								
17 Aries Mustoe MC FR 2 20.5 41					2	20	.5									
18 Natalie Ferenc UVM SO 2 20.0 40	18	Natalie Ferenc														
19 Gwyneth Philips NU SO 2 16.0 32																
20 Sarah Street HCR JR 2 13.0 26	20	Sarah Street	HCR	JR	2	13	3.0	26								

Hockey East Conference Team Stats



TEAM OFFENSE

TEAM DEFENSE

	Team	Games	Goals	G/GM	Team	Games	Goals	G/GM
1	Northeastern	19	80	4.21	1 Northeastern	19	13	0.68
2	Boston College	18	56	3.11	2 Maine	16	27	1.69
3	Vermont	10	26	2.60	3 Boston College	18	32	1.78
4	Providence	17	43	2.53	4 Vermont	10	18	1.80
5	UConn	18	38	2.11	5 Boston University	11	20	1.82
6	Boston University	11	22	2.00	6 UConn	18	34	1.89
7	New Hampshire	20	39	1.95	7 Providence	17	34	2.00
8	Holy Cross	19	29	1.53	8 New Hampshire	20	55	2.75
9	Maine	16	24	1.50	9 Holy Cross	19	73	3.84
.0	Merrimack	16	13	0.81	10 Merrimack	16	64	4.00



POWER PLAY

PENALTY KILL



Team	Totals	SHA	PP %	Team	Totals	SHF	PK %
1 Northeastern	15/71	0	21.1	1 Boston University	33/34	2	97.1
2 Providence	12/58	1	20.7	2 Northeastern	52/54	5	96.3
3 Maine	7/41	1	17.1	3 Maine	47/52	1	90.4
4 Vermont	5/32	0	15.6	4 Boston College	61/68	4	89.7
5 Holy Cross	7/60	2	11.7	5 Vermont	29/33	0	87.9
6 UConn	7/61	3	11.5	6 UConn	36/41	0	87.8
7 Boston University	4/38	0	10.5	7 New Hampshire	61/70	0	87.1
8 Boston College	4/43	1	9.3	8 Providence	43/52	2	82.7
9 Merrimack	4/59	4	6.8	9 Merrimack	43/54	0	79.6
0 New Hampshire	4/63	2	6.3	10 Holy Cross	52/68	0	76.5



PENALTY MINUTES

SHOTS ON GOAL



Team	Games	PIM	PIM/G	Team	Games	sog	SOG/G
1 New Hampshire	20	177	8.8	1 Northeastern	19	736	38.7
2 Boston College	18	153	8.5	2 UConn	18	596	33.1
3 Merrimack	16	131	8.2	3 Providence	17	557	32.8
4 Holy Cross	19	144	7.6	4 Boston College	18	570	31.7
5 Maine	16	110	6.9	5 Vermont	10	314	31.4
6 Northeastern	19	128	6.7	6 Boston University	11	327	29.7
7 Vermont	10	66	6.6	7 Maine	16	424	26.5
8 Providence	17	110	6.5	8 New Hampshire	20	524	26.2
9 Boston University	11	68	6.2	9 Holy Cross	19	461	24.3
10 UConn	18	82	4.6	10 Merrimack	16	313	19.6



SCORING BY PERIOD GOALS ALLOWED BY PERIOD



	Team	1st	2nd	3rd	ОТ	Total	Team	1st	2nd	3rd	ОΤ	Total
1	Northeastern	19	28	32	1	80	1 Northeastern	3	3	7	0	13
2	Boston College	19	16	19	2	56	2 Vermont	3	7	8	0	18
3	Providence	17	9	17	0	43	3 Boston University	6	7	7	-	20
4	New Hampshire	8	16	15	0	39	4 Maine	8	9	9	1	27
5	UConn	13	13	12	0	38	5 Boston College	9	6	17	0	32
6	Holy Cross	11	6	12	0	29	6 UConn	12	9	11	2	34
7	Vermont	7	7	11	1	26	Providence	13	9	11	1	34
8	Maine	8	10	6	0	24	8 New Hampshire	18	14	23	0	55
9	Boston University	5	8	9	-	22	9 Merrimack	21	24	19	-	64
10	Merrimack	5	4	4	-	13	10 Holy Cross	19	29	25	0	73



SPECIAL TEAMS NET



Team	PPF	SHA	PP NET	PPA	SHF	SH NET	ST NET
1 Northeastern	15	0	+15	2	5	+3	+18
2 Boston University	4	0	+4	1	2	+1	+5
3 Providence	12	1	+11	9	2	-7	+4
4 Maine	7	1	+6	5	1	-4	+2
5 Vermont	5	0	+5	4	0	-4	+1
6 Boston College	4	1	+3	7	4	-3	0
7 UConn	7	3	+4	5	0	-5	-1
8 New Hampshire	4	2	+2	9	0	-9	-7
9 Holy Cross	7	2	+5	16	0	-16	-11
Merrimack	4	4	0	11	0	-11	-11



Overall Scoring Leaders

					Scori	ng							
					GP	G-A-P	PPG	PIM	PP	SH	GW	HT	+/-
	Alina Mueller	NU	JR	F	22	11-24-35	1.59	3/6	1	0	2	0	+32
2	Chloé Aurard	NU	JR	F	22	14-11-25	1.14	6/12	3	2	6	1	+30
	Skylar Fontaine	NU	SR	D	22	11-14-25	1.14	2/4	6	1	3	0	+30
4	Savannah Norcross	BC	JR	F	19	11-9-20	1.05	2/4	0	1	3	0	+15
	Kelly Browne	BC	JR	F	19	7-13-20	1.05	3/6	0	1	1	0	+15
7	Katy Knoll Savannah Bouzide	NU UC	SO SR	F F	22 20	11-9-20 6-11-17	0.91 0.85	6/12 3/6	1 2	1 0	4 0	0	+20 +7
/	Sara Hjalmarsson	PC	JR	г F	20	5-12-17	0.85	3/6 4/8	2	0	1	0	+7
۵	Maureen Murphy	NU	JR	F	13	6-10-16	1.23	1/2	1	1	1	1	+24
	Ida Kuoppala	ME	SO	F	16	10-5-15	0.94	0/0	2	1	4	0	+3
-0	Hannah Bilka	BC	SO	F	18	7-8-15	0.83	1/2	1	2	1	0	+14
	Caroline Peterson	PC	JR	F	20	8-7-15	0.75	3/6	3	0	2	0	+2
	Viki Harkness	UC	JR	F	20	4-11-15	0.75	0/0	2	0	1	0	+8
	Brooke Hobson	NU	SR	D	22	2-13-15	0.68	10/20	1	0	0	0	+26
15	Hadley Hartmetz	ВС	SO	D	18	1-13-14	0.78	4/8	0	0	0	0	+16
	Brooke Becker	PC	FR	D	20	3-11-14	0.70	10/20	1	0	0	0	+2
	Nicole Kelly	UNH	FR	F	22	5-9-14	0.64	10/31	0	0	0	0	-3
18	Millie Sirum	HCR	FR	F	18	6-6-12	0.67	6/12	3	0	0	0	-12
	Bryn Saarela	HCR	FR	F	20	6-6-12	0.60	3/6	0	0	0	0	-8
	Megan Carter	NU	SO	D	22	5-7-12	0.55	9/18	2	0	0	0	+20
	Andrea Renner	NU	SR	F	22	2-10-12	0.55	4/8	0	0	0	0	+13
22	Jesse Compher	BU	SR	F	9	7-4-11	1.22	1/2	1	1	2	0	+9
	Alexie Guay	ВС	SO	D	17	5-6-11	0.65	5/10	0	0	0	0	+12
	Morgan Wabick	UC	SR	F	18	3-8-11	0.61	1/2	1	0	0	0	-1
	Jillian Fey	ВС	JR	F	19	7-4-11	0.58	8/16	0	0	4	0	+1
	Danika Pasqua	UC	JR	F	20	7-4-11	0.55	2/4	1	0	1	0	+4
	Lauren Martin	UNH	JR	F	20	5-6-11	0.55	2/4	0	0	1	0	-4
	Bailey Burton	PC	SO	F	20	4-7-11	0.55	1/2	1	0	0	0	-3
	Claire Tyo	PC	FR	D	20	3-8-11	0.55	4/8	2	0	1	0	-1
			Def	ens	semar	Scoring							
					GP	G-A-P	PPG	PIM	PP	SH	GW	нт	+/-
1	Skylar Fontaine	NU	SR	D	22	11-14-25	1.14	2/4	6	1	3	0	+30
	Brooke Hobson	NU	SR	D	22	2-13-15	0.68	10/20	1	0	0	0	+26
3	Hadley Hartmetz	ВС	SO	D	18	1-13-14	0.78	4/8	0	0	0	0	+16
	Brooke Becker	PC	FR	D	20	3-11-14	0.70	10/20	1	0	0	0	+2
5	Megan Carter	NU	SO	D	22	5-7-12	0.55	9/18	2	0	0	0	+20
6	Alexie Guay	ВС	SO	D	17	5-6-11	0.65	5/10	0	0	0	0	+12
	Claire Tyo	PC	FR	D	20	3-8-11	0.55	4/8	2	0	1	0	-1
	Cayla Barnes	ВС	JR	D	18	4-6-10	0.56	6/12	0	0	2	0	+9
9	Maude Poulin-Labelle	UVM	JR	D	11	1-8-9	0.82	1/2	1	0	1	0	+4
	Charli Kettlye	UNH	FR	D	21	3-6-9	0.43	3/6	1	0	2	0	-4
	Emily Rickwood	UNH	JR	D	22	1-8-9	0.41	4/8	0	0	1	0	-8
12	Lauren DeBlois	PC	SO	D	19	4-3-7	0.37	2/4	3	0	2	0	+1
1.4	Chloe Gonsalves	PC ME	SR FR	D	20	0-7-7	0.35	5/10	0	0	0 0	0	+7
14	Elise Morphy Camryn Wong	UC	JR	D D	18 20	1-5-6 2-4-6	0.33 0.30	1/2 2/4	1	0	1	0	-3 E
	Rae Breton	UNH	SO	D	20	1-5-6	0.30	3/6	0	0	0	0	-4
	rac Breton	01111	50		20	1 3 0	0.50	3,0	Ū	Ü	Ü	Ü	·
			Fr	est	ıman	Scoring							
					GP	G-A-P	PPG	PIM	PP	SH	GW	нт	+/-
1	Brooke Becker	PC	FR	D	20	3-11-14	0.70	10/20	1	0	0	0	+2
	Nicole Kelly	UNH	FR	F	22	5-9-14	0.64	10/31	0	0	0	0	-3
3	Millie Sirum	HCR	FR	F	18	6-6-12	0.67	6/12	3	0	0	0	-12
	Bryn Saarela	HCR	FR	F	20	6-6-12	0.60	3/6	0	0	0	0	-8
5	Claire Tyo	PC	FR	D	20	3-8-11	0.55	4/8	2	0	1	0	-1
	Jada Habisch	UC	FR	F	20	5-5-10	0.50	2/4	1	0	1	1	+9
7	Rahel Enzler	ME	FR	F	17	3-6-9	0.53	0/0	1	0	0	0	+4
	Chavonne Truter	UNH	FR	F	21	5-4-9	0.43	13/26	0	0	1	0	-1
	Charli Kettlye	UNH	FR	D	21	3-6-9	0.43	3/6	1	0	2	0	-4
	Gaby Roy	BC	FR	F	9	5-3-8	0.89	2/4	1	0	2	1	+7
	Brianna Brooks	UNH	FR	F	18	4-3-7	0.39	6/12	0	0	1	0	-4
12	Catherine Foulem	BU	FR	F	11	1-5-6	0.55	0/0	0	0	0	0	E
	Lindsay Bochna	PC	FR	F	18	5-1-6	0.33	4/8	0	0	2	0	+2
	Avery Myers	UNH	FR	F	18	4-2-6	0.33	2/4	0	0	0	0	+2
		ME	FR	D	18	1-5-6	0.33	1/2	1	0	0	0	-3
	Elise Morphy Lilly Feeney	HCR	FR	F	20	2-4-6	0.30	5/10	1	0	0	0	-10

Overall Scoring Leaders

			_			uii		, , , , , , , , , , , , , , , , , , , 	ing Ecaders							
Goal Scoring						GP	G	GPG	Assist Scoring					GP	Α	APG
1 Chloé Aurard		NU	JF	F		22	14	0.64	1 Alina Mueller		NU	JR	F	22	24	1.09
2 Savannah Norcross		ВС	JF	F		19	11	0.58	2 Skylar Fontaine		NU	SR	D	22	14	0.64
Skylar Fontaine		NU	S	R D)	22	11	0.50	3 Hadley Hartmetz		ВС	SO	D	18	13	0.72
Alina Mueller		NU	JF	l F		22	11	0.50	Kelly Browne		ВС	JR	F	19	13	0.68
Katy Knoll		NU	S	O F		22	11	0.50	Brooke Hobson		NU	SR	D	22	13	0.59
6 Ida Kuoppala		ME	S	O F		16	10	0.62	6 Sara Hjalmarsson		PC	JR	F	20	12	0.60
7 Caroline Peterson		PC	JF	R F		20	8	0.40	7 Savannah Bouzide		UC	SR	F	20	11	0.55
8 Jesse Compher		BU	S	R F		9	7	0.78	Viki Harkness		UC	JR	F	20	11	0.55
Hannah Bilka		ВС	S	O F		18	7	0.39	Brooke Becker		PC	FR	D	20	11	0.55
Jillian Fey		ВС	JR	F		19	7	0.37	Chloé Aurard		NU	JR	F	22	11	0.50
Kelly Browne		ВС	JF	l F		19	7	0.37	11 Maureen Murphy		NU	JR	F	13	10	0.77
Danika Pasqua		UC	JF	k F		20	7	0.35	Andrea Renner		NU	SR	F	22	10	0.45
Power Play Goals					_	GP	G	GPG	Power Play Points				GF	,	G-A-I	P PPG
1 Skylar Fontaine		NU	SF	R D		3 F 22	6	0.27	1 Alina Mueller	NU	JR	F	22		-10-1	
2 Millie Sirum		HCR	FR			18	3	0.27	2 Skylar Fontaine	NU	SR		22		6-3-9	
							3		•							
Lauren DeBlois		PC	SC			19		0.16	3 Caroline Peterson	PC	JR	F	20		3-4-7	
Caroline Peterson		C	JR			20	3	0.15	Brooke Hobson	NU	SR		22		1-6-7	
Jada Christian		JNH	SC			22	3	0.14	5 Claire Tyo	PC	FR		20		2-4-6	
Chloé Aurard	N	٧U	JR	F		22	3	0.14	6 Ida Kuoppala	ME	SO		16		2-3-5	
7 8 Players Tied With							2		Millie Sirum	HCR	FR		18		3-2-5	
									Sara Hjalmarsson	PC	JR	F	20		2-3-5	
									Brooke Becker	PC	FR	D	20		1-4-5	
									10 6 Players Tied With					2	1 Points	5
Shorthanded Goals						GP	G	GPG	Game-Winning Goals	3				G	P G	GPG
1 Annelise Rice		PC		SR	F	16	2	0.12	1 Chloé Aurard		NU	J J	R I	F 2	2 6	0.27
Hannah Bilka		ВС		50	F	18	2	0.11	2 Ida Kuoppala		ME	S	0	F 1	6 4	0.25
Chloé Aurard		NU		IR	F	22	2	0.09	Jillian Fey		ВС	. J	R I	F 1	9 4	0.21
4 9 Players Tied With							1		Katy Knoll		NU	J S	0	F 2	2 4	0.18
									5 Annelise Rice		PC	S	R	F 1	6 3	0.19
									Savannah Norcross		ВС		R I	F 1	9 3	0.16
									Natalie Snodgrass		UC	S	R	F 2	0 3	0.15
									Skylar Fontaine		NU	J S	R	D 2	2 3	0.14
									9 8 Players Tied With						2	2
Plus-Minus						GP		+/-	Hat Tricks						GP	нт
1 Alina Mueller			NU	JR	F	22		+32	1 Gaby Roy		вс	F	R	F	9	1
2 Skylar Fontaine			NU	SR	D	22		+30	Maureen Murphy		NU		R	F	13	1
Chloé Aurard			NU	JR	F	22		+30	Jada Habisch		UC		R	F	20	1
4 Brooke Hobson			NU	SR	D	22		+26	Chloé Aurard		NU		R	F	22	1
5 Maureen Murphy			NU	JR	F	13		+24	Chioe Adrard		NO	,	1	•	22	_
6 Lauren MacInnis			NU	SR	D	22		+24								
7 Megan Carter			NU	SO SO	D	22		+22								
•					F											
Katy Knoll			NU BC	SO SO		22		+20								
9 Hadley Hartmetz			BC BC	SO	D	18		+16								
10 Savannah Norcross Kelly Browne			BC BC	JR JR	F F	19 19		+15 +15								
Placked Shata									Ease Off Paraents							
Blocked Shots 1 Emily Rickwood	UNH	JR	D	GP 22		BLK 59	l	BLK/G 2.68	Face-Off Percentage 1 Danielle Fox	U	С	JR	F	FW 239	FL 115	FO % .675
2 Taylor Leech	ME		D	18		50		2.78	2 Ally Johnson	M		JR	F	176	105	.626
3 Maddie Truax	UNH		D	22		49		2.73	3 Theresa Schafzahl		VM	JR	F	26	16	.619
4 Allison Attea	HCR		D	20		43		2.23	4 Jesse Compher	В		SR		112	71	.612
									·							
5 Megan Carter	NU PC		D	22		42		1.91	5 Jada Christian		NH VM	SO ED		38	25 77	.603
6 Chloe Gonsalves	PC		D	20		38		1.90	6 Natálie Mlynková		VM	FR	F	114	77 150	.597
7 Julia MacLean	MC	JR		15		33		2.20	7 Kelly Browne	В		JR	F	234	159	.595
Cayla Barnes	BC	JR	D	18		33		1.83	8 Savannah Bouzide	U		SR		182	127	.589
9 Bailey Bennett	HCR		D	17		32		1.88	9 Alina Mueller	N		JR	F	245	174	.585
10 Taylor Wabick	UC		D	20		31		1.55	10 Alyssa Holmes	U'	VM	SR	F	86	64	.573
Emma Lange	HCR	JR	D	20		31		1.55								

Overall Goaltending Leaders

				Go	als	Again	st Avera	age						
						GP	Minutes	GA	GAA	Record	so	Sav	es .	Save %
1 Aerin Frankel			1	NU	SR	20	1203:01	14	0.70	18-1-1	9	4	45	.969
2 Tia Chan				JC	FR	10	603:27	15	1.49	4-5-1	2	2	267	.947
3 Loryn Porter			ı	ME	SR	18	1085:13	27	1.49	8-9-1	1	5	66	.954
4 Jessie McPherson			1	JVM	FR	7	419:55	11	1.57	4-3-0	3	1	.67	.938
5 Kate Stuart			ı	BU	JR	5	257:08	7	1.63	3-1-0	1	1	.14	.942
6 Abigail Levy			ı	ВС	JR	10	549:49	15	1.64	6-3-0	2	2	257	.945
7 Samantha Carpentier-Yelle			1	JC	JR	12	599:58	20	2.00	5-5-0	3	2	46	.925
8 Sandra Abstreiter			ı	PC	JR	20	1198:54	41	2.05	12-7-1	4	5	20	.927
9 Corinne Schroeder			ı	BU	SR	8	430:52	16	2.23	3-5-0	2	1	.64	.911
10 Ava Boutilier				JNH	SR	20	1145:12	50	2.62	7-12-1	5	5	32	.914
11 Jada Brenon			I	HCR	JR	19	1059:04	63	3.57	4-14-1	0	5	71	.901
12 Emma Gorski			ı	MC	SO	15	861:11	55	3.83	1-14-0	0	4	169	.895
					Sav	e Per	centage							
						GP	Minutes	GA	GAA	Record	so	Sav	/es	Save %
1 Aerin Frankel				NU	SR	20	1203:01	14	0.70	18-1-1	9		45	.969
2 Loryn Porter				ME	SR	18	1085:13	27	1.49	8-9-1	1		666	.954
3 Tia Chan				JC	FR	10	603:27	15	1.49	4-5-1	2		267	.947
4 Abigail Levy				BC	JR	10	549:49	15	1.64	6-3-0	2		257	.945
5 Kate Stuart				BU	JR	5	257:08	7	1.63	3-1-0	1		.14	.942
6 Jessie McPherson				JVM	FR	7	419:55	11	1.57	4-3-0	3		.67	.938
7 Sandra Abstreiter				PC	JR	20	1198:54	41	2.05	12-7-1	4		520	.927
8 Samantha Carpentier-Yelle				JC	JR	12	599:58	20	2.00	5-5-0	3		246	.925
9 Ava Boutilier				JNH	SR	20	1145:12	50	2.62	7-12-1	5		32	.914
10 Corinne Schroeder				BU	SR	8	430:52	16	2.23	3-5-0	2		.64	.911
11 Jada Brenon				HCR	JR	19	1059:04	63	3.57	4-14-1	0		71	.901
12 Emma Gorski				MC	S0	15	861:11	55	3.83	1-14-0	0		69	.895
Saves			CD	CVC		C	Shuto	ıtc					CD.	Charte arts
	LICE	10		SVS		Saves			.1		NILL	C D	GP	Shutouts
1 Jada Brenon	HCR	SR	19		0.1	571 566	1 Aerin				NU	SR SR	20	9 5
2 Loryn Porter	ME UNH		18 20		L.4 5.6	566 533	2 Ava Bo				UNH	JR	20	
3 Ava Boutilier						532	3 Sandr				PC		20	4
4 Sandra Abstreiter 5 Emma Gorski	PC MC	JR SO	20		5.0	520	4 Jessie		erson arpentier	Valle	UVM		7	3
	MC	SR	15 20		L.3 2.2	469			•	- relie	UC	JR SR	12 8	3
6 Aerin Frankel	NU					445	6 Corinr		roeuer		BU			2
7 Tia Chan	UC	FR JR	10		5.7	267	Abigai	,			BC	JR	10	2 2
8 Abigail Levy	BC		10		5.7	257	Tia Ch		ilina		UC	FR	10	
9 Samantha Carpentier-Yelle	UC	JR	12		0.5	246	9 Gwyne Kate S		ilips		NU	SO	2	1
10 Maddy McArthur 11 Jessie McPherson	BC	JR	6 7		9.3	176			_		BU	JR	5	1
	UVM				3.9	167	Loryn	Porter			ME	SR	18	1
12 Corinne Schroeder	BU	SR	8		0.5	164								
13 Kate Stuart	BU	JR	5		2.8	114								
14 Kelly Pickreign	BC	JR	4		2.2	89 75								
15 Nikki Harnett	UNH		3		5.0	75 53								
16 Julia Pelletier	HCR		2		5.0	52								
17 Aries Mustoe		FR	2		0.5	41								
18 Natalie Ferenc	UVM		2		0.0	40								
19 Gwyneth Philips	NU		2		5.0	32								
20 Blanka Škodová	UVM	JK	2	15	5.5	31								

Hockey East Overall Team Stats



TEAM OFFENSE

TEAM DEFENSE

	Team	Games	Goals	G/GM	Team	Games	Goals	G/GM
1	Northeastern	22	95	4.32	1 Northeastern	22	16	0.73
2	Boston College	19	57	3.00	2 Maine	18	29	1.61
3	Providence	20	50	2.50	3 UConn	20	37	1.85
4	Vermont	11	27	2.45	4 Vermont	11	21	1.91
5	UConn	20	44	2.20	5 Boston College	19	37	1.95
6	Boston University	12	25	2.08	6 Boston University	12	24	2.00
7	New Hampshire	22	42	1.91	7 Providence	20	43	2.15
8	Maine	18	27	1.50	8 New Hampshire	22	62	2.82
9	Holy Cross	20	29	1.45	9 Holy Cross	20	76	3.80
.0	Merrimack	16	13	0.81	10 Merrimack	16	64	4.00



POWER PLAY

PENALTY KILL



	Team	Totals	SHA	PP %	Team	Totals	SHF	PK %
1	Providence	14/64	1	21.9	1 Northeastern	58/60	6	96.7
2	Northeastern	17/79	0	21.5	2 Boston University	35/38	2	92.1
3	Maine	7/43	1	16.3	3 Maine	50/55	1	90.9
4	Vermont	5/34	0	14.7	4 Boston College	61/69	4	88.4
5	UConn	8/63	4	12.7	5 Vermont	30/34	0	88.2
6	Holy Cross	7/62	2	11.3	6 UConn	37/42	0	88.1
7	Boston College	4/44	1	9.1	7 New Hampshire	67/77	0	87.0
	Boston University	4/44	0	9.1	8 Providence	52/62	2	83.9
9	Merrimack	4/59	4	6.8	9 Merrimack	43/54	0	79.6
10	New Hampshire	4/68	2	5.9	10 Holy Cross	53/69	0	76.8



PENALTY MINUTES

SHOTS ON GOAL



	Games	PIM	PIM/G	Team		Games	SOG	SOG/G
mpshire	22	193	8.8	1 Northeas	stern	22	859	39.0
ck	16	131	8.2	2 UConn		20	650	32.5
College	19	155	8.2	3 Providen	ce	20	642	32.1
SS	20	146	7.3	4 Vermont		11	348	31.6
nce	20	134	6.7	5 Boston C	College	19	596	31.4
stern	22	144	6.5	6 Boston L	Iniversity	12	352	29.3
University	12	78	6.5	7 Maine		18	476	26.4
	18	116	6.4	8 New Han	npshire	22	577	26.2
İ	11	68	6.2	9 Holy Cro	SS	20	492	24.6
	20	84	4.2	10 Merrima	ck	16	313	19.6
	mpshire ck College oss nce stern University	mpshire 22 ck 16 College 19 oss 20 nce 20 stern 22 University 12 18	ck 16 131 College 19 155 ess 20 146 ence 20 134 stern 22 144 University 12 78 ence 11 68	mpshire 22 193 8.8 ck 16 131 8.2 College 19 155 8.2 css 20 146 7.3 chee 20 134 6.7 stern 22 144 6.5 University 12 78 6.5 18 116 6.4 ct 11 68 6.2	Impshire 22 193 8.8 1 Northeast Ick 16 131 8.2 2 UConn College 19 155 8.2 3 Providen Isss 20 146 7.3 4 Vermont Ince 20 134 6.7 5 Boston C Istern 22 144 6.5 6 Boston C University 12 78 6.5 7 Maine 18 116 6.4 8 New Har 11 68 6.2 9 Holy Cro.	Impshire 22 193 8.8 1 Northeastern Cok 16 131 8.2 2 UConn College 19 155 8.2 3 Providence Sss 20 146 7.3 4 Vermont Ince 20 134 6.7 5 Boston College stern 22 144 6.5 6 Boston University University 12 78 6.5 7 Maine 18 116 6.4 8 New Hampshire 11 68 6.2 9 Holy Cross	mpshire 22 193 8.8 1 Northeastern 22 ck 16 131 8.2 2 UConn 20 College 19 155 8.2 3 Providence 20 oss 20 146 7.3 4 Vermont 11 nce 20 134 6.7 5 Boston College 19 stern 22 144 6.5 6 Boston University 12 University 12 78 6.5 7 Maine 18 18 116 6.4 8 New Hampshire 22 11 68 6.2 9 Holy Cross 20	mpshire 22 193 8.8 1 Northeastern 22 859 ck 16 131 8.2 2 UConn 20 650 College 19 155 8.2 3 Providence 20 642 css 20 146 7.3 4 Vermont 11 348 nce 20 134 6.7 5 Boston College 19 596 stern 22 144 6.5 6 Boston University 12 352 University 12 78 6.5 7 Maine 18 476 18 116 6.4 8 New Hampshire 22 577 11 68 6.2 9 Holy Cross 20 492



SCORING BY PERIOD

GOALS ALLOWED BY PERIOD



	Team	1st	2nd	3rd	οт	Total	Team	1st	2nd	3rd	от	Total
1	Northeastern	22	35	37	1	95	1 Northeastern	3	5	8	0	16
2	Boston College	19	16	20	2	57	2 Vermont	4	7	10	0	21
3	Providence	18	13	18	1	50	3 Boston University	7	10	7	-	24
4	UConn	13	17	14	0	44	4 Maine	8	9	10	2	29
5	New Hampshire	10	16	16	0	42	5 Boston College	9	9	19	0	37
6	Holy Cross	11	6	12	0	29	UConn	13	9	13	2	37
7	Maine	9	10	8	0	27	7 Providence	14	12	16	1	43
	Vermont	7	7	12	1	27	8 New Hampshire	19	19	24	0	62
9	Boston University	5	9	11	-	25	9 Merrimack	21	24	19	-	64
10	Merrimack	5	4	4	-	13	10 Holy Cross	21	29	26	0	76



SPECIAL TEAMS NET



	Team	PPF	SHA	PP NET	PPA	SHF	SH NET	ST NET
1	Northeastern	17	0	+17	2	6	+4	+21
2	Providence	14	1	+13	10	2	-8	+5
3	Boston University	4	0	+4	3	2	-1	+3
4	Maine	7	1	+6	5	1	-4	+2
5	Vermont	5	0	+5	4	0	-4	+1
6	Boston College	4	1	+3	8	4	-4	-1
	UConn	8	4	+4	5	0	-5	-1
8	New Hampshire	4	2	+2	10	0	-10	-8
9	Holy Cross	7	2	+5	16	0	-16	-11
	Merrimack	4	4	0	11	0	-11	-11



National Category Leaders

Po	ints Per Game			GР	G-A-P	P/GM
1	Daryl Watts	Wisconsin	SR F	18	17-16-33	1.83
2	Alina Mueller	Northeastern	JR F	22	11-24-35	1.59
3	Kiara Zanon	Penn State	FR F	21	10-20-30	1.43
4	Sophie Shirley	Wisconsin	JR F	18	10-13-23	1.28
5	Anna Klein	Minnesota Duluth	SR F	17	11-10-21	1.24
	Gabbie Hughes	Minnesota Duluth	JR F	17	10-11-21	1.24
7	Jesse Compher	Boston University	SR F	9	7-4-11	1.22
8	Elizabeth Giguère	Clarkson	SR F	19	9-14-23	1.21
9	Lexi Templeman	Robert Morris	SR F	24	7-22-29	1.21
10	Grace Zumwinkle	Minnesota	SR F	20	17-7-24	1.20
11	Caitrin Lonergan	Clarkson	SR F	17	14-6-20	1.18
	Natalie Heising	Penn State	SR F	17	7-13-20	1.18
13	Skylar Fontaine	Northeastern	SR D	22	11-14-25	1.14
	Chloé Aurard	Northeastern	JR F	22	14-11-25	1.14
15	Lexie Adzija	Quinnipiac	JR F	16	6-12-18	1.12
16	Sara Boucher	Mercyhurst	FR F	18	12-8-20	1.11
17	Taylor Girard	Quinnipiac	SR F	15	7-9-16	1.07
18	Brette Pettet	Wisconsin	SR F	18	10-9-19	1.06
19	Savannah Norcross	Boston College	JR F	19	11-9-20	1.05
	Kelly Browne	Boston College	JR F	19	7-13-20	1.05
	Gabrielle David	Clarkson	SO F	19	5-15-20	1.05
22	Abby Moloughney	Syracuse	JR F	22	9-14-23	1.05
23	Julia Gosling	St. Lawrence	SO F	10	7-3-10	1.00
24	Danielle Serdachny	Colgate	SO F	22	9-12-21	0.95
25	Lauren Bellefontaine	Syracuse	JR F	21	5-15-20	0.95

Go	oals Against Averag	е		Minutes	GA	GAA
1	Aerin Frankel	Northeastern	SR	1203:01	14	0.70
2	Josie Bothun	Penn State	FR	1253:38	30	1.44
3	Tia Chan	UConn	FR	603:27	15	1.49
4	Loryn Porter	Maine	SR	1085:13	27	1.49
5	Jessie McPherson	Vermont	FR	419:55	11	1.57
6	Emma Söderberg	Minnesota Duluth	JR	968:09	26	1.61
7	Kate Stuart	Boston University	JR	257:08	7	1.63
8	Abigail Levy	Boston College	JR	549:49	15	1.64
9	Raygan Kirk	Robert Morris	SO	819:08	23	1.68
10	Kennedy Blair	Wisconsin	SR	1061:38	30	1.70
11	Michelle Pasiechnyk	Clarkson	FR	595:44	17	1.71
12	Kayle Osborne	Colgate	FR	1310:18	38	1.74
13	Allison Small	Syracuse	SR	1171:53	36	1.84
14	Jenna Silvonen	Mercyhurst	SO	487:07	15	1.85
15	Andrea Braendli	Ohio State	JR	935:34	31	1.99
16	Samantha Carpentier-Yelle	UConn	JR	599:58	20	2.00
17	Sandra Abstreiter	Providence	JR	1198:54	41	2.05
18	Ena Nystrom	Mercyhurst	SO	601:55	22	2.19
19	Lucy Morgan	St. Lawrence	SO	677:23	25	2.21
20	Corinne Schroeder	Boston University	SR	430:52	16	2.23
21	Lauren Bench	Minnesota	SR	797:24	30	2.26
22	Logan Angers	Quinnipiac	SO	665:13	27	2.44
23	Ava Boutilier	New Hampshire	SR	1145:12	50	2.62
24	Calla Frank	Minnesota State	SO	983:04	43	2.62
25	Kerigan Dowhy	Bemidji State	SR	1111:51	54	2.91

_						
Po	ints Per Game (D	efensemen)		GР	G-A-P	P/GM
1	Skylar Fontaine	Northeastern	SR D	22	11-14-25	1.14
2	Grace Bowlby	Wisconsin	SR D	18	0-17-17	0.94
3	Jessica DiGirolamo	Syracuse	SR D	22	10-10-20	0.91
4	Maude Poulin-Labelle	Vermont	JR D	11	1-8-9	0.82
5	Hadley Hartmetz	Boston College	SO D	18	1-13-14	0.78
6	Ashton Bell	Minnesota Duluth	SR D	17	3-10-13	0.76
7	Nicole Gosling	Clarkson	FR D	19	4-10-14	0.74
8	Brooke Becker	Providence	FR D	20	3-11-14	0.70
9	Brooke Hobson	Northeastern	SR D	22	2-13-15	0.68
10	Lyndie Lobdell	Penn State	FR D	21	1-13-14	0.67
11	Alexie Guay	Boston College	SO D	17	5-6-11	0.65
12	Kendall Cooper	Quinnipiac	FR D	14	4-5-9	0.64
13	Courtney Vorster	Quinnipiac	SO D	16	3-7-10	0.62
	Emily Curlett	Robert Morris	SR D	24	5-10-15	0.62
15	Rachel Marmen	Mercyhurst	SR D	18	3-8-11	0.61
16	Emily Brown	Minnesota	SR D	20	3-9-12	0.60
17	Emilie Harley	Robert Morris	SR D	24	1-13-14	0.58
18	Stephanie Markowski	Clarkson	SO D	19	2-9-11	0.58
19	Izzy Heminger	Penn State	JR D	21	2-10-12	0.57
	Maddy Samoskevich	Quinnipiac	FR D	14	1-7-8	0.57

$\overline{}$						
Sa	ve Percentage			Saves	GA	Save %
1	Aerin Frankel	Northeastern	SR	445	14	.969
2	Loryn Porter	Maine	SR	566	27	.954
3	Tia Chan	UConn	FR	267	15	.947
4	Abigail Levy	Boston College	JR	257	15	.945
5	Raygan Kirk	Robert Morris	SO	392	23	.945
6	Josie Bothun	Penn State	FR	507	30	.944
7	Allison Small	Syracuse	SR	591	36	.943
8	Michelle Pasiechnyk	Clarkson	FR	278	17	.942
9	Kate Stuart	Boston University	JR	114	7	.942
10	Emma Söderberg	Minnesota Duluth	JR	414	26	.941
11	Jessie McPherson	Vermont	FR	167	11	.938
12	Lucy Morgan	St. Lawrence	SO	346	25	.933
13	Kennedy Blair	Wisconsin	SR	402	30	.931
14	Ena Nystrom	Mercyhurst	SO	290	22	.929
15	Sandra Abstreiter	Providence	JR	520	41	.927
16	Taylor Liotta	RIT	SO	251	20	.926
17	Samantha Carpentier-Yelle	UConn	JR	246	20	.925
18	Kayle Osborne	Colgate	FR	461	38	.924
19	Lauren Bench	Minnesota	SR	347	30	.920
20	Emma Polusny	St. Cloud State	SR	373	33	.919

Po	ints Per Game (F	reshmen)		GP	G-A-P	P/GM
1	Kiara Zanon	Penn State	F	21	10-20-30	1.43
2	Sara Boucher	Mercyhurst	F	18	12-8-20	1.11
3	Kalty Kaltounkova	Colgate	F	20	6-12-18	0.90
	Abbey Murphy	Minnesota	F	20	8-10-18	0.90
5	Olivia Wallin	Penn State	F	19	13-3-16	0.84
6	Jamie Nelson	Minnesota State	F	18	8-7-15	0.83
7	Jenna Buglioni	Ohio State	F	18	7-7-14	0.78
8	Ellie Marcovsky	Robert Morris	F	24	8-10-18	0.75
9	Nicole Gosling	Clarkson	D	19	4-10-14	0.74
10	Brooke Becker	Providence	D	20	3-11-14	0.70
11	Millie Sirum	Holy Cross	F	18	6-6-12	0.67
	Clara Van Wieren	Minnesota Duluth	F	15	7-3-10	0.67
	Lyndie Lobdell	Penn State	D	21	1-13-14	0.67
14	Kendall Cooper	Quinnipiac	D	14	4-5-9	0.64
15	Nicole Kelly	New Hampshire	F	22	5-9-14	0.64
16	Bryn Saarela	Holy Cross	F	20	6-6-12	0.60
17	Maddy Samoskevich	Quinnipiac	D	14	1-7-8	0.57
	Olivia Mobley	Quinnipiac	F	14	2-6-8	0.57
19	Riley Brengman	Ohio State	D	18	2-8-10	0.56
	Makenna Webster	Wisconsin	F	18	6-4-10	0.56

Winni	ng Percentage			W-L-T	Win %
1 Aerin	Frankel	Northeastern	SR	18-1-1	.925
2 Josie	Bothun	Penn State	FR	16-3-2	.810
3 Kenn	iedy Blair	Wisconsin	SR	14-3-1	.806
4 Kate	Stuart	Boston University	JR	3-1-0	.750
5 Kayle	e Osborne	Colgate	FR	14-6-1	.690
6 Jenn	a Silvonen	Mercyhurst	SO	5-2-1	.688
7 Abiga	ail Levy	Boston College	JR	6-3-0	.667
8 Rayg	an Kirk	Robert Morris	SO	8-4-1	.654
9 Emm	a Söderberg	Minnesota Duluth	JR	11-6-0	.647
10 Sand	Ira Abstreiter	Providence	JR	12-7-1	.625
Andr	ea Braendli	Ohio State	JR	10-6-0	.625
12 Laur	en Bench	Minnesota	SR	9-6-0	.600
13 Jessi	e McPherson	Vermont	FR	4-3-0	.571
14 Lucy	Morgan	St. Lawrence	SO	6-5-0	.545
15 Alliso	n Small	Syracuse	SR	10-9-1	.525
16 Loga	n Angers	Quinnipiac	SO	6-6-0	.500
Miche	elle Pasiechnyk	Clarkson	FR	5-5-0	.500
Sama	antha Carpentier-Yelle	UConn	JR	5-5-0	.500
Ena	Nystrom	Mercyhurst	SO	5-5-0	.500
20 Loryi	n Porter	Maine	SR	8-9-1	.472

National Category Leaders

Go	als Per Game				GΡ	G	G/GM
1	Daryl Watts	Wisconsin	SR	F	18	17	0.94
2	Grace Zumwinkle	Minnesota	SR	F	20	17	0.85
3	Caitrin Lonergan	Clarkson	SR	F	17	14	0.82
4	Jesse Compher	Boston University	SR	F	9	7	0.78
5	Julia Gosling	St. Lawrence	SO	F	10	7	0.70
6	Olivia Wallin	Penn State	FR	F	19	13	0.68
7	Sara Boucher	Mercyhurst	FR	F	18	12	0.67
8	Anna Klein	Minnesota Duluth	SR	F	17	11	0.65
9	Chloé Aurard	Northeastern	JR	F	22	14	0.64
10	Ida Kuoppala	Maine	SO	F	16	10	0.62
11	Gabbie Hughes	Minnesota Duluth	JR	F	17	10	0.59
12	Savannah Norcross	Boston College	JR	F	19	11	0.58
13	Brette Pettet	Wisconsin	SR	F	18	10	0.56
	Sophie Shirley	Wisconsin	JR	F	18	10	0.56
15	Julie Gough	Penn State	SO	F	21	11	0.52
16	Skylar Fontaine	Northeastern	SR	D	22	11	0.50
	Alina Mueller	Northeastern	JR	F	22	11	0.50
	Katy Knoll	Northeastern	SO	F	22	11	0.50
19	Kiara Zanon	Penn State	FR	F	21	10	0.48
20	Elizabeth Giguère	Clarkson	SR	F	19	9	0.47
21	Clara Van Wieren	Minnesota Duluth	FR	F	15	7	0.47
	Taylor Girard	Quinnipiac	SR	F	15	7	0.47
23	Jessica DiGirolamo	Syracuse	SR	D	22	10	0.45
	Corinne McCool	Vermont	JR	F	11	5	0.45
25	Jamie Nelson	Minnesota State	FR	F	18	8	0.44
	Tatum Skaggs	Ohio State	SR	F	18	8	0.44
	Jennifer Gardiner	Ohio State	SO	F	18	8	0.44

Λs	sists Per Game				CD.	_	A /CM
_		N II	15	_	GP	Α	A/GM
	Alina Mueller	Northeastern	JR	-		24	1.09
1 -	Kiara Zanon	Penn State	FR	-		20	0.95
	Grace Bowlby	Wisconsin	SR	_	18	17	0.94
	Lexi Templeman	Robert Morris	SR	-		22	0.92
	Daryl Watts	Wisconsin	SR	-	18	16	0.89
6	Gabrielle David	Clarkson	SO	F	19	15	0.79
7	Natalie Heising	Penn State	SR	F	17	13	0.76
8	Lexie Adzija	Quinnipiac	JR	F	16	12	0.75
9	Elizabeth Giguère	Clarkson	SR	F	19	14	0.74
10	Maude Poulin-Labelle	Vermont	JR	D	11	8	0.73
11	Hadley Hartmetz	Boston College	SO	D	18	13	0.72
	Sophie Shirley	Wisconsin	JR	F	18	13	0.72
13	Lauren Bellefontaine	Syracuse	JR	F	21	15	0.71
14	Kelly Browne	Boston College	JR	F	19	13	0.68
15	Gabbie Hughes	Minnesota Duluth	JR	F	17	11	0.65
16	Skylar Fontaine	Northeastern	SR	D	22	14	0.64
	Abby Moloughney	Syracuse	JR	F	22	14	0.64
18	Lyndie Lobdell	Penn State	FR	D	21	13	0.62
19	Anna Segedi	St. Lawrence	SO	F	13	8	0.62
20	Kalty Kaltounkova	Colgate	FR	F	20	12	0.60
	Emily Oden	Minnesota	JR	F	20	12	0.60
	Sara Hjalmarsson	Providence	JR	F	20	12	0.60
	Taylor Girard	Quinnipiac	SR	F	15	9	0.60
24	Brooke Hobson	Northeastern	SR	D	22	13	0.59
25	Anna Klein	Minnesota Duluth	SR	F	17	10	0.59
	Ashton Bell	Minnesota Duluth	SR	D	17	10	0.59

Power Play Goals			GP	PPG/G	PPG
1 Skylar Fontaine	Northeastern	SR D	22	0.27	6
2 Maggy Burbidge	Robert Morris	SO F	23	0.22	5
3 Michaela Boyle	Robert Morris	JR F	24	0.17	4
4 Anna Segedi	St. Lawrence	SO F	13	0.23	3
Caitrin Lonergan	Clarkson	SR F	17	0.18	3
Jane Jacobs	Lindenwood	JR D	17	0.18	3
Millie Sirum	Holy Cross	FR F	18	0.17	3
Sara Boucher	Mercyhurst	FR F	18	0.17	3
Gabrielle David	Clarkson	SO F	19	0.16	3
Brooke McQuigge	Clarkson	SO F	19	0.16	3
Lauren DeBlois	Providence	SO D	19	0.16	3
Emma Polaski	Syracuse	SR F	19	0.16	3
Crystalyn Hengler	Minnesota	JR D	20	0.15	3
Caroline Peterson	Providence	JR F	20	0.15	3
Amy Dobson	Penn State	JR F	21	0.14	3
Danielle Serdachny	Colgate	SO F	22	0.14	3
Jada Christian	New Hampshire	SO F	22	0.14	3
Chloé Aurard	Northeastern	JR F	22	0.14	3

Game-Winning Go	als		GP	gwg
1 Chloé Aurard	Northeastern	JR F	22	6
2 Ida Kuoppala	Maine	SO F	16	4
Sara Boucher	Mercyhurst	FR F	18	4
Daryl Watts	Wisconsin	SR F	18	4
Jillian Fey	Boston College	JR F	19	4
Olivia Wallin	Penn State	FR F	19	4
Grace Zumwinkle	Minnesota	SR F	20	4
Kiara Zanon	Penn State	FR F	21	4
Katy Knoll	Northeastern	SO F	22	4
Maggy Burbidge	Robert Morris	SO F	23	4
11 17 Players Tied With				3

Shorthanded G	oals		GP	SHG/G	SHG
1 Annelise Rice	Providence	SR F	16	0.12	2
Caitrin Lonergan	Clarkson	SR F	17	0.12	2
Anna Klein	Minnesota Duluth	SR F	17	0.12	2
Hannah Bilka	Boston College	SO F	18	0.11	2
Chloé Aurard	Northeastern	JR F	22	0.09	2
6 25 Players Tied With					1

National Team Leaders

1.85

0.56

1 21.9

0 21.5

1

5

0 0.0

5.1

3/59

0/36

21.7

20.6

24

32 1.68

29 1.45

24 1.41 1.20

24

12 1.09

13 0.81

14/64

10/46

17/79

13/63

Totals SHA PP%

13

19

18 27 1.50

20

17

20

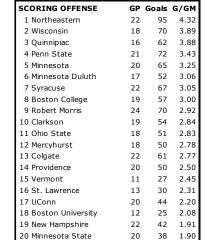
11

16

16



ECAC



21 Long Island University

22 St. Cloud State

23 Maine

24 Holy Cross

25 Lindenwood

26 Bemidii State

27 Sacred Heart

28 Merrimack

POWER PLAY

4 Clarkson

28 RIT

29 Bemidji State

1 Providence

2 St. Lawrence

3 Northeastern

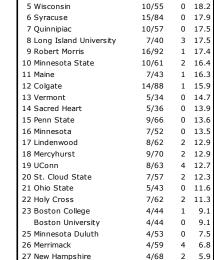
29 RIT

SCORING DEFENSE	GP	Goals	G/GM
1 Northeastern	22	16	0.73
2 Penn State	21	32	1.52
3 Maine	18	29	
4 Robert Morris	24	40	1.67
Wisconsin	18	30	1.67
6 Minnesota Duluth	17	30	1.76
7 Syracuse	22	39	1.77
8 Colgate	22	40	1.82
9 UConn	20	37	1.85
10 Quinnipiac	16	30	1.88
11 Vermont	11	21	1.91
12 Boston College	19	37	1.95
13 Boston University	12	24	2.00
14 Mercyhurst	18	37	2.06
Ohio State	18	37	2.06
16 Providence	20	43	2.15
17 Minnesota	20	45	2.25
18 Clarkson	19	45	2.37
19 Minnesota State	20	56	2.80
20 New Hampshire	22	62	2.82
21 St. Lawrence	13	37	2.85
22 St. Cloud State	19	62	3.26
23 Bemidji State	20	72	3.60
24 Lindenwood	17	62	3.65
25 Holy Cross	20	76	3.80
26 Merrimack	16	64	4.00
27 Long Island University	13	55	4.23
28 RIT	16	68	4.25
29 Sacred Heart	11	50	4.55



















TOURNAMENT QUICK REFERENCE

YEAR	CHAMPIONSHIP GAME	TOURNAMENT MVP
1985	Providence 2, Boston College 1 (20T)	Chris Terreri - PC
1986	Boston University 9, Boston College 4	Peter Marshall - BU
1987	Boston College 4, Maine 2	Brian Leetch - BC
1988	Northeastern 4, Maine 3	Bruce Racine - NU
1989	Maine 5, Boston College 4	Bob Beers - Maine
1990	Boston College 4, Maine 3	Scott LaGrand - BC
1991	Boston University 4, Maine 3 (OT)	Shawn McEachern - BU
1992	Maine 4, New Hampshire 1	Scott Pellerin - Maine
1993	Maine 5, Boston University 2	Jim Montgomery - Maine
1994	Boston University 3, UMass Lowell 2	Dwayne Roloson - UML
1995	Boston University 3, Providence 2	Bob Bell - PC
1996	Providence 3, Maine 2	Joe Hulbig - PC
1997	Boston University 4, New Hampshire 2	Michel Larocque - BU
1998	Boston College 3, Maine 2	Marty Reasoner - BC
1999	Boston College 5, New Hampshire 4 (OT)	Blake Bellefeuille - BC
2000	Maine 2, Boston College 1	Niko Dimitrakos - Maine
2001	Boston College 5, Providence 3	Chuck Kobasew - BC
2002	New Hampshire 3, Maine 1	Darren Haydar - UNH
2003	New Hampshire 1, Boston University 0 (OT)	Sean Fields - BU
2004	Maine 2, UMass 1 (3OT)	Jimmy Howard - Maine
2005	Boston College 3, New Hampshire 1	Brian Boyle - BC
2006	Boston University 2, Boston College 1 (OT)	David Van der Gulik - BU
2007	Boston College 5, New Hampshire 2	Brock Bradford - BC
2008	Boston College 4, Vermont 0	Nathan Gerbe - BC
2009	Boston University 1, UMass Lowell 0	Kieran Millan - BU
2010	Boston College 7, Maine 6 (OT)	Matt Lombardi - BC
2011	Boston College 5, Merrimack 3	Cam Atkinson - BC
2012	Boston College 4, Maine 1	Johnny Gaudreau - BC
2013	UMass Lowell 1, Boston University 0	Connor Hellebuyck - UML
2014	UMass Lowell 4, New Hampshire 0	Connor Hellebuyck - UML
2015	Boston University 5, UMass Lowell 3	Jack Eichel - BU
2016	Northeastern 3, UMass Lowell 1	Kevin Boyle - UML
2017	UMass Lowell 4, Boston College 3	C.J. Smith - UML
2018	Boston University 2, Providence 0	Jake Oettinger - BU
2019	Northeastern 3, Boston College 2	Cayden Primeau - NU
2020	No Tournament Held (COVID-19 Pandemic)	

TOURNAMENT BREAKDOWN

Team	App.	Record	Titles	Last	2nd	Semis	MVPs
Boston College	35	73-34-2	11	2012	7	25	11
Boston University	35	76-41-1	9	2018	3	25	8
UConn	4	0-8-0	0	-	-	-	-
Maine	33	56-44-0	5	2004	9	19	5
Massachusetts	22	14-37-0	0	-	1	4	0
UMass Lowell	31	46-51-3	3	2017	4	18	5
Merrimack	23	15-42-0	0	_	1	2	0
New Hampshire	33	54-48-2	2	2003	6	17	1
Northeastern	28	31-44-1	3	2019	0	10	2
Providence	32	41-51-1	2	1996	3	15	3
Vermont	12	18-25-0	Ο	_	1	3	Ο

2019 HOCKEY EAST TOURNAMENT

QUARTERFINALS (best-of-three series)

No. 1 Massachusetts def. No. 8 New Hampshire, 5-4 (2OT), 6-0 No. 7 Boston College def. No. 2 Providence, 4-5 (OT), 4-3 (OT), 2-1 No. 3 Northeastern def. No. 6 Maine, 2-1 (OT), 2-1 No. 5 Boston University def. No. 4 UMass Lowell, 3-0, 4-6, 4-1

SEMIFINALS

No. 7 Boston College def. No. 1 Massachusetts, 3-0 No. 3 Northeastern def. No. 2 Boston University, 2-1 OT

CHAMPIONSHIP

No. 3 Northeastern def. No. 7 Boston College, 3-2

Steve Nazro All-Tournament Team

- G: Cayden Primeau, NU (So.) MVP
- D: Jeremy Davies, NU (Jr.)
- D: Ryan Shea, NU (Jr.)
- F: David Cotton, BC (Jr.)
- F: Brandon Hawkins, NU (Sr.)
- F: Zach Solow, NU (So.)

The 2020 Hockey East Tournament was cancelled due to the COVID-19 pandemic.

TOURNAMENT COACHING RECORDS

Coach	School	Years	Games	Record	Titles
Jerry York *	Boston College	1995-	87	63-23-1	9 ('98, '99, '01, '05, '07, '08, '10, '11, '12)
Jack Parker	Boston University	1985 - 2013	98	62-35-1	7 ('86, '91, '94, '95, '97, '06, '09)
Shawn Walsh	Maine	1985 - 2001 ^	45	31-14	4 ('89, '92, '93, '00)
Norm Bazin *	UMass Lowell	2012 -	31	20-11	3 ('13, '14, '17)
Dick Umile	New Hampshire	1991 - 2018	93	51-41-1	2 ('02, '03)
Jim Madigan *	Northeastern	2012 -	22	15-7	2 ('16, '19)
David Quinn	Boston University	2013 - 2018	16	12-4	2 ('15, '18)
Len Ceglarski	Boston College	1985 - 1992	18	10-7-1	2 ('87, '90)
Tim Whitehead	Career UMass Lowell Maine	1997 - 2013 1997-2001 2001-2013	49 1 <i>4</i> 35	24-24-1 6-7-1 18-17-0	1 ('04) 1 ('04)
Paul Pooley	Providence	1995 - 2005	32	13-19	1 ('96)
Fern Flaman	Northeastern	1985 - 89	12	5-7	1 ('88)
Steve Stirling	Providence	1985	4	4-0	1 ('85)
Kevin Sneddon *	Vermont	2004 -	43	18-25	
Nate Leaman *	Providence	2012 -	28	16-12	
Paul Pooley	Providence	1995 - 2005	32	13-19	
Mark Dennehy	Merrimack	2006 - 2018	29	12-17	
Bruce Crowder	Career UMass Lowell Northeastern	1992-96, 2005-11 1992 - 1996 2005 - 11	29 16 14	10-19-1 <i>8-7-1</i> <i>2-12-0</i>	=
Mike McShane	Providence	1986 - 1994	23	9-13-1	
Jeff Jackson	Notre Dame	2014 -	16	8-8	
Greg Cronin	Career <i>Maine</i> <i>Northeastern</i>	1996, 2005-11 1996 ^ 2005 - 11	17 4 13	8-9 <i>3-1</i> <i>5-8</i>	
Don "Toot" Cahoon	Massachusetts	2001 - 2012	25	8-17	
Blaise McDonald	UMass Lowell	2001 - 2011	22	7-15	
Fernie Flaman	Northeastern	1985 - 1989	12	5-7	
Bill Riley	UMass Lowell	1985 - 1991	16	5-10-1	
Steve Cedorchuk	Boston College	1993 - 1994	4	4-0	
Steve Stirling	Providence	1985	4	4-0	
Red Gendron *	Maine	2013 -	16	4-12	
Greg Carvel *	Massachusetts	2016 -	10	4-6	
Ron Anderson	Merrimack	1985 - 1998	16	3-13	
Albie O'Connell *	Boston University	2019 -	4	2-2	
Bob Kullen	New Hampshire	1987-1990	5	2-3	
Don McKenney	Northeastern	1990 - 1991	5	2-3	
Ben Smith	Northeastern	1992 - 1996	10	2-7-1	
Charlie Holt	New Hampshire	1985 - 1986	4	1-2	
John Micheletto	Massachusetts	2013 - 2016	6	1-5	
Joe Mallen	Massachusetts	1994 - 2000	10	1-9	
Mike Cavanaugh *	UConn	2014 -	8	0-8	
Tim Army	Providence	2006 - 2011	6	0-6	
Chris Serino	Merrimack	1999 - 2005	12	0-12	
Scott Borek *	Merrimack	2019 -	0	0-0	
Mike Souza *	New Hampshire	2019 -	2	0-2	

*active

ALL-TIME TOURNAMENT RESULTS

Season	Opening Round	Quarterfinals	Semifinals	Final	Consolation
1985	-	No. 5 UL def. No. 4 UNH (7-6, 4-8, 1-0) No. 2 BU def. No. 7 ME (7-4, 4-2) No. 3 PC def. No. 6 NU (3-2, 3-0)	No. 3 PC def. No. 2 BU (5-2) No. 1 BC def. No. 5 UL (6-5)	No. 3 PC def. No. 1 BC (2-1, 2OT)	No. 2 BU def. No. 5 UML (6-4)
1986	-	No. 6 UL def. No. 3 NU (4-2, 3-4) No. 2 BU def. No. 7 UNH (1-1, 4-3) No. 4 PC def. No. 5 ME (5-4, 5-2)	No. 2 BU def. No. 4 PC (3-2) No. 1 BC def. No. 6 UL (5-2)	No. 2 BU def. No. 1 BC (9-4)	No. 6 UML 8 def. No. 4 PC (8-5)
1987	-	No. 3 NU def. No. 4 BU (3-2) No. 3 ME def. No. 6 PC (5-2)	No. 3 Maine def. No. 2 UL (5-4) No. 1 BC def. No. 5 NU (9-3)	No. 1 BC def. No. 3 ME (4-2)	-
1988	-	No. 4 UL def. No. 5 BC (3-3, 5-2) No. 6 PC def. No. 3 BU (3-2, 6-4)	No. 2 NU def. No. 4 UL (3-1, 1-2) No. 1 ME def. No. 6 PC (6-5, 11-2)	No. 2 NU def. No. 1 ME (4-3)	-
1989	-	No. 4 PC def. No. 5 BU (3-2) No. 3 NU def. No. 6 UNH (5-4, OT)	No. 1 BC def. No. 4 PC (6-5, 2OT) No. 2 Maine def. No. 3 NU (3-2, OT)	No. 2 Maine def. No. 1 BC (5-4)	No. 4 PC def. No. 3 NU (3-2)
1990	-	No. 1 BC def. No. 8 MC (3-1, 3-6. 8-5) No. 2 ME def. No. 7 UL (7-3, 16-0) No. 3 BU def. No. 6 NU (3-4. 5-2, 5-3) No. 5 UNH def. No. 4 PC (1-5, 2-0, 7-4)	No. 3 ME def. No. 3 BU, 3-1 No. 1 BC def. No. 5 UNH, 5-4 (OT)	No. 1 BC def. No. 3 ME, 4-3	-
1991	-	No. 8 NU def. No. 1 BC (6-5) No. 2 ME def. No. 7 UML (5-3) No. 3 BU def. No. 6 MC (7-1) No. 4 PC def. No. 5 UNH (4-1)	No. 3 BU def. No. 4 PC (7-5) No. 2 ME def. No. 8 NU (4-3, OT)	No. 3 BU def. No. 2 ME (4-3, OT)	-
1992	-	No. 1 ME def. No. 8 MC (7-0) No. 2 UNH def. No. 7 NU (4-2) No. 3 PC def. No. 6 UML (7-0) No. 5 BC def. No. 4 BU (5-2)	No. 1 ME def. No. 5 BC (7-3) No. 2 UNH def. No. 3 PC (5-3)	No. 1 ME def. No. 2 UNH (4-1)	
1993	-	No. 1 ME def. No. 8 NU (6-1, 9-5) No. 2 BU def. No. 7 BC (6-2, 5-1) No. 3 UNH def. No. 6 MC (5-3, 9-2) No. 4 UML def. No. 5 PC (7-4, 3-3, OT)	No. 1 ME def. No. 4 UML (7-5) No. 2 BU def. No. 3 UNH (2-0)	No. 1 ME def. No. 2 BU (5-2)	No. 4 UML def. No. 3 UNH (5-4, OT)
1994	-	No. 1 BU def. No. 8 ME (8-5, 4-3) No. 2 UML def. No. 7 MC (7-1, 3-0) No. 3 UNH def. No. 6 BC (4-1, 6-5, 20T) No. 4 NU def. No. 5 PC (4-3, 2-1, 0T)	No. 1 BU def. No. 4 NU (5-2) No. 2 UML def. No. 3 UNH (4-2)	No. 1 BU def. No. 2 UML (3-2)	No. 3 UNH ties No. 4 NU (4-4)
1995	No. 9 UMA def. No. 8 BC (5-4)	No. 1 ME def. No. 9 UMA (7-4) No. 2 BU def. No. 7 MC (4-3) No. 6 PC def. No. 3 UNH (3-2, OT) No. 5 UML def. No. 4 NU (5-2)	No. 2 BU def. No. 5 UML (4-2) No. 6 PC def. No. 1 ME (7-3)	No. 2 BU def. No. 6 PC (3-2)	No. 1 ME def. No. 5 UML (6-0)
1996	-	No. 1 BU def. No. 8 UMA (5-2, 14-1) No. 2 UML def. No. 7 NU (7-3, 4-3) No. 3 ME def. No. 6 UNH (4-2, 8-4) No. 4 PC def. No. 5 BC (5-2, 4-2)	No. 3 ME def. No. 2 UML (5-2) No. 4 PC def. No. 1 BU (5-4)	No. 4 PC def. No. 3 ME (3-2)	No. 1 BU def. No. 2 UML (7-3)
1997	-	No. 1 BU def. No 8 NU (6-2, 7-1) No. 2 UNH def. No. 7 UMA (5-1, 8-2) No. 6 UML def. No. 3 PC (6-2, 6-5) No. 5 BC def. No. 4 MC (7-6, 5-3)	No. 1 BU def. No. 6 UML (3-2) No. 2 UNH def. No. 5 BC (4-0)	No. 1 BU def. No. 2 UNH (4-2)	No. 5 BC ties No 6 UML (2-2, OT)
1998	-	No. 8 MC def. No. 1 BU (4-1, 5-6, 5-4) No. 2 BC def. No. 7 PC (4-3, 6-3) No. 6 ME def. No. 3 UNH (3-2, 20T, 5-3) No. 5 UML def. No. 4 NU (8-2, 2-3, 5-1)	No. 2 BC def. No. 8 MC (7-2) No. 6 ME def. No. 5 UML (6-2)	No. 2 BC def. No. 6 ME (3-2)	-
1999	-	No. 1 UNH def. No. 8 MC (3-2, 5-4) No. 2 ME def. No. 7 UMA (3-1, 5-2) No. 3 BC def. No. 6 UML (5-0, 5-4) No. 4 PC def. No. 5 BU (8-2, 2-8, 5-1)	No. 3 BC def. No. 2 ME (3-2) No. 1 UNH def. No. 4 PC (6-2)	No. 3 BC def. No. 1 UNH (5-4, OT)	-
2000	-	No. 1 BU def. No. 8 UMA (4-2, 5-2) No. 2 UNH def. No. 7 MC (5-2, 3-2, OT) No. 3 BC def. No. 6 NU (8-4, 3-2) No. 4 ME def. No. 5 PC (5-3, 5-4, OT)	No. 3 BC def. No. 2 UNH (2-1) No. 4 ME def. No. 1 BU (4-2)	No. 4 ME def. No. 3 BC (2-1)	-
2001	-	No. 1 BC def. No. 8 MC (1-0, 5-1) No. 2 ME def. No. 7 NU (2-1, 6-3) No. 3 PC def. No. 6 BU (6-3, 1-2, 4-3, 20T) No. 5 UML def. No. 4 UNH (2-4, 2-1, 2-1)	No. 1 BC def. No. 5 UML (5-1) No. 3 PC def. No. 2 ME (4-3)	No. 1 BC def. No. 3 PC (5-3)	-
2002	_	No. 1 UNH def. No. 8 MC (6-2, 5-4, OT) No. 2 BU def. No. 7 PC (3-2, 4-2) No. 3 ME def. No. 6 BC (7-3, 4-2) No. 4 UML def. No. 5 NU (5-2, 2-4, 3-1)	No. 3 ME def. No. 2 BU (4-3)	No. 1 UNH def. No. 3 ME (3-1)	

ALL-TIME TOURNAMENT RESULTS

Season	Opening Round	Quarterfinals	Semifinals	Final
2003	-	No. 1 UNH def. No. 8 UML (8-4, 8-4) No. 2 BC def. No. 7 MC (4-1, 2-1) No. 6 UMA def. No. 3 ME (5-3, 4-2) No. 5 BU def. No. 4 PC (5-4 OT, 7-1)	No. 1 UNH def. No. 6 UMA (5-4) No. 5 BU def. No. 2 BC (6-5, 20T)	No. 1 UNH def. No. 5 BU (1-0 OT)
2004		No. 8 BU def. No. 1 BC (3-2, 0-4, 4-2) No. 2 ME def. No. 7 MC (2-1, 3-2) No. 3 UMA def. No. 6 UML (6-3, 3-1) No. 4 UNH def. No. 5 PC (2-1, 3-4 OT, 1-0)	No. 3 UMA def. No. 4 UNH (5-2) No. 2 ME def. No. 8 BU (1-0)	No. 2 ME def. No. 3 UMA (2-1, 3OT)
2005	-	No. 1 BC def. No. 8 UMA (3-2 OT, 5-1) No. 2 BU def. No. 7 PC (1-4, 2-0, 2-0) No. 3 UNH def. No. 6 NU (6-1, 4-0) No. 4 ME def. No. 5 UML (7-2, 5-1)	No. 1 BC def. No. 4 ME (2-1, 2OT) No. 3 UNH def. No. 2 BU (5-2)	No. 1 BC def. No. 3 UNH (3-1)
2006	_	No. 1 BU def. No. 8 UMA (4-1, 4-1) No. 2 ME def. No. 7 UML (4-3 OT, 4-3) No. 3 BC def. No. 6 UVM (3-2 OT, 6-2) No. 4 UNH def. No. 5 PC (4-0, 2-1, 2OT)	No. 3 BC def. No. 2 ME (4-1) No. 1 BU def. No. 4 UNH (4-2)	No. 1 BU def. No. 3 BC (2-1 OT)
2007	-	No. 1 UNH def. No. 8 PC (4-0, 6-0) No. 2 BC def. No. 7 NU (3-0, 7-1) No. 3 BU def. No. 6 UVM (2-3, 2-0, 3-2 OT) No. 4 UMA def. No. 5 ME (3-2, 5-2)	No. 1 UNH def. No. 4 UMA (3-2, 20T) No. 2 BC def. No. 3 BU (6-2)	No. 2 BC def. No. 1 UNH (5-2)
2008		No. 1 UNH def. No. 8 UMA (4-1, 7-2) No. 2 BU def. No. 7 UML (5-3, 1-4, 4-2) No. 3 UVM def. No. 6 NU (1-0, 1-2 OT, 4-1) No. 4 BC def. No. 5 PC (5-1, 5-1)	No. 4 BC def. No. 1 UNH (5-4, 30T) No. 3 UVM def. No. 2 BU (3-1)	No. 4 BC def. No. 3 UVM (4-0)
2009	-	No. 1 BU def. No. 8 ME (2-1, 3-6, 6-2) No. 2 NU def. No. 7 UMA (1-2, 4-1, 3-2 OT) No. 6 BC def. No. 3 UNH (5-3, 1-0) No. 5 UML def. No. 4 UVM (4-3 OT, 4-2)	No. 1 BU def. No. 6 BC (3-2) No. 5 UML def. No. 2 NU (3-2 OT)	No. 1 BU def. No. 5 UML (1-0)
2010	-	No. 8 UVM def. No. 1 UNH (4-7, 1-0, 1-0 OT) No. 2 BC def. No. 7 UMA (6-5, 5-2) No. 3 BU def. No. 6 MC (3-2, 2-3 OT, 3-0) No. 4 ME def. No. UML (1-2, 2-0, 3-2 OT)	No. 4 ME def. No. 3 BU (5-2) No. 2 BC def. No. 8 UVM (3-0)	No. 2 BC def. No. 4 ME (7-6 OT)
2011	_	No. 1 BC def. No. 8 UMA (4-1, 4-2) No. 2 UNH def. No. 7 UVM (3-1, 4-3) No. 6 NU def. No. 3 BU (4-2. 2-5, 5-4) No. 4 MC def. No. 5 ME (5-4, 6-2)	No. 1 BC def. No. 6 NU (5-4) No. 4 MC def. No. 2 UNH (4-1)	No. 1 BC def. No. 4 MC (5-3)
2012	_	No. 1 BC def. No. 8 UMA (2-1, 3-2) No. 7 PC def. No. 2 UML (5-3, 2-3 OT, 1-0) No. 3 BU def. No. 6 UNH (2-3, 2OT, 4-2, 5-4 2OT) No. 4 ME def. No. 5 MC (2-1, 2-5, 2-1)	No. 1 BC def. No. 7 PC (4-2) No. 4 ME def. No. 3 BU (5-3)	No. 1 BC def. No. 4 ME (4-1)
2013	-	No. 1 UML def. No. 8 ME (4-1, 2-1 OT) No. 2 BC def. No. 7 UVM (4-2, 4-1) No. 3 BU def. No. 6 MC (3-0, 5-3) No. 4 PC def. No. 5 UNH (3-2, 1-4, 3-2)	No. 1 UML def. No. 4 PC (2-1) No. 3 BU def. No. 2 BC (6-3)	No. 1 UML def. No. 3 BU (1-0)
2014	No. 6 ME def. No. 11 MC (2-0) No. 7 UVM def. No. 10 UMA (2-1) No. 8 ND def. No. 9 BU (3-2)	No. 8 ND def. No. 1 BC (7-2, 2-4, 4-2) No. 2 UML def. No. 7 UVM (3-2, 2-3 OT, 2-1) No. 3 PC def. No. 6 ME (3-1, 4-2) No. 4 UNH def. No. 5 NU (1-0, 4-5 OT, 5-4)	No. 2 UML def. No. 8 ND (4-0) No. 4 UNH def. No. 3 PC (3-1)	No. 2 UML def. No. 4 UNH (4-0)
2015	No. 5 ND def. No. 12 UMA (3-4 50T, 5-3, 7-0) No. 11 MC def. No. 6 NU (3-2 OT, 2-1 2OT) No. 7 UVM def. No. 10 ME (4-2, 2-4, 3-2 OT) No. 8 UNH def. No. 9 UConn (5-2, 2-0)	No. 1 BU def. No. 11 MC (6-2, 5-0) No. 8 UNH def. No. 2 PC (2-1 OT, 1-2, 2-1 OT) No. 7 UVM def. No. 3 BC (2-4, 3-1, 1-0) No. 4 UML def. No. 5 ND (5-0, 2-4, 6-4)	No. 4 UML def. No. 7 UVM (4-1) No. 1 BU def. No. 8 UNH (4-1)	No. 1 BU def. No. 4 UML (5-3)
2016	No. 5 BU def. No. 12 UMass (2-1 OT, 5-4) No. 6 NU def. No. 11 ME (3-2 OT, 4-3 OT) No. 7 MC def. No. 10 UNH (1-3, 3-2 OT, 2-1) No. 9 UVM def. No. 8 UConn (2-1, 4-3)	No. 1 BC vs. No. 9 UVM (3-0, 2-3, 4-3 OT) No. 2 PC def. No. 7 MC (3-1, 2-0) No. 6 NU def. 3 ND (3-1, 6-4) No. 4 UML def. No. 5 BU (3-2, 5-0)	No. 6 NU def. No. 1 BC (5-4) No. 4 UML def. No. 2 PC (2-1 3OT)	No. 6 NU def. No. 4 UML (3-1)
2017	No. 5 PC def. No. 12 UMA (3-0, 5-1) No. 6 UVM def. No. 11 ME (5-0, 5-1) No. 10 UNH def. No. 7 MC (0-4, 4-0, 5-2) No. 8 NU def. No. 9 UConn (3-1, 6-2)	No. 1 UML def. No. 10 UNH (1-3, 3-1, 8-2) No. 2 BU def. No. 8 NU (3-2 OT, 3-2) No. 3 BC def. No. 6 UVM (7-0, 7-4) No. 4 ND def. No. 5 PC (5-0, 5-2)	No. 1 UML def. No. 4 ND (5-1) No. 3 BC def. No. 2 BU (3-2)	No. 1 UML def. No. 3 BC (4-3)
2018	No. 6 ME def. No. 11 UNH (4-1, 3-2) No. 10 MC def. No. 7 UML (2-1 OT, 3-2 OT) No. 8 UMA def. No. 9 UVM (3-2 OT, 3-4 OT, 5-1)	No. 1 BC def. No. 10 MC (1-0, 4-3 OT) No. 2 NU def. No. 8 UMass (3-2, 7-2) No. 3 PC def. No. 6 ME (4-3, 3-2) No. 4 BU def. No. 5 UConn (5-4 OT, 2-1)	No. 4 BU def. No. 1 BC (4-3 OT) No. 3 PC def. No. 2 NU (3-2 OT)	No. 4 BU def. No. 3 PC (2-0)

ALL-TIME TOURNAMENT RESULTS

Season	Opening Round	Quarterfinals	Semifinals	<u>Final</u>
2019		No. 1 UMass def. No. 8 UNH (5-4 OT, 6-0)	No. 7 BC def. No. 1 UMass (3-0)	No. 3 NU def. No. 7 BC (3-2)
		No. 7 BC def. No. 2 PC (4-5 OT, 4-3 OT, 2-1)	No. 3 NU vs. No. 5 BU (2-1 OT)	
		No. 3 NU def. No. 6 ME (2-1 OT, 2-1)		
		No. 5 BU def. No. 4 UML (3-0, 4-6, 4-1)		
2020	No Tournament Held (COVID-19 Pandemic)			
2021	No. 7 UML vs. No. 10 UVM	No. 1 BC vs. TBD		
	No. 8 ME vs. No. 9 UNH	No. 2 BU vs. TBD		
		No. 3 UMass vs. No. 6 NU		
		No. 4 UC vs. No. 5 PC		

HOCKEY EAST TOURNAMENT SKATER SUPERLATIVES

HAT TRICKS

Quarterfinals:

Jon Morris, Lowell! (3/9/85; 8-4 loss at UNH) Ralph Robinson, UNH (3/9/85; 8-4 win vs. UML) Andy May, NU (3/4/89; 5-4 OT win vs. UNH) Andy Heinze, MC (3/4/90; 6-3 win at BC) Marty McInnis, BC (3/5/90; 8-5 win vs. MC) (5 goals) Joe Sacco, BU (3/3/90; 5-2 win vs. NU) (5 goals) Martin Robitaille, Maine (3/3/90; 16-0 win vs. UML) (4 goals) David Emma, BC (2/27/91; 6-5 loss vs. NU) Christian Sbrocca, UML (3/12/93; 7-4 win vs. PC) Mike Pomichter, BU (3/12/93; 6-2 win vs. BC) Peter Ferraro, Maine! (3/14/93; 9-5 win vs. NU) Bob Lachance, BU (3/11/94; 8-5 win vs. Maine) Norm Bazin, UML (3/11/94; 3-0 win vs. MC) Rvan Haggerty, BC (3/12/94: 6-5 2OT loss at UNH) Jacques Joubert, BU (3/12/95; 4-3 win vs. MC) Brad Purdie, Maine (3/8/96; 8-4 win vs. UNH) Matt Wright, BU (3/8/97; 7-1 win vs. NU) Albie O'Connell, BU (3/14/98; 6-5 win vs. MC) Chris Drury, BU (3/15/98; 5-4 loss vs. MC) Jason Krog, UNH (3/13/99; 5-4 win vs. MC) (4 goals) Niko Dimitrakos, Maine (3/9/01; 6-3 win vs. NU) Jim Abbott, UNH (3/7/02; 8-4 win vs. UML) Ken Magowan, BU (3/7/03; 5-4 win at PC) David Van der Gulik, BU (3/10/06; 4-1 win vs. UMass) Chris Collins, BC (3/10/06; 6-2 win vs. UVM) Matt Fornataro, UNH (3/15/08; 7-2 win vs. UMass) Jerry Pollastrone, UNH (3/15/08; 7-2 win vs. UMass) Carter Madsen, MC (3/12/11; 6-2 win vs. Maine) Jimmy Hayes, BC (3/12/11; 4-2 win vs. UMass) Matt Willows, UNH (3/16/13; 4-1 win at PC) Kevin Goumas, UNH (3/16/14; 5-4 win vs. NU)

Bob Corkum, Maine (3/15/87; 5-4 win vs. UML) Mario Thyer, Maine! (3/9/88; 11-2 win vs. PC) Brady Kramer, PC (3/17/95; 7-3 win vs. Maine) Jay Pandolfo, BU (3/15/96; 5-4 loss vs. PC) Chuck Kobasew, BC ! (3/16/01; 5-1 win vs. UML) Justin Maiser, BU (3/14/03; 6-5 OT win vs. BC) David Van der Gulik, BU (3/17/06; 9-2 win vs. UNH)

Championship Game:

Peter Marshall, BU (3/15/86; 9-4 win vs. BC) Matt Lombardi, BC (3/20/10; 7-6 OT win vs. Maine)

Consolation Game:

Rene Boudreault, PC (3/15/86; 8-5 win vs. UML) Dave Pensa, UML (3/20/93; 5-4 win vs. UNH) Eric Boguniecki, UNH! (3/19/94; 4-4 tie vs. NU)

OVERTIME GOALS

Opening Round: Shane Walsh, UMass (3/6/15 at ND) Kyle Singleton, Merrimack (3/6/15 at NU) Mathieu Tibbet, Merrimack (3/7/15 at NU) Jonathan Turk, Vermont (3/8/15 vs. Maine) Ludvig Larsson, Merrimack (3/4/16 vs. UNH) Matt Benning, Northeastern (3/4/16 vs. Maine) Bobo Carpenter, Boston Univ. (3/4/16 vs. UMass) Kevin Roy, Northeastern (3/5/16 vs. Maine) Philip Lagunov, UMass (3/1/18 vs. UVM) Cory Thomas, UVM (3/2/18 at UMass) Ludvig Larsson, MC (3/2/18 at UML) Jace Hennig, MC (3/3/18 at UML)

Quarterfinals: Keith Cyr, NU! (3/4/89 vs. UNH) Eric Boguniecki, UNH! (3/12/94 vs. BC) Tomas Persson, NU (3/12/94 vs. PC) David Green, PC (3/9/95 vs. UNH) Ben Guite, Maine (3/13/98 at UNH)
Mike Souza, UNH (3/10/00 vs. MC)
Brendan Walsh, Maine (3/10/00 vs. PC)
Marc Suderman, PC (3/11/01 vs. BU)
Steve Saviano, UNH (3/9/02 vs. MC)
Bryan Miller, BU * (3/7/03 at PC)
Colin McDonald, PC! (3/12/04 at UNH)
Stephen Gionta, BC (3/11/05 vs. UMass)
Peter Harrold, BC *(3/9/06 vs. UVM)
Keith Johnson, Maine (3/10/06 vs. UML)
Daniel Winnik, UNH (3/10/06 vs. UML)
Daniel Winnik, UNH (3/10/06 vs. UVM)
Dennis McCauley, NU (3/15/08; 2-1 win vs. UVM)
Maury Edwards, UML * (3/13/09; 4-3 win vs. UVM)
Alex Tuckerman, NU (3/15/09; 3-2 win vs. UMAss)
Joe Cucci, MC (3/13/10; 3-2 win at BU)
Jay Anctil, UVM (3/14/10; 1-0 win at UNH)
Tanner House, Maine (3/14/10; 3-2 win vs. UML)
Grayson Downing, UNH (3/9/12; 3-2 win at BU)
Zack Kamrass, UML (3/9/12; 3-2 win vs. UNH)
Derek Arnold, UML (3/15/13; 2-1 win vs. UNH)
Derek Arnold, UML (3/15/13; 2-1 win vs. Maine)
Mike Szmatula, NU! (3/15/14; 5-4 win vs. UNH)
Mario Puskarich, UVM! (3/15/14; 3-2 win at UNL)
Grayson Downing, UNH (3/15/14; 3-2 win at UNL)
Grayson Downing, UNH (3/15/14; 3-2 win at UNL)
Grayson Downing, UNH (3/15/14; 3-2 win vs. Mul)
Bobo Carpenter, BU (3/10/17; 3-2 win vs. UVM)
Jordan Greenway, BU (3/10/17; 3-2 win vs. MC)
Austin Goldstein, NU (3/15/19; 2-1 win vs. ME)
Brandon Duhaime, PC (3/15/19, 5-4 win vs. UNH) Ben Guite, Maine (3/13/98 at UNH) Mike Souza, UNH (3/10/00 vs. MC) Brandon Duhaime, PC (3/15/19, 5-4 win vs. BC) Mitchell Chaffee, UMA (3/15/19, 5-4 win vs. UNH) Logan Hutsko, BC (4-3 win vs. PC)

<u>Semifinals:</u> Steve Heinze, BC! (3/10/89 vs. PC) Steve Heinze, BC! (3/10/89 vs. PC) Luke Vitale, Maine (3/10/89 vs. NU) Bill Guerin, BC! (3/9/90 vs. UNH) Steve Tepper, Maine (3/8/90 vs. NU) Justin Maiser, BU (3/14/03 vs. BC) Andrew Alberts, BC * (3/18/05 vs. Maine) Bobby Butler, UNH! (3/16/07 vs. UMass) Benn Ferriero, BC (3/21/08 vs. UNH) Chris Auger, UML (3/20/09 vs. NU) A.J. White, UML (3/18/16 vs. PC - 3OT) Patrick Curry, BU (3/16/18 vs. BC) Brandon Duhaime, PC (3/16/18 vs. NU) Zach Solow, NU (3/22/19 vs. BU)

Championship Game: Steve Rooney, PC (3/16/85 vs. BC) Shawn McEachern, BU (3/10/91 vs. Maine) Blake Bellefeuille, BC (3/20/99 vs. UNH) Tyson Teplitsky, UNH *(3/15/03 vs. BU) Ben Murphy, Maine (3/20/04 vs. UMass) Brandon Yip, BU! (3/18/06 vs. BC) Matt Lombardi, BC (3/20/10 vs. Maine)

<u>Consolation Game:</u> Mike Murray, UML (3/20/93 vs. UNH) - defenseman ! - rookie

HOCKEY EAST TOURNAMENT GOALTENDER SUPERLATIVES

SHL	JTOI	JTS
-----	------	-----

Quarterfinals:

Chris Terreri, PC (3/11/85; 3-0 vs. NU - 31 saves) Pat Szturm, UNH (3/2/90; 2-0 at PC - 33 saves) Scott King, Maine (3/3/90; 16-0 vs. UL - 21 saves) Brad Mullahy, PC (3/6/92; 7-0 vs. UML - 15 saves) Dwavne Roloson, UML (3/11/94; 3-0 vs. MC - 34 saves) Scott Clemmensen, BC (3/11/99; 5-0 vs. UML - 26 saves) Scott Clemmensen, BC (3/9/01; 1-0 vs. MC - 23 saves) Matti Kaltiainen, BC (3/12/04; 4-0 vs. BU - 14 saves) Mike Ayers, UNH (3/13/04; 1-0 vs. PC - 19 saves) Jeff Pietrasiak, UNH (3/11/05; 4-0 vs. NU - 29 saves) John Curry, BU (3/12/05; 2-0 vs. PC - 20 saves) John Curry, BU (3/13/05; 2-0 vs. PC - 22 saves) Kevin Regan, UNH (3/9/06; 4-0 vs. PC - 27 saves) Kevin Regan, UNH (3/8/07, 4-0 vs. PC - 42 saves) Cory Schneider, BC (3/8/07, 3-0 vs. NU - 25 saves) Kevin Regan, UNH (3/9/07, 6-0 vs. PC - 42 saves) John Curry, BU (3/9/07, 2-0 vs. UVM - 29 saves) Joe Fallon, UVM (3/14/08, 1-0 vs. NU - 20 saves) John Muse, BC (3/14/09), 1-0 vs. UNH - 31 saves) Rob Madore, UVM (3/13/10), 1-0 vs. UNH - 17 saves) Dave Wilson, Maine (3/13/10), 2-0 vs. UML - 23 saves) Rob Madore, UVM (3/14/10), 1-0 vs. UNH - 34 saves) Kieran Millan, BU (3/14/10, 3-0 vs. Merrimack - 34 saves) Alex Beaudry, PC (3/11/12, 1-0 at UML - 29 saves) Sean Maguire, BU (3/15/13, 3-0 vs. MC - 30 saves) Casey DeSmith, UNH (3/14/14, 1-0 vs. NU - 27 saves) Kevin Boyle, UML (3/13/15, 5-0 vs. ND - 21 saves) Brody Hoffman, UVM (3/15/15, 1-0 at BC - 36 saves) Thatcher Demko, BC (3/11/16, 3-0 vs. UVM - 36 saves) Kevin Boyle, UML (3/12/16, 5-0 vs. BU - 24 saves) Nick Ellis, PC (3/12/16, 2-0 vs. MC - 20 saves) Joseph Woll, BC ! (3/10/17 vs. UVM - 22 saves) Cal Petersen, ND (3/10/17 vs. PC - 43 saves) Joseph Woll, BC (3/8/18 vs. MC - 37 saves) Jake Oettinger, BU (3/15/19 vs. UML - 25 saves) Filip Lindberg, UMA (3/16/19 vs. UNH - 18 saves)

Semifinals:

Derek Herlofsky, BU (3/19/93; 2-0 vs. UNH - 26 saves) Sean Matile, UNH! (3/14/97; 4-0 vs. BC - 30 saves) Jimmy Howard, Maine (3/19/04; 1-0 vs. BU - 21 saves) John Muse, BC (3/19/10; 3-0 vs. UVM - 30 saves) Connor Hellebuyck, UML (3/21/14; 4-0 vs. UND - 35 saves)

Championship Game:

Mike Ayers, UNH (3/15/03; 1-0 vs. BU - 24 saves) John Muse, BC! (3/22/08, 4-0 vs. UVM - 29 saves) Kieran Millan, BU! (3/21/09; 1-0 vs. UML - 32 saves) Connor Hellebuyck, UML! (3/23/13; 1-0 vs. BU - 36 saves) Connor Hellebuyck, UML (3/22/14; 4-0 vs. UNH - 30 saves) Jake Oettinger, BU (3/17/18; 2-0 vs. PC - 30 saves)

! - rookie

40+ Saves						
Date	Goalie	Team	Орр.	Svs.	Result	Rd
3/6/15	Cal Petersen	ND	UMA		, 3-4 (5OT)	0
3/6/15	Steve Mastalerz	UMA	at ND		, 4-3 (5OT)	0
3/11/12	Kieran Millan	BU	UNH		, 5-4 (2OT)	Q
3/16/85	Chris Terreri Rasmus Tirronen	PC MC	BC et NILI		, 2-1 (2OT)	F O
3/7/15 3/19/04	Jimmy Howard	ME	at NU UMass		V, 2-1 (OT) , 2-1 (3OT)	F
3/21/08	Kevin Regan	UNH	BC		., 4-5 (3OT)	S
3/9/02	Joe Exter	MC	at UNH		L, 4-5 (OT)	Q
3/10/06	Tyler Sims	PC	at UNH	59 L	1-2 (2OT)	Q
3/19/04	Gabe Winer	UMA	ME		, 1-2 (3OT)	F
3/18/16	Kevin Boyle	UML	PC		, 2-1 (3OT)	S
3/7/97	Brian Regan Tyler Sims!	UMA PC	at UNH at BU	55 51	L, 1-5	Q Q
3/11/05 3/14/15	Rasmus Tirronen		BU	50	W, 4-1 L, 0-4	Q
3/8/92	Jeff Levy	UNH	NU	50	W, 4-2	Q
3/14/10	Brian Foster	UNH	UVM	50	L, 0-1	Q
3/11/12	Casey DeSmith	UNH	at BU	50 L	, 4-5 (2OT)	Q
3/16/19	Mike Robinson	UNH	at UMA		L, 4-5 (OT)	Q
3/11/01	Sean Fields!	BU	at PC		3-4 (2OT)	Q
3/4/16 3/7/15	Danny Tirone Clay Witt	UNH NU	MC MC		L, 2-3 (OT) L, 1-2 (OT)	0
3/17/95	Bob Bell	PC	ME	47	W, 7-3	S
3/10/00	Tom Welby	MC	at UNH		L, 2-3 (OT)	Q
3/9/12	Kieran Millan	BU	UNH		2-3 (2OT)	Q
3/4/16	Nic Reynard	UMA	BU	46 I	L, 1-2 (OT)	Ο
3/14/03	Sean Fields	BU	BC		6-5 (2OT)	S
3/2/18	Danny Tirone	UNH	at ME	45	L, 1-4	0
3/3/16 3/4/90	Danny Tirone Yannick Gosselin!	UNH MC	MC at BC	45 45	W, 3-1 W, 6-3	O Q
3/4/90	Marc Robitaille	NU	UML	45 45	W, 0-3 W, 3-2	Q
3/4/17	Danny Tirone	UNH	at MC	44	W, 5-2	Õ
3/4/17	Danny Tirone	UNH	at MC	44	W, 4-0	0
3/9/02	Nolan Schaefer	PC	at BU	44	L, 2-4	Q
3/22/13	Sean Maguire	BU	BC	44	W, 6-3	S
3/10/17 3/12/16	Cal Petersen	ND UVM	PC	43 43	W, 5-0	Q Q
3/12/10	Packy Munson Rich Burchill	NU	at BC PC	43	W, 4-2 L, 2-3	C
3/11/89	Matt Delguidice	ME	at BC	43	W, 5-4	F
3/15/98	Martin Fillion	UML	at NU	43	W, 5-1	Q
3/12/99	Markus Helanen	UMA	at ME	43	L, 2-5	Q
3/10/01	Joe Exter!	MC	at BC	43	L, 1-5	Q
3/22/19	Jake Oettinger	BU	vs. NU		L, 1-2 (OT)	S
3/17/17 3/18/16	Joseph Woll Nick Ellis	BC PC	vs. BU UML	42 42 T	W, 3-2 , 1-2 (3OT)	S S
3/7/15	Rob Nichols	UConn	at UNH	42	L, 0-2	0
3/8/86	Greg Rota	UNH	at BU	42	L 3-4	Q
3/12/95	Martin Legault	MC	at BU	42	L 3-4	Q
3/7/97	Greg Taylor	ВС	at MC	42	W 5-3	Q
3/17/01	Nolan Schaefer	PC	BC	42	L 3-5	F
3/8/02 3/15/13	Joe Exter Sam Marotta	MC MC	at UNH at BU	42 42	L 1-6 L 0-3	Q Q
3/15/13	Sam Marotta	NC	at BU	42	L, 0-3	Q
3/15/19	Cayden Primeau		vs. ME		V, 2-1 (OT)	Q
3/16/18	Joseph Woll	BC	vs. BU	41 l	L, 3-4 (OT)	S
3/8/85	Dana DeMole	UML	at UNH	41	W 7-6	Q
3/7/92	Scott Lagrand	BC	at BU	41	W 5-2	Q
3/13/98	Boyd Ballard!	PC PC	at BC BU	41 41	L 3-6	Q
3/7/03 3/9/12	Nolan Schaefer Joe Cannata	MC	at ME	41	L+ 4-5 L 1-2	Q Q
3/17/12	Parker Milner	BC	vs. ME	41	W, 4-1	F
3/3/18	Danny Tirone	UNH	at ME	40	L, 2-3	Ο
3/6/16	Danny Tirone	UNH	MC	40	L, 1-2	Ο
3/13/15	Rasmus Tirronen		vs. BU	40	L, 2-6	Q
3/16/87	Al Loring	ME	BC	40	L, 2-4	F
3/10/89 3/12/94	Scott King Greg Taylor!	ME BC	NU at UNH		V, 3-2 (OT) 5-6 (2OT)	S Q
3/12/94	Bob Bell	PC	BU	40 L,	L, 2-3	F
3/6/97	Greg Taylor	BC	at MC	40	W, 7-6	Q
3/13/99	Tom Welby	MC	at UNH	40	L, 4-5	Q
3/11/99		UMA	at ME	40	L, 1-3	Q
3/15/03	Sean Fields	BU	UNH	40	L+, 0-1	F
3/13/99	Tom Welby	MC	at UNH	40	L, 4-5	Q

Boston College

	OR	QF	Semi	Final	All-Time
vs. BU:	0-0	2-4-0	2-4	0-2	4-10-0
vs. UConn:	0-0	0-0-0	0-0	0-0	0-0-0
vs. Maine:	0-0	0-2-0	3-1	5-2	8-5-0
vs. UMass:	0-1	8-0-0	1-0	0-0	9-1-0
vs. UML:	0-0	2-1-1	3-0	0-1	5-2-2
vs. MC:	0-0	10-1-0	1-0	1-0	12-1-0
vs. UNH:	0-0	2-2-0	3-1	3-0	8-3-0
vs. NU:	0-0	4-1-0	2-1	0-1	6-3-0
vs. ND:	0-0	1-2-0	0-0	0-0	1-2-0
vs. PC:	0-0	6-3-0	2-0	1-1	9-4-0
vs. UVM:	0-0	9-3-0	1-0	1-0	11-3-0
Total:	0-0	44-19-1	18-7	11-7	73-34-2

Playoff appearances (last): 35 (2019)
Quarterfinal appearances: 30 (2019)
Semifinal appearances: 25 (2019)
Consolation appearances: 1 (1997)
Title game appearances: 18 (2019)
Championships: 11 (2012)

MATCH UPS

Number of seasons faced an opponent in a given round (Year of last meeting in parentheses)
All series count as one meeting

	OR	QF	Semi	Final	All-Time
vs. BU	-	3 ('04)	6 ('18)	2 ('06)	11 ('18)
vs. UConn	-	-	-	-	-
vs. Maine	-	1 ('02)	4 ('06)	7 ('12)	12 ('12)
vs. UMA	1 ('95)	4 ('12)	1 ('19)	-	6 ('19)
vs. UML	-	2 ('99)	3 ('01)	1 ('17)	6 ('17)
vs. MC	-	5 ('18)	1 ('98)	1 ('11)	7 ('18)
vs. UNH	-	2 ('09)	4 ('08)	3 ('07)	9 ('09)
vs. NU	-	3 ('07)	3 ('16)	1 ('19)	7 ('19)
vs. ND	-	1 ('14)	-	-	1 ('14)
vs. PC	-	4 ('19)	2 ('12)	2 ('01)	8 ('19)
vs. UVM	-	5 ('17)	1 ('10)	1 ('08)	7 ('17)

SEEDING PERFORMANCE

	Years (Last)	Record
No. 1 Seed	14 (2018)	31-12
No. 2 Seed	5 (2013)	16-2
No. 3 Seed	5 (2017)	14-5
No. 4 Seed	1 (2008)	4-0
No. 5 Seed	4 (1997)	3-5-2
No. 6 Seed	3 (2009)	2-5
No. 7 Seed	2 (2019)	3-4
No. 8 Seed	1 (1995)	0-1
No. 9 Seed	_	_
No. 10 Seed	_	_
No. 11 Seed	_	_

Boston University

	OR	QF	Semi	Final	All-Time
vs. BC:	0-0	4-2-0	4-2	2-0	10-4-0
vs. UConn:	0-0	2-0-0	0-0	0-0	2-0-0
vs. Maine:	0-0	6-1-0	0-6	1-1	7-8-0
vs. UMass:	2-0	6-0-0	0-0	0-0	8-0-0
vs. UML:	0-0	4-4-0	2-0	3-1	11-6-0
vs. MC:	0-0	9-3-0	0-0	0-0	9-3-0
vs. UNH:	0-0	3-1-1	3-1	1-1	7-3-1
vs. NU:	0-0	7-4-0	1-1	0-0	8-5-0
vs. ND:	0-1	0-0-0	0-0	0-0	0-1-0
vs. PC:	0-0	8-8-0	2-2	2-0	12-10-0
vs. UVM:	0-0	2-1-0	0-1	0-0	2-2-0
Total:	2-1	51-24-1	12-13	9-3	76-41-1

Playoff appearances (last): 35 (2018)
Quarterfinal appearances: 33 (2019)
Semifinal appearances: 25 (2019)
Consolation appearances: 2 (1996)
Title game appearances: 12 (2018)
Championships: 9 (2018)

MATCH UPS

Number of seasons faced an opponent in a given round (Year of last meeting in parentheses)
All series count as one meeting

	OR	QF	Semi	Final	All-Time
vs. BC	-	3 ('04)	6 ('18)	2 ('06)	11 ('18)
vs. UConn	-	1 ('18)	-	-	1 ('18)
vs. Maine	-	3 ('09)	6 ('12)	2 ('93)	11 ('12)
vs. UMass	1 ('16)	3 ('06)	-	-	4 ('16)
vs. UML	-	2 ('19)	2 ('97)	4 ('15)	10 ('19)
vs. MC	-	6 ('15)	-	-	6 ('15)
vs. UNH	-	2 ('12)	4 ('15)	2 ('03)	8 ('15)
vs. NU	-	5 ('17)	2 ('19)	-	7 ('19)
vs. ND	1 ('14)	-	-	-	1 ('14)
vs. PC	-	7 ('05)	4 ('96)	2 ('18)	13 ('18)
vs. UVM	-	1 ('07)	1 ('08)	-	2 ('08)

Years (Last)	Record
8 (2015)	26-5
8 (2017)	20-8-1
8 (2013)	15-13
3 (2018)	4-2
4 (2019)	6-7
1 (2001)	1-2
_	_
1 (2004)	2-2
1 (2014)	0-1
_	_
_	_
	8 (2015) 8 (2017) 8 (2013) 3 (2018) 4 (2019) 1 (2001) - 1 (2004)

UConn

	OR	QF	Semi	Final	All-Time
vs. BC:	0-0	0-0	0-0	0-0	0-0
vs. BU:	0-0	0-2	0-0	0-0	0-2
vs. Maine:	0-0	0-0	0-0	0-0	0-0
vs. UMass:	0-0	0-0	0-0	0-0	0-0
vs. UML:	0-0	0-0	0-0	0-0	0-0
vs. MC:	0-0	0-0	0-0	0-0	0-0
vs. UNH:	0-2	0-0	0-0	0-0	0-4
vs. NU:	0-2	0-0	0-0	0-0	0-2
vs. ND:	0-0	0-0	0-0	0-0	0-0
vs. PC:	0-0	0-0	0-0	0-0	0-0
vs. UVM:	0-2	0-0	0-0	0-0	0-0
Total:	0-6	0-2	0-0	0-0	0-8

Playoff appearances (last): 4 (2018)
Quarterfinal appearances: 1 (2018)
Semifinal appearances: Consolation appearances: Title game appearances: Championships: -

MATCH UPS

Number of seasons faced an opponent in a given round (Year of last meeting in parentheses)
All series count as one meeting

	OR	QF	Semi	Final	All-Time
vs. BC	-	-	-	-	-
vs. BU	-	1 ('18)	-	-	1 ('18)
vs. Maine	-	-	-	-	-
vs. UMass	; -	-	-	-	-
vs. UML	-	-	-	-	-
vs. MC	-	-	-	-	-
vs. UNH	1 ('15)	-	-	-	1 ('15)
vs. NU	1 ('17)	-	-	-	1 ('17)
vs. ND	-	-	-	-	-
vs. PC	-	-	-	-	-
vs. UVM	1 ('16)	-	-	-	1 ('16)

SEEDING PERFORMANCE

	Years (Last)	Record
No. 1 Seed		_
No. 2 Seed	_	_
No. 3 Seed	_	_
No. 4 Seed	_	_
No. 5 Seed	1 (2018)	0-2
No. 6 Seed	· - ·	_
No. 7 Seed	_	_
No. 8 Seed	1 (2016)	0-2
No. 9 Seed	2 (2017)	0-4
No. 10 Seed	_	_
No. 11 Seed	_	_
No. 12 Seed	-	-

Maine

	OR	QF	Semi	Final	All-Time
vs. BC:	0-0	2-0	1-3	2-5	5-8-0
vs. BU:	0-0	1-6	6-0	1-1	8-7-0
vs. UConn:	0-0	0-0	0-0	0-0	0-0-0
vs. UMass:	0-0	3-4	0-0	1-0	4-4-0
vs. UML:	0-0	9-3	4-0	0-0	14-3-0
vs. MC:	1-0	5-3	0-0	0-0	6-3-0
vs. UNH:	2-0	4-0	0-0	1-1	7-1-0
vs. NU:	0-2	4-0	2-0	0-1	6-3-0
vs. ND:	0-0	0-0	0-0	0-0	0-0-0
vs. PC:	0-0	3-6	2-2	0-1	5-9-0
vs. UVM:	1-4	0-0	0-0	0-0	1-4-0
Total:	4-6	31-22	15-5	5-9	56-42-0

Playoff appearances (last): 32 (2018)
Quarterfinal appearances: 27 (2018)
Semifinal appearances: 19 (2012)
Consolation appearances: 1 (1995)
Title game appearances: 14 (2012)
Championships: 5 (2004)

MATCH UPS

Number of seasons faced an opponent in a given round (Year of last meeting in parentheses)
All series count as one meeting

	OR	QF	Semi	Final	All-Time
vs. BC	-	1 ('02)	4 ('06)	7 ('12)	12 ('12)
vs. BU	-	3 ('09)	6 ('12)	2 ('93)	11 ('12)
vs. UConr	ı -	-	-	-	-
vs. UMass	3 -	4 ('07)	-	1 ('04)	5 ('07)
vs. UML	-	6 ('13)	4 ('98)	-	11 ('13)
vs. MC	1 ('14)	4 ('12)	-	-	5 ('14)
vs. UNH	1 ('18)	2 ('98)	-	2 ('02)	5 ('18)
vs. NU	1 ('16)	2 ('01)	2 ('91)	1 ('88)	6 ('16)
vs. ND	-	-	-	-	-
vs. PC	-	5 ('18)	3 ('01)	1 ('96)	9 ('18)
vs. UVM	2 ('17)	-	-	-	2 ('17)

OLLDING! LIN ONIMANOL						
	Years (Last)	Record				
No. 1 Seed	4 (1995)	11-2				
No. 2 Seed	7 (2006)	17-5				
No. 3 Seed	4 (2003)	8-5				
No. 4 Seed	4 (2012)	12-5				
No. 5 Seed	3 (2011)	0-6				
No. 6 Seed	3 (2018)	6-5				
No. 7 Seed	1 (1985)	0-2				
No. 8 Seed	3 (2013)	1-6				
No. 9 Seed	_	_				
No. 10 Seed	1 (2015)	1-2				
No. 11 Seed	2 (2017)	0-4				
No. 12 Seed	-	-				

Massachusetts

	OR	QF	Semi	Final	All-Time
vs. BC:	1-0	0-8	0-1	0-0	1-9-0
vs. BU:	0-2	0-6	0-0	0-0	0-8-0
vs. UConn:	0-0	0-0	0-0	0-0	0-0-0
vs. Maine:	0-0	4-3	0-0	0-1	4-4-0
vs. UML:	0-0	2-0	0-0	0-0	2-0-0
vs. MC:	0-0	0-0	0-0	0-0	0-0-0
vs. UNH:	0-0	2-4	1-2	0-0	3-6-0
vs. NU:	0-0	1-4	0-0	0-0	1-4-0
vs. ND:	1-2	0-0	0-0	0-0	1-2-0
vs. PC:	0-2	0-0	0-0	0-0	0-2-0
vs. UVM:	2-2	0-0	0-0	0-0	2-2-0
Total:	4-8	9-25	1-3	0-1	14-37-0

Playoff appearances (last): 22 (2019)
Quarterfinal appearances: 17 (2019)
Semifinal appearances: 4 (2019)
Consolation appearances: -Title game appearances: 1 (2004)
Championships: --

MATCH UPS

Number of seasons faced an opponent in a given round (Year of last meeting in parentheses)
All series count as one meeting

	OR	QF	Semi	Final	All-Time
vs. BC	1 ('95)	4 ('11)	-	-	5 ('11)
vs. BU	1 ('16)	3 ('06)	1 ('19)	-	5 ('19)
vs. UConr	n -	-	-	-	-
vs. Maine	-	4 ('07)	-	1 ('04)	5 ('07)
vs. UML	-	1 ('04)	-	-	1 ('04)
vs. MC	-	-	-	-	-
vs. UNH	-	3 ('19)	3 ('07)	-	6 ('19)
vs. NU	-	2 ('18)	-	-	2 ('18)
vs. ND	1 ('15)	-	-	-	-
vs. PC	1 ('17)	-	-	-	1 ('17)
vs. UVM	2 ('18)	-	-	-	2 ('18)

SEEDING PERFORMANCE

	Years (Last)	Record
No. 1 Seed	1 (2019)	2-1
No. 2 Seed	· -	_
No. 3 Seed	1 (2004)	3-1
No. 4 Seed	1 (2007)	2-1
No. 5 Seed	· -	_
No. 6 Seed	1 (2003)	2-1
No. 7 Seed	4 (2010)	1-8
No. 8 Seed	8 (2018)	2-17
No. 9 Seed	1 (1995)	1-1
No. 10 Seed	1 (2014)	0-1
No. 11 Seed	· -	_
No. 12 Seed	3 (2017)	1-6

UMass Lowell

	OR	QF	Semi	Final	All-Time
vs. BC:	0-0	1-2-1	0-3	1-0	2-5-2
vs. BU:	0-0	4-4-0	0-2	1-3	5-9-0
vs. UConn:	0-0	0-0-0	0-0	0-0	0-0-0
vs. Maine:	0-0	3-9-0	0-4	0-0	3-13-0
vs. UMass:	0-0	0-2-0	0-0	0-0	0-2-0
vs. MC:	0-2	2-0-0	0-0	0-0	2-2-0
vs. UNH:	0-0	5-5-0	1-1	1-0	7-6-0
vs. NU:	0-0	8-3-0	2-1	0-1	10-5-0
vs. ND:	0-0	2-1-0	2-0	0-0	4-1-0
vs. PC:	0-0	4-3-1	2-0	0-0	6-3-1
vs. UVM:	0-0	4-1-0	1-0	0-0	5-1-0
Total:	0-2	34-30-2	8-11	3-4	46-50-3

Playoff appearances (last): 30 (2018)
Quarterfinal appearances: 28 (2019)
Semifinal appearances: 18 (2017)
Consolation appearances: 6 (1997)
Title game appearances: 7 (2017)
Championships: 3 (2017)

MATCH UPS

Number of seasons faced an opponent in a given round (Year of last meeting in parentheses)
All series count as one meeting

	OR	QF	Semi	Final	All-Time
vs. BC	-	2 ('99)	3 ('01)	1 ('17)	6 ('17)
vs. BU	-	3 ('19)	2 ('97)	4 ('15)	11 ('19)
vs. UConn	-	-	-	-	-
vs. Maine	-	6 ('13)	4 ('98)	-	11 ('13)
vs. UMass	-	1 ('04)	-	-	1 ('04)
vs. MC	1 ('18)	1 ('94)	-	-	2 ('18)
vs. UNH	-	4 ('17)	2 ('02)	1 ('14)	8 ('17)
vs. NU	-	5 ('02)	2 ('09)	1 ('16)	8 ('16)
vs. ND	-	1 ('15)	2 ('17)	-	3 ('17)
vs. PC	-	4 ('12)	2 ('14)	-	7 ('16)
vs. UVM	-	2 ('14)	1 ('15)	-	3 ('15)

SELDING PERFORMANCE					
	Years (Last)	Record			
No. 1 Seed	2 (2017)	8-0			
No. 2 Seed	5 (2014)	10-7			
No. 3 Seed	_	_			
No. 4 Seed	5 (2019)	13-9-2			
No. 5 Seed	7 (2010)	10-14			
No. 6 Seed	5 (2004)	4-8-1			
No. 7 Seed	5 (2018)	1-9			
No. 8 Seed	1 (2003)	0-2			
No. 9 Seed	-	_			
No. 10 Seed	_	_			
No. 11 Seed	_	_			
No. 12 Seed	_	_			

Merrimack

	OR	QF	Semi	Final	All-Time
vs. BC:	0-0	1-10	0-1	0-1	1-12-0
vs. BU:	0-0	3-9	0-0	0-0	3-9-0
vs. UConn:	0-0	0-0	0-0	0-0	0-0-0
vs. Maine:	0-1	3-5	0-0	0-0	3-6-0
vs. UMass:	0-0	0-0	0-0	0-0	0-0-0
vs. UML:	2-0	0-2	0-0	0-0	2-2-0
vs. UNH:	3-3	0-8	1-0	0-0	4-11-0
vs. NU:	2-0	0-0	0-0	0-0	2-0-0
vs. ND:	0-0	0-0	0-0	0-0	0-0-0
vs. PC:	0-0	0-2	0-0	0-0	0-2-0
vs. UVM:	0-0	0-0	0-0	0-0	0-0-0
Total:	7-4	7-36	1-1	0-1	15-42-0

Playoff appearances (last): 23 (2018)
Quarterfinal appearances: 21 (2018)
Semifinal appearances: 2 (2011)
Consolation appearances: Title game appearances: 1 (2011)
Championships: --

MATCH UPS

Number of seasons faced an opponent in a given round (Year of last meeting in parentheses)
All series count as one meeting

	OR	QF	Semi	Final	All-Time
vs. BC	-	5 ('18)	1 ('98)	1 ('11)	7 ('18)
vs. BU	-	6 ('15)	-	-	6 ('15)
vs. UConi	n -	-	-	-	-
vs. Maine	1 ('14)	4 ('12)	-	-	5 ('14)
vs. UMas	s -	-	-	-	-
vs. UML	1 ('18)	1 ('94)	-	-	2 ('18)
vs. UNH	2 ('17)	4 ('02)	1 ('11)	-	7 ('17)
vs. NU	1 ('15)	-	-	-	-
vs. ND	-	-	-	-	-
vs. PC	-	-	-	-	-
vs. UVM	-	-	-	-	-

SEEDING PERFORMANCE

	Years (Last)	Record
No. 1 Seed		_
No. 2 Seed	_	_
No. 3 Seed	_	_
No. 4 Seed	2 (2011)	3-3
No. 5 Seed	1 (2012)	1-2
No. 6 Seed	4 (2013)	1-7
No. 7 Seed	7 (2017)	3-14
No. 8 Seed	6 (2002)	3-11
No. 9 Seed	_	_
No. 10 Seed	1 (2018)	2-2
No. 11 Seed	2 (2015)	2-3
No. 12 Seed	· — ·	_

New Hampshire

	OR	QF	Semi	Final	All-Time
vs. BC:	0-0	2-2-0	1-3	0-3	3-8-0
vs. BU:	0-0	1-3-1	1-3	1-1	3-7-1
vs. UConn:	2-0	0-0-0	0-0	0-0	2-0-0
vs. Maine:	0-2	0-4-0	0-0	1-1	1-7-0
vs. UMass:	0-0	4-0-0	2-1	0-0	6-1-0
vs. UML:	0-0	5-5-0	1-1	0-1	6-7-0
vs. MC:	3-3	8-0-0	0-1	0-0	11-4-0
vs. NU:	0-0	5-2-0	0-0	0-0	5-2-0
vs. ND:	0-0	0-0-0	0-0	0-0	0-0-0
vs. PC:	0-0	11-7-0	3-0	0-0	14-7-0
vs. UVM:	0-0	3-2-0	0-0	0-0	3-2-0
Total:	5-5	39-25-1	8-9	2-6	54-46-2

Playoff appearances (last): 32 (2018)
Quarterfinal appearances: 30 (2017)
Semifinal appearances: 17 (2015)
Consolation appearances: 2 (1994)
Title game appearances: 8 (2008)
Championships: 2 (2003)

MATCH UPS

Number of seasons faced an opponent in a given round (Year of last meeting in parentheses)
All series count as one meeting

	OR	QF	Semi	Final	All-Time
vs. BC	-	2 ('09)	4 ('08)	3 ('07)	9 ('09)
vs. BU	-	2 ('12)	4 ('15)	2 ('03)	8 ('15)
vs. UConr	า 1 ('15)	-	-	-	-
vs. Maine	1 ('18)	2 ('98)	-	2 ('02)	5 ('18)
vs. UMass	s -	2 ('08)	3 ('07)	-	5 ('08)
vs. UML	-	4 ('17)	2 ('02)	1 ('14)	8 ('17)
vs. MC	2 ('17)	4 ('02)	1 ('11)	-	7 ('17)
vs. NU	-	4 ('14)	-	-	5 ('14)
vs. ND	-	-	-	-	-
vs. PC	-	8 ('15)	3 ('14)	-	11 ('15)
vs. UVM	-	2 ('11)	-	-	2 ('11)

	Years (Last)	Record
No. 1 Seed	6 (2010)	17-5
No. 2 Seed	4 (2011)	9-4
No. 3 Seed	6 (2009)	7-9-1
No. 4 Seed	6 (2014)	10-10
No. 5 Seed	2 (1991)	2-3
No. 6 Seed	3 (2012)	1-5
No. 7 Seed	1 (1986)	0-1-1
No. 8 Seed	1 (2015)	2-1
No. 9 Seed	_	_
No. 10 Seed	2 (2017)	4-5
No. 11 Seed	1 (2018)	0-2
No. 12 Seed		_

Northeastern

	OR	QF	Semi	Final	All-Time
vs. BC:	0-0	1-4	1-2	1-0	2-6-0
vs. BU:	0-0	4-7	1-1	0-0	5-8-0
vs. UConn:	2-0	0-0	0-0	0-0	2-0-0
vs. Maine:	2-0	2-4	0-2	1-0	5-6-0
vs. UMass:	0-0	4-1	0-0	0-0	4-1-0
vs. UML:	0-0	3-8	1-2	1-0	4-10-0
vs. MC:	0-2	0-0	0-0	0-0	0-2-0
vs. UNH:	0-0	2-5	0-0	0-0	2-5-1
vs. ND:	0-0	2-0	0-0	0-0	2-0-0
vs. PC:	0-0	2-2	0-1	0-0	2-4-0
vs. UVM:	0-0	1-2	0-0	0-0	1-2-0
Total:	4-2	21-33	3-8	3-0	31-44-1

Playoff appearances (last): 28 (2018)
Quarterfinal appearances: 26 (2019)
Semifinal appearances: 10 (2019)
Consolation appearances: 2 (1994)
Title game appearances: 3 (2019)
Championships: 3 (2019)

MATCH UPS

Number of seasons faced an opponent in a given round (Year of last meeting in parentheses)
All series count as one meeting

	OR	QF	Semi	Final	All-Time
vs. BC	-	3 ('07)	3 ('16)	1 ('19)	7 ('19)
vs. BU	-	5 ('17)	2 ('19)	-	7 ('19)
vs. UCon	า 1 ('17)	-	-	-	1 ('17)
vs. Maine	1 ('16)	3 ('19)	2 ('91)	1 ('88)	7 ('19)
vs. UMas	s -	2 ('18)	-	-	2 ('18)
vs. UML	-	5 ('02)	2 ('09)	1 ('16)	8 ('16)
vs. MC	1 ('15)	-	-	-	1 ('15)
vs. UNH	-	4 ('14)	-	-	5 ('14)
vs. ND	-	-	-	-	-
vs. PC	-	2 ('94)	1 ('18)	-	3 ('18)
vs. UVM	-	1 ('08)	-	-	1 ('08)

SEEDING PERFORMANCE

	Years (Last)	Record
No. 1 Seed		_
No. 2 Seed	3 (2018)	6-4
No. 3 Seed	3 (2019)	6-3
No. 4 Seed	3 (1998)	3-4-1
No. 5 Seed	3 (2014)	3-5
No. 6 Seed	8 (2016)	10-14
No. 7 Seed	4 (2007)	0-7
No. 8 Seed	4 (2017)	3-7
No. 9 Seed	_	_
No. 10 Seed	_	_
No. 11 Seed	_	_
No. 12 Seed	_	_

Providence

	OR	QF	Semi	Final	All-Time
vs. BC:	0-0	3-6-0	0-2	1-1	4-9-0
vs. BU:	0-0	8-8-0	2-2	0-2	10-12-0
vs. UConn:	0-0	0-0-0	0-0	0-0	0-0-0
vs. Maine:	0-0	6-3-0	2-2	1-0	9-5-0
vs. UMass:	2-0	0-0-0	0-0	0-0	2-0-0
vs. UML:	0-0	3-4-1	0-2	0-0	3-7-1
vs. MC:	0-0	2-0-0	0-0	0-0	2-0-0
vs. UNH:	0-0	7-11-0	0-3	0-0	7-14-0
vs. NU:	0-0	2-2-0	1-0	0-0	4-2-0
vs. ND:	0-0	0-2-0	0-0	0-0	0-2-0
vs. UVM:	0-0	0-0-0	0-0	0-0	0-0-0
Total:	2-0	31-36-1	5-11	2-3	41-51-1

Playoff appearances (last): 31 (2018)
Quarterfinal appearances: 31 (2019)
Semifinal appearances: 15 (2018)
Consolation appearances: 1 (1986)
Title game appearances: 5 (2018)
Championships: 2 (1996)

MATCH UPS

Number of seasons faced an opponent in a given round (Year of last meeting in parentheses)
All series count as one meeting

	OR	QF	Semi	Final	All-Time
vs. BC	-	4 ('19)	2 ('12)	2 ('01)	8 ('19)
vs. BU	-	7 ('05)	4 ('96)	2 ('18)	13 ('18)
vs. UConn	-	-	-	-	-
vs. Maine	-	5 ('18)	3 ('01)	1 ('96)	9 ('18)
vs. UMass	1 ('17)	-	-	-	1 ('17)
vs. UML	-	4 ('12)	2 ('16)	-	7 ('16)
vs. MC	-	1 ('16)	-	-	1 ('16)
vs. UNH	-	8 ('15)	3 ('14)	-	11 ('15)
vs. NU	-	2 ('94)	1 ('18)	-	3 ('18)
vs. ND	-	1 ('17)	-	-	1 ('17)
vs. UVM	-	-	-	-	-

3LLDING FLHFORMANCE					
	Years (Last)	Record			
No. 1 Seed		_			
No. 2 Seed	3 (2019)	4-5			
No. 3 Seed	6 (2018)	13-7			
No. 4 Seed	8 (2013)	14-12			
No. 5 Seed	7 (2017)	3-13-1			
No. 6 Seed	3 (1995)	4-4			
No. 7 Seed	4 (2012)	3-8			
No. 8 Seed	1 (2007)	0-2			
No. 9 Seed	_	_			
No. 10 Seed	_	_			
No. 11 Seed	_	_			
No. 12 Seed	-	_			

Vermont

	OR	QF	Semi	Final	All-Time
vs. BC:	0-0	3-9	0-1	0-1	3-11-0
vs. BU:	0-0	1-2	1-0	0-0	2-2-0
vs. UConn:	2-0	0-0	0-0	0-0	2-0-0
vs. Maine:	4-1	0-0	0-0	0-0	4-1-0
vs. UMass:	2-2	0-0	0-0	0-0	2-2-0
vs. UML:	0-0	1-4	0-1	0-0	1-5-0
vs. MC:	0-0	0-0	0-0	0-0	0-0-0
vs. UNH:	0-0	2-3	0-0	0-0	2-3-0
vs. NU:	0-0	2-1	0-0	0-0	2-1-0
vs. UND:	0-0	0-0	0-0	0-0	0-0-0
vs. PC:	0-0	0-0	0-0	0-0	0-0-0
Total:	8-3	9-19	1-2	0-1	18-25-0

Playoff appearances (last): 12 (2018)
Quarterfinal appearances: 11 (2017)
Semifinal appearances: 3 (2015)
Title game appearances: 1 (2008)
Championships: --

MATCH UPS

Number of seasons faced an opponent in a given round (Year of last meeting in parentheses)
All series count as one meeting

	OR	QF	Semi	Final	All-Time
vs. BC	-	4 ('17)	1 ('10)	1 ('08)	7 ('17)
vs. BU	-	1 ('07)	1 ('08)	-	2 ('08)
vs. UConn	-	-	-	-	-
vs. Maine	2 ('17)	-	-	-	2 ('17)
vs. UMass	2 ('18)	-	-	-	2 ('18)
vs. UML	-	2 ('14)	1 ('15)	-	3 ('15)
vs. MC	-	-	-	-	-
vs. UNH	-	2 ('11)	-	-	2 ('11)
vs. NU	-	1 ('08)	-	-	1 ('08)
vs. ND	-	-	-	-	-
vs. PC	-	-	-	-	-

	Years (Last)	Record
No. 1 Seed	_	_
No. 2 Seed	_	_
No. 3 Seed	1 (2008)	3-2
No. 4 Seed	1 (2009)	0-2
No. 5 Seed	_	_
No. 6 Seed	3 (2017)	3-6
No. 7 Seed	4 (2015)	6-9
No. 8 Seed	1 (2010)	2-2
No. 9 Seed	2 (2018)	4-4
No. 10 Seed	_	_
No. 11 Seed	_	_
No. 12 Seed	-	-

HOCKEY EAST TOURNAMENT TEAM ADVANCEMENT

Championships:

- 11 Boston College ('87, '90, '98, '99, '01, '05, '07, '08, '10, '11, '12)
- 9 Boston University ('86, '91, '94, '95, '97, '06, '09, '15, '18)
- 5 Maine ('89, '92, '93, '00, '04)
- 3 Northeastern (1988, 2016, 2019)
- 3 UMass Lowell (2013, 2014, 2017)
- 2 New Hampshire (2002, 2003)
- 2 Providence (1985, 1996)

Back-to-Back Championships:

Boston College - Three in a row (2010, 2011 and 2012)

UMass Lowell - 2013 and 2014

Boston College - 2007 and 2008

New Hampshire - 2002 and 2003

Boston College - 1998 and 1999

Boston University - 1994 and 1995

Maine - 1992 and 1993

Championship Game Appearances:

- 18 Boston College ('85, '86, '87, '89, '90, '98, '99, '00, '01, '05, '06, '07, '08, '10, '11, '12, '17, '19)
- 14 Maine ('87, '88, '89, '90, '91, '92, '93, '96, '98, '00, '02, '04, '10, '12)
- 12 Boston University ('86, '91, '93, '94, '95, '97, '03, '06, '09, '13, '15, '18)
- 8 New Hampshire ('92, '97, '99, '02, '03, '05, '07, '14)
- 7 UMass Lowell ('94, '09, '13, '14, '15, '16, '17)
- 5 Providence ('85, '95, '96, '01, '18)
- 3 Northeastern (1988, 2016, 2019)
- 1 Massachusetts (2004)
- 1 Merrimack (2011)
- 1 Vermont (2008)

Consecutive Championship Game Appearances:

- 7 Maine (1987-1993)
- 5 UMass Lowell (2013-17)
- 4 Boston College (1998-2001, 2005-2008)

Semifinal Appearances:

- 25 Boston College ('85, '86, '87, '89, '90, '92, '97, '98, '99, '00, '01, '03, '05, '06, '07, '08, '09, '10, '11, '12, '13, '16, '17, '18, '19)
- 25 Boston University ('85, '86, '90, '91, '93, '94, '95, '96, '97, '00, '02, '03, '04, '05, '06, '07, '08, '09, '10, '12, '13, '15, '17, '18, '19)
- 19 Maine ('87, '88, '89, '90, '91, '92, '93, '95, '96, '98, '99, '00, '01, '02, '04, '05, '06, '10, '12)
- 18 UMass Lowell ('85, '86, '87, '88, '93, '94, '95, '96, '97, '98, '01, '02, '09, '13, '14, '15, '16, '17)
- 17 New Hampshire ('90, '92, '93, '94, '97, '99, '00, '02, '03, '04, '05, '06, '07, '08, '11, '14, '15)
- 15 Providence ('85, '86, '88, '89, '91, '92, '95, '96, '99, '01, '12, '13, '14, '16, '18)
- 10 Northeastern ('87, '88, '89, '91, '94, '09, '11, '16, '18, 19)
- 4 Massachusetts ('03, '04, '07, '19)
- 3 Vermont ('08, '10, '15)
- 2 Merrimack ('98, '11)
- 2 Notre Dame ('14, '17)

Consecutive Semifinal Appearances:

- 9 Boston College (2005-2013)
- 9 Boston University (2002-2010)
- 7 Maine (1987-93)
- 7 New Hampshire (2002-2008)
- 6 UMass Lowell (1993-1998)
- 5 Maine (1998-2002)
- 5 Boston College (1997-2001)
- 5 Boston University (1993-1997)
- 5 UMass Lowell (2013-2017)

HOW SEEDS HAVE FARED IN THE HOCKEY EAST TOURNAMENT

Semifinals: 1985: #1 BC def. #5 Lowell, #3 PC def. #2 BU #1 BC def. #6 Lowell, #2 BU def. #4 PC 1987: #1 BC def. #5 NU, #3 Maine def. #2 Lowell 1988: #1 Maine def. #6 PC (two games, total goals) #2 NU def. #4 Lowell 1989: #1 BC def. #4 PC, #2 Maine def. #3 NU 1990: #1 BC def. #5 UNH, #2 Maine def. #3 BU 1991: #3 BU def. #4 PC, #2 Maine def. #8 NU 1992: #1 Maine def. #5 BC, #2 UNH def. #3 PC 1993: #1 Maine def. #4 UML, #2 BU def. #3 UNH 1994: #1 BU def. #4 NU, #2 UML def. #3 UNH 1995: #2 BU def. #5 UML, #6 PC def. #1 Maine 1996: #4 PC def. #1 BU, #3 Maine def. #2 UML 1997: #1 BU def. #6 UML, #2 UNH def. #5 BC 1998: #2 BC def. #8 Merrimack. #6 Maine def. #5 UML 1999: #1 UNH def. #4 PC, #3 BC def. #2 Maine 2000: #4 Maine def. #1 BU. #3 BC def. #2 UNH 2001: #1 BC def. #5 UML, #3 PC def. #2 Maine 2002: #1 UNH def. #4 UML, #3 Maine def. #2 BU 2003: #1 UNH def. #6 UMass, #5 BU def. #2 BC 2004: #2 Maine def. #8 BU, #3 UMass def. #4 UNH 2005: #1 BC def. #4 Maine, #3 UNH def. #2 BU 2006: #1 BU def. #4 UNH, #3 BC def. #2 Maine 2007: #1 UNH def. #4 UMass, #2 BC def. #3 BU 2008: #4 BC def. #1 UNH, #3 UVM def. #2 BU 2009: #1 BU def. #6 BC, #5 UML def. #2 NU 2010: #2 BC def. #8 UVM, #4 Maine def. #3 BU 2011: #1 BC def. #6 NU, #4 Merrimack def. #2 UNH 2012: #1 BC def. #7 PC, #4 Maine def. #3 BU 2013: #1 UML def. #4 PC, #3 BU def. #2 BC 2014: #2 UML def. #8 ND, #4 UNH def. #3 PC 2015: #4 UML def. #7 UVM, #1 BU def. #8 UNH 2016: #6 NU def. #1 BC, #4 UML def. #2 PC 2017: #1 UML def. #4 ND, #3 BC def. #2 BU 2018: #4 BU def. #1 BC, #3 PC def. #2 NU 2019: #7 BC def. #1 UMA, #3 NU def. #5 BU 2020: No Tournament Held (COVID-19 Pandemic) 1 vs 4: 14 times (No. 1 seed leads 10-4 - last in 2018) 1 vs. 5: 5 times (No. 1 leads 5-0 - last in 2001) 1 vs. 6: 8 times (No. 1 leads 7-1 - last in 2012) 1 vs. 7: 1 time (No. 1 leads 1-0 - last in 2012) 1 vs. 8: 2 times (Tied 1-1 - last in 2019) 2 vs. 3: 19 times (No. 3 leads 13-6 - last in 2018) 2 vs. 4: 3 times (No. 2 leads 2-1 - last in 2011) 2 vs. 5: 4 times (Tied 2-2 - last in 2009) 2 vs. 8: 5 times (No. 2 leads 5-0 - last in 2014) 3 vs. 4: 5 times (No. 3 leads 3-2 - last in 2014) 3 vs. 5: 1 time (No. 3 leads 1-0 - last in 2019) 4 vs. 7: 1 time (No. 4 seed leads 1-0 - last in 2015) 5 vs. 6: 1 time (No. 6 leads 1-0 - last in 1998)

Appearances in semifinals

No. 1: 30 - last in 2019 - 23-7 record (plus one victory for Maine in 1988) No. 2: 32 - last in 2018 - 16-16 record)

(plus one loss for NU in 1988)

No. 3: 25 - last in 2019 - 16-9 record

No. 4: 24 - last in 2017 - 10-14 record

(plus one victory for Lowell in 1988)

No. 5: 11 - last in 2019 - 2-9 record

No. 6: 9 - last in 2016 - 3-6 record (plus one loss for PC in 1988)

No. 7: 3 - last in 2019 - 1-2 record

No. 8: 6 - last in 2014 - 0-6 record

Championship Game:

1985: #3 PC def. #1 BC 1986: #2 BU def. #1 BC 1987: #1 BC def. #3 Maine 1988: #2 NU def. #1 Maine 1989: #2 Maine def. #1 BC 1990: #1 BC def. #2 Maine 1991: #3 BU def. #2 Maine 1992: #1 Maine def. #2 UNH

1993: #1 Maine def. #2 BU 1994: #1 BU def. #2 UML

1995: #2 BU def. #6 PC

1996: #4 PC def. #3 Maine

1997: #1 BU def. #2 UNH 1998: #2 BC def. #6 Maine

1999: #3 BC def. #1 UNH

2000: #4 Maine def. #3 BC

2001: #1 BC def. #3 PC

2002: #1 UNH def. #3 Maine

2003: #1 UNH def. #5 BU

2004: #2 Maine def. #3 UMass

2005: #1 BC def. #3 UNH

2006: #1 BU def. #3 BC

2007: #2 BC def. #1 UNH

2008: #4 BC def. #3 UVM

2009: #1 BU def. #5 UML

2010: #2 BC def. #4 Maine

2011: #1 BC def. #4 Merrimack

2012: #1 BC def. #4 Maine

2013: #1 UML def. #3 BU

2014: #2 UML def. #4 UNH

2015: #1 BU def. #4 UML

2016: #6 NU def. #4 UML

2017: #1 UML def. #3 BC

2018: #4 BU def. #3 PC

2019: #3 NU def. #7 BC

2020: No Tournament Held (COVID-19 Pandemic)

1 vs 2: 9 times (No. 1 leads 5-4 - last in 2007)

1 vs. 3: 9 times (No. 1 leads 7-2 - last in 2017)

1 vs. 4: 3 times (No. 1 leads 3-0 - last in 2015)

1 vs. 5: 2 times (No. 1 leads 2-0 - last in 2009)

2 vs. 3: 2 times (Tied 1-1 - last in 2004)

2 vs. 4: 2 times (No. 2 leads 2-0 - last in 2014)

2 vs. 6: 2 times (No. 2 leads 2-0 - last in 1998)

3 vs. 4: 4 times (No. 4 leads 4-0 - last in 2018)

3 vs. 7: 1 time (No. 3 leads 1-0 - last in 2019)

4 vs. 6: 1 time (No. 6 leads 1-0 - last in 2016)

Championships:

No. 1 seed: 17 titles - last in 2017 No. 2 seed: 9 titles - last in 2014 No. 3 seed: 4 titles - last in 2019 No. 4 seed: 4 titles - last in 2018 No. 6 seed: 1 title - last in 2016

Appearances in Championship Game:

No. 1 seed: 23 - last in 2017 - 17-6 record No. 2 seed: 15 - last in 2014 - 9-6 record No. 3 seed: 16 - last in 2019 - 4-12 record No. 4 seed: 10 - last in 2018 - 4-6 record No. 5 seed: 2 - last in 2009 - 0-2 record No. 6 seed: 3 - last in 2016 -1-2 record No. 7 seed: 1 - last in 2019 - 0-1 record

BOSTON COLLEGE (73-34-2)

Opening Round (0-1)

Year	Game	Result	Site
1995	#8 Boston College 4, #9 Massachusetts 5	L	BC

Quarterfinals (44-19-1) 30 Appearances

	rfinals (44-19-1) 30 Appearances	5 "	0::
<u>Year</u>	Game	Result	Site
1988	#5 Boston College 3, #4 Lowell 3 (Gm1)	T	UML
1988	#5 Boston College 2, #4 Lowell 5 (Gm2)	L W	UML
1990	#1 Boston College 3, #8 Merrimack 1 (Gm1) #1 Boston College 3, #8 Merrimack 6 (Gm2)		BC
1990 1990	#1 Boston College 3, #8 Merrimack 6 (Gm2) #1 Boston College 8, #8 Merrimack 5 (Gm3)	L W	BC BC
1990	#1 Boston College 5, #8 Northeastern 6	L VV	BC
1992	#5 Boston College 5, #4 Boston University 2	W	BU
1993	#7 Boston College 2, #2 Boston University 2		BU
1993	#7 Boston College 1, #2 Boston University 5 (Gm	,	BU
1994	#6 Boston College 1, #3 New Hampshire 4 (Gm1	,	UNH
1994	#6 Boston College 5, #3 UNH 6 (2OT) (Gm2)	Ĺ	UNH
1996	#5 Boston College 2, #4 Providence 5 (Gm1)	Ĺ	PC
1996	#5 Boston College 2, #4 Providence 4 (Gm2)	L	PC
1997	#5 Boston College 7, #4 Merrimack 6 (Gm1)	W	BC
1997	#5 Boston College 5, #4 Merrimack 3 (Gm2)	W	BC
1998	#2 Boston College 4, #7 Providence 3 (Gm1)	W	BC
1998	#2 Boston College 6, #7 Providence 3 (Gm2)	W	BC
1999	#3 Boston College 5, #6 UMass Lowell 0 (Gm1)	W	BC
1999	#3 Boston College 5, #6 UMass Lowell 4 (Gm2)	W	BC
2000	#3 Boston College 8, #6 Northeastern 4 (Gm1)	W	BC
2000	#3 Boston College 3, #6 Northeastern 2 (Gm2)	W	BC
2001	#1 Boston College 1, #8 Merrimack 0 (Gm1)	W	ВС
2001	#1 Boston College 5, #8 Merrimack 1 (Gm2)	W	BC
2002	#6 Boston College 3, #3 Maine 7 (Gm1)	L	ME
2002	#6 Boston College 2, #3 Maine 4 (Gm2)	L	ME
2003	#2 Boston College 4, #7 Merrimack 1 (Gm1)	W W	BC BC
2003 2004	#2 Boston College 2, #7 Merrimack 1 (Gm2) #1 Boston College 2, #8 Boston University 3 (Gm		BC
2004	#1 Boston College 2, #8 Boston University 3 (Gir #1 Boston College 4, #8 Boston University 0 (Gir	,	BC
2004	#1 Boston College 2, #8 Boston University 4 (Gm	,	BC
2005	#1 Boston College 3, #8 Massachusetts 2 (OT) (Gr	,	BC
2005	#1 Boston College 5, #8 Massachusetts 1 (Gm2)	,	BC
2006	#3 Boston College 3, #6 Vermont 2 (OT) (Gm1)	W	BC
2006	#3 Boston College 6, #6 Vermont 2 (Gm2)	W	ВС
2007	#2 Boston College 3, #7 Northeastern 0 (Gm1)	W	BC
2007	#2 Boston College 7, #7 Northeastern 1 (Gm2)	W	BC
2008	#4 Boston College 5, #5 Providence 1 (Gm1)	W	BC
2008	#4 Boston College 5, #5 Providence 1 (Gm2)	W	BC
2009	#6 Boston College 5, #3 New Hampshire 3	W	UNH
2009	#6 Boston College 1, #3 New Hampshire 0	W	UNH
2010	#2 Boston College 6, #7 Massachusetts 5	W	BC
2010	#2 Boston College 5, #7 Massachusetts 2	W	BC
2011	#1 Boston College 4, #8 Massachusetts 1	W	BC
2011	#1 Boston College 4, #8 Massachusetts 2	W	BC
2012	#1 Boston College 2, #8 Massachusetts 1 #1 Boston College 3, #8 Massachusetts 2	W W	BC
2012 2013	#2 Boston College 4, #7 Vermont 2	W	BC BC
2013	#2 Boston College 4, #7 Vermont 1	W	BC
2014	#1 Boston College 2, #8 Notre Dame 7	L	BC
2014	#1 Boston College 4, #8 Notre Dame 2	w	BC
2014	#1 Boston College 2, #8 Notre Dame 4	Ľ	BC
2015	#3 Boston College 4, #7 Vermont 2	w	BC
2015	#3 Boston College 1, #7 Vermont 3	L	ВС
2015	#3 Boston College 0, #7 Vermont 1	L	ВС
2016	#1 Boston College 3, #9 Vermont 0	W	BC
2016	#1 Boston College 2, #9 Vermont 4	L	BC
2016	#1 Boston College 4, #9 Vermont 3 (OT)	W	BC
2017	#3 Boston College 7, #6 Vermont 0	W	BC
2017	#3 Boston College 7, #6 Vermont 4	W	BC
2018	#1 Boston College 1, #10 Merrimack 0	W	BC
2018	#1 Boston College 4, #10 Merrimack 3 (OT)	W	ВС
2019	#7 Boston College 4, #2 Providence 5 (OT)	L	PC
2019	#7 Boston College 4, #2 Providence 3 (OT)	W	PC
2019	#7 Boston College 2, #2 Providence 1	W	PC

Boston College (cont.)

Semifinals (18-7) 25 Appearances

Result	Site
W	PCC
W	PCC
W	BG
W	BC
W	BC
L	BG
L	FC
W	FC
T) L	FC
W	TD
W	TD
W	TD
) W	TD
L	TD
W	TD
W	TD
W	TD
L	TD
L	TD
W	TD
) L	TD
W	TD
	W W W W W L L W W W L L W L L W L L W L

Championship Game (11-7) 18 Appearances

Citatiip	nonsing dame (11-7) to Appearances		
<u>Year</u>	Game	Result	Site
1985	#1 Boston College 1, #3 Providence 2 (OT)	L	PCC
1986	#1 Boston College 4, #2 Boston University 9	L	PCC
1987	#1 Boston College 4, #3 Maine 2	W	BG
1989	#1 Boston College 4, #2 Maine 5	L	BC
1990	#1 Boston College 4, #2 Maine 3	W	BC
1998	#2 Boston College 3, #6 Maine 2	W	FC
1999	#3 Boston College 5, #1 New Hampshire 4 (OT)	W	FC
2000	#3 Boston College 1, #4 Maine 2	L	FC
2001	#1 Boston College 5, #3 Providence 3	W	FC
2005	#1 Boston College 3, #3 New Hampshire 1	W	TD
2006	#3 Boston College 1, #1 Boston University 2 (OT)	L	TD
2007	#2 Boston College 5, #1 New Hampshire 2	W	TD
2008	#4 Boston College 4, #3 Vermont 0	W	TD
2010	#2 Boston College 7, #4 Maine 6 (OT)	W	TD
2011	#1 Boston College 5, #4 Merrimack 3	W	TD
2012	#1 Boston College 4, #4 Maine 1	W	TD
2017	#3 Boston College 3, #1 UMass Lowell 4	L	TD
2019	#7 Boston College 2, #3 Northeastern 3	L	TD

Consolation Game (0-0-1)

Year	Game	Result	Site
1997	#5 Boston College 2, #6 UMass Lowell 2 (OT)	Т	FC

BOSTON UNIVERSITY (76-41-1)

Opening Round (2-1) 2 Appearances

<u>Year</u>	Game	Result	Site
2014	#9 Boston University 2, #8 Notre Dame 3	L	ND
2016	#5 Boston University 2, #12 Massachusetts 1 (OT) W	BU
2016	#5 Boston University 5, #12 Massachusetts 4	W	BU

Quarte Year	rfinals (51-24-1) 32 Appearances Game	Result	Site
1985	#2 Boston University 7, #7 Maine 4 (Gm1)	W	BU
1985	#2 Boston University 4, #7 Maine 2 (Gm2)	W	BU
1986	#2 Boston University 1, #7 New Hampshire 1 (Gm	1) T	BU
1986	#2 Boston University 4, #7 New Hampshire 3 (Gm	2)W	BU
1987	#4 Boston University 2, #5 Northeastern 3	L	BU
1988	#3 Boston University 2, #6 Providence 3 (Gm1)	L	BU
1988	#3 Boston University 4, #6 Providence 6 (Gm2)	L	BU
1989	#5 Boston University 2, #4 Providence 3	L	PC
1990	#3 Boston University 3, #6 Northeastern 4 (Gm1)	L	BU
1990	#3 Boston University 5, #6 Northeastern 2 (Gm2)	W	BU
1990	#3 Boston University 5, #6 Northeastern 3 (Gm3)	W	BU
1991 1992	#3 Boston University 7, #6 Merrimack 1	W L	BU BU
1992	#4 Boston University 2, #5 Boston College 5 #2 Boston University 6, #7 Boston College 2 (Gm1		BU
1993	#2 Boston University 5, #7 Boston College 1 (Gm2	,	BU
1994	#1 Boston University 8, #8 Maine 5 (Gm1)	W	BU
1994	#1 Boston University 4, #8 Maine 3 (Gm2)	W	BU
1995	#2 Boston University 4, #7 Merrimack 3	W	BU
1996	#1 Boston University 5, #8 Massachusetts 2 (Gm1) W	BU
1996	#1 Boston University 14, #8 Massachusetts 1 (Gm	2)W	BU
1997	#1 Boston University 6, #8 Northeastern 2 (Gm1)	W	BU
1997	#1 Boston University 7, #8 Northeastern 1 (Gm2)	W	BU
1998	#1 Boston University 1, #8 Merrimack 4 (Gm1)	L	BU
1998	#1 Boston University 6, #8 Merrimack 5 (Gm2)	W	BU
1998	#1 Boston University 4, #8 Merrimack 5 (Gm3)	L	BU
1999	#5 Boston University 2, #4 Providence 8 (Gm1)	L	PC
1999	#5 Boston University 8, #4 Providence 2 (Gm2)	W	PC PC
1999 2000	#5 Boston University 1, #4 Providence 5 (Gm3) #1 Boston University 4, #8 Massachusetts 2 (Gm1)	L) W	BU
2000	#1 Boston University 5, #8 Massachusetts 2 (Gm2	,	BU
2001	#6 Boston University 3, #3 Providence 6 (Gm1)	, vv L	PC
2001	#6 Boston University 2, #3 Providence 1 (Gm2)	w	PC
2001	#6 Boston University 3, #3 Providence 4 2OT (Gm		PC
2002	#2 Boston University 3, #7 Providence 2 (Gm1)	W	BU
2002	#2 Boston University 4, #7 Providence 2 (Gm2)	W	BU
2003	#5 Boston University 5, #4 Providence 4 OT	W	PC
2003	#5 Boston University 7, #4 Providence 1	W	PC
2004	#8 Boston University 3, #1 Boston College 2	W	ВС
2004	#8 Boston University 0, #1 Boston College 4	L	BC
2004	#8 Boston University 4, #1 Boston College 2	W	BC
2005	#2 Boston University 1, #7 Providence 4	L W	BU
2005 2005	#2 Boston University 2, #7 Providence 0 #2 Boston University 2, #7 Providence 0	W	BU BU
2005	#1 Boston University 4, #8 Massachusetts 1	W	BU
2006	#1 Boston University 4, #8 Massachusetts 1	W	BU
2007	#3 Boston University 2, #6 Vermont 3	Ľ	BU
2007	#3 Boston University 2, #6 Vermont 0	w	BU
2007	#3 Boston University 3, #6 Vermont 2 OT	W	BU
2008	#2 Boston University 5, #7 UMass Lowell 3	W	BU
2008	#2 Boston University 1, #7 UMass Lowell 4	L	BU
2008	#2 Boston University 4, #7 UMass Lowell 2	W	BU
2009	#1 Boston University 2, #8 Maine 1	W	BU
2009	#1 Boston University 3, #8 Maine 6	L	BU
2009	#1 Boston University 6, #8 Maine 2	W	BU
2010	#3 Boston University 3, #6 Merrimack 2	W	BU
2010	#3 Boston University 2, #6 Merrimack 3 OT	L W	BU
2010	#3 Boston University 3, #6 Merrimack 0 #3 Boston University 2, #6 Northeastern 4	vv L	BU BU
2011 2011	#3 Boston University 5, #6 Northeastern 2	W	BU
2011	#3 Boston University 4, #6 Northeastern 5	L	BU
2012	#3 Boston University 2, #6 New Hampshire 3 2OT	Ĺ	BU
2012	#3 Boston University 4, #6 New Hampshire 2	w	BU
2012	#3 Boston University 5, #6 New Hampshire 4 2OT	W	BU
2013	#3 Boston University 3, #6 Merrimack 0	W	BU
2013	#3 Boston University 5, #6 Merrimack 3	W	BU
2015	#1 Boston University 6, #11 Merrimack 2	W	BU
2015	#1 Boston University 4, #11 Merrimack 0	W	BU

Boston University (cont.)

Quarterfinals (cont.)

<u>Year</u>	Game	Result	Site
2016	#5 Boston University 2, #4 UMass Lowell 3	L	UML
2016	#5 Boston University 0, #4 UMass Lowell 5	L	UML
2017	#2 Boston University 3, #8 Northeastern 2 (OT)	W	BU
2017	#2 Boston University 3, #8 Northeastern 2	W	BU
2018	#4 Boston University 5, #5 UConn 3 (OT)	W	BU
2018	#4 Boston University 2, #5 UConn 1	W	BU
2019	#5 Boston University 3, #4 UMass Lowell 0	W	UML
2019	#5 Boston University 4, #4 UMass Lowell 6	L	UML
2019	#5 Boston University 4, #4 UMass Lowell 1	W	UML

Semifinals (12-13) 25 Appearances

•••••	(:= : :) == : :pp=:::::::::::::::::::::		
Year	Game	Result	Site
1985	#2 Boston University 2, #3 Providence 5	L	PCC
1986	#2 Boston University 3, #4 Providence 2	W	PCC
1990	#3 Boston University 1, #2 Maine 3	L	ME
1991	#3 Boston University 7, #4 Providence 5	W	BG
1993	#2 Boston University 2, #3 New Hampshire 0	W	BG
1994	#1 Boston University 5, #4 Northeastern 2	W	BG
1995	#2 Boston University 4, #5 UMass Lowell 2	W	BG
1996	#1 Boston University 4, #4 Providence 5	L	FC
1997	#1 Boston University 3, #6 UMass Lowell 2	W	FC
2000	#1 Boston University 2, #4 Maine 4	L	FC
2002	#2 Boston University 3, #3 Maine 4	L	FC
2003	#5 Boston University 6, #2 Boston College 5 (2OT) W	FC
2004	#8 Boston University 0, #2 Maine 1	L	FC
2005	#2 Boston University 2, #3 New Hampshire 5	L	TD
2006	#1 Boston University 9, #4 New Hampshire 2	W	TD
2007	#3 Boston University 2, #2 Boston College 6	L	TD
2008	#2 Boston University 1, #3 Vermont 3	L	TD
2009	#1 Boston University 3, #6 Boston College 2	W	TD
2010	#3 Boston University 2, #4 Maine 5	L	TD
2012	#3 Boston University 3, #4 Maine 5	L	TD
2013	#3 Boston University 6, #2 Boston College 3	W	TD
2015	#1 Boston University 4, #8 New Hampshire 1	W	TD
2017	#2 Boston University 2, #3 Boston College 3	L	TD
2018	#4 Boston University 4, #1 Boston College 3 (OT)	W	TD
2019	#5 Boston University 1, #3 Northeastern 2 (OT)	L	TD

Championship Game (9-3) 12 Appearances

Year	Game	Result	Site
1986	#2 Boston University 9, #1 Boston College 4	W	PCC
1991	#3 Boston University 4, #2 Maine 3 (OT)	W	BG
1993	#2 Boston University 2, #1 Maine 5	L	BG
1994	#1 Boston University 3, #2 UMass Lowell 2	W	BG
1995	#2 Boston University 3, #6 Providence 2	W	BG
1997	#1 Boston University 4, #2 New Hampshire 2	W	FC
2003	#5 Boston University 0, #1 New Hampshire 1 OT	L	FC
2006	#1 Boston University 2, #3 Boston College 1 (OT)	W	TD
2009	#1 Boston University 1, #5 UMass Lowell 0	W	TD
2013	#3 Boston University 0, #1 UMass Lowell 1	L	TD
2015	#1 Boston University 5, #4 UMass Lowell 3	W	TD
2018	#4 Boston University 2, #3 Providence 0	W	TD

Consolation Game (2-0)

Year	Game	Result	Site
1985	#2 Boston University 6, #5 Lowell 4	W	PCC
1996	#1 Boston University 7, #2 UMass Lowell 3	W	FC

UNIVERSITY OF CONNECTICUT (0-8-0)

Opening Round (0-6) 3 Appearances

<u>Year</u>	Game	Result	Site
2015	#9 UConn 2, #8 New Hampshire 5	L	UNH
2015	#9 UConn 0, #8 New Hampshire 2	L	UNH
2016	#8 UConn 1, #9 Vermont 2	L	UConn
2016	#8 UConn 3, #9 Vermont 4	L	UConn
2017	#9 UConn 1, #8 Northeastern 3	L	NU
2017	#9 UConn 2, #8 Northeastern 6	L	NU

Quarterfinals (0-2) 1 Appearance

<u>rear</u>	Game	Hesuit	Site
2018	#5 UConn 4, #4 Boston University 5 (OT)	L	BU
2018	#5 UConn 1, #4 Boston University 2	L	BU

UNIVERSITY OF MAINE (56-42-0)

1998

1999

1999 2000

2000

2001

2001

2002

2002

2003

2003

2004

2004

2005 2005

2006

2006

2007

2007

2009

2009

2009

2010 2010

2010

2011

2011

2012

2012

2012

2013

2013

2014

2014

2018

2018

(00 12 0)					
Opening Round (4-6) 5 Appearances					
Year	Game	Result	Site		
2014	#6 Maine 2, #11 Merrimack 0	W	ME		
2015	#10 Maine 2, #7 Vermont 4	L	UVM		
2015	#10 Maine 4, #7 Vermont 2	W	UVM		
2015	#10 Maine 2, #7 Vermont 3 (OT)	L	UVM		
2016	#11 Maine 2, #6 Northeastern 3 (OT)	L	NU		
2016	#11 Maine 3, #6 Northeastern 4 (OT)	L	NU		
2017	#11 Maine 0, #6 Vermont 5	L	UVM		
2017	#11 Maine 1, #6 Vermont 5	L	UVM		
2018	#6 Maine 4, #11 New Hampshire 1	W	ME		
2018	#6 Maine 3, #11 New Hampshire 2	W	ME		
	erfinals (31-22) 26 Appearances				
<u>Year</u>	Game	<u>Result</u>	<u>Site</u>		
1985	#7 Maine 4, #2 Boston University 7 (Gm1)	L	BU		
1985	#7 Maine 2, #2 Boston University 4 (Gm2)	L	BU		
1986	#5 Maine 4, #4 Providence 5 (Gm1)	L	PC		
1986	#5 Maine 2, #4 Providence 5 (Gm2)	L	PC		
1987	#3 Maine 5, #6 Providence 2	W	ME		
1990	#2 Maine 7, #7 Lowell 3 (Gm1)	W	ME		
1990	#2 Maine 16, #7 Lowell 0 (Gm2)	W	ME		
1991	#2 Maine 5, #7 Lowell 3	W	ME		
1992	#1 Maine 7, #7 Merrimack 0	W	ME		
1993	#1 Maine 6, #8 Northeastern 1	W	ME		
1993	#1 Maine 9, #8 Northeastern 5	W	ME		
1994	#8 Maine 5, #1 Boston University 8 (Gm1)	L	BU		
1994	#8 Maine 3, #1 Boston University 4 (Gm2)	L	BU		
1995	#1 Maine 7, #9 Massachusetts 4	W	ME		
1996	#3 Maine 4, #6 New Hampshire 2	W	ME		
1996	#3 Maine 8, #6 New Hampshire 4	W	ME		
1998	#6 Maine 3, #3 New Hampshire 2 (2OT)	W	UNH		

#6 Maine 5, #3 New Hampshire 3

#4 Maine 5, #5 Providence 4 (OT)

#2 Maine 3, #7 Massachusetts 1 #2 Maine 5, #7 Massachusetts 2

#4 Maine 5, #5 Providence 3

#2 Maine 2, #7 Northeastern 1

#2 Maine 6, #7 Northeastern 3

#3 Maine 7, #6 Boston College 3

#3 Maine 4, #6 Boston College 2

#3 Maine 3, #6 Massachusetts 5

#3 Maine 2, #6 Massachusetts 4

#4 Maine 7, #5 UMass Lowell 2

#4 Maine 5, #5 UMass Lowell 1

#2 Maine 4, #7 UMass Lowell 3

#5 Maine 2, #4 Massachusetts 3

#5 Maine 2, #4 Massachusetts 5

#8 Maine 1, #1 Boston University 2

#8 Maine 6, #1 Boston University 3

#8 Maine 2, #1 Boston University 6

#4 Maine 3, #5 UMass Lowell 2 (OT)

#4 Maine 1, #5 UMass Lowell 2

#4 Maine 2, #5 UMass Lowell 0

#5 Maine 4, #4 Merrimack 5

#5 Maine 2, #4 Merrimack 6

#4 Maine 2, #5 Merrimack 1

#4 Maine 2, #5 Merrimack 5

#4 Maine 2, #5 Merrimack 1

#6 Maine 1, #3 Providence 3

#6 Maine 2, #3 Providence 4

#6 Maine 3, #3 Providence 4

#6 Maine 2, #3 Providence 3

#8 Maine 1, #1 UMass Lowell 4

#8 Maine 1, #1 UMass Lowell 2 (OT)

#2 Maine 4, #7 UMass Lowell 3 (OT)

#2 Maine 2, #7 Merrimack 1

#2 Maine 3, #7 Merrimack 2

Maine (cont.)

UNH

ME

UM

UM

BU

BU

BU

ME

ME

ME

MC

MC

ME

ME

ME

UML

UML

PC

PC PC

PC

Consolation Game (1-0)

#1 Maine 6, #5 UMass Lowell 0

Game

1995

W

W

W

W

W

W

L

L

W

W

W

W

W

W

L

L

W

L

W

W

L

W

W

L

L

L

<u>Year</u>	Game	Result	Site
1987	#3 Maine 5, #2 Lowell 4	W	BG
1988	#1 Maine 6, #6 Providence 5 (Gm1)	W	ME
1988	#1 Maine 11, #6 Providence 2 (Gm2)	W	ME
1989	#2 Maine 3, #3 Northeastern 2 (OT)	W	BC
1990	#2 Maine 3, #3 Boston University 1	W	ME
1991	#2 Maine 4, #8 Northeastern 3 (OT)	W	BG
1992	#1 Maine 7, #5 Boston College 3	W	BG
1993	#1 Maine 7, #4 Lowell 5	W	BG
1995	#1 Maine 3, #6 Providence 7	L	BG
1996	#3 Maine 5, #2 UMass Lowell 2	W	FC
1998	#6 Maine 6, #5 UMass Lowell 2	W	FC
1999	#2 Maine 2, #3 Boston College 3	L	FC
2000	#4 Maine 4, #1 Boston University 2	W	FC
2001	#2 Maine 3, #3 Providence 4	L	FC
2002	#3 Maine 4, #2 Boston University 3	W	FC
2004	#2 Maine 1, #8 Boston University 0	W	FC
2005	#4 Maine 1, #1 Boston College 2 (2OT)	L	TD
2006	#2 Maine 1, #3 Boston College 4	L	TD
2010	#4 Maine 5, #3 Boston University 2	W	TD
2012	#4 Maine 5, #3 Boston University 3	W	TD
	pionship Game (5-9) 14 Appearances		0
<u>Year</u>	Game	Result	Site
	#3 Maine 2, #1 Boston College 4	L	BG
1987	". N		
1988	#1 Maine 3, #2 Northeastern 4	L	BG
1988 1989	#2 Maine 5, #1 Boston College 4	L W	BG BC
1988 1989 1990	#2 Maine 5, #1 Boston College 4 #2 Maine 3, #1 Boston College 4	L W L	BG BC BC
1988 1989 1990 1991	#2 Maine 5, #1 Boston College 4 #2 Maine 3, #1 Boston College 4 #2 Maine 3, #3 Boston University 4 (OT)	L W L L	BG BC BC BG
1988 1989 1990 1991 1992	#2 Maine 5, #1 Boston College 4 #2 Maine 3, #1 Boston College 4 #2 Maine 3, #3 Boston University 4 (OT) #1 Maine 4, #2 New Hampshire 1	L W L L	BG BC BC BG BG
1988 1989 1990 1991 1992 1993	#2 Maine 5, #1 Boston College 4 #2 Maine 3, #1 Boston College 4 #2 Maine 3, #3 Boston University 4 (OT) #1 Maine 4, #2 New Hampshire 1 #1 Maine 5, #2 Boston University 2	L W L W W	BG BC BC BG BG
1988 1989 1990 1991 1992 1993 1996	#2 Maine 5, #1 Boston College 4 #2 Maine 3, #1 Boston College 4 #2 Maine 3, #3 Boston University 4 (OT) #1 Maine 4, #2 New Hampshire 1 #1 Maine 5, #2 Boston University 2 #3 Maine 2, #4 Providence 3	L W L W W	BG BC BG BG BG FC
1988 1989 1990 1991 1992 1993 1996 1998	#2 Maine 5, #1 Boston College 4 #2 Maine 3, #1 Boston College 4 #2 Maine 3, #3 Boston University 4 (OT) #1 Maine 4, #2 New Hampshire 1 #1 Maine 5, #2 Boston University 2 #3 Maine 2, #4 Providence 3 #6 Maine 2, #2 Boston College 3	L W L W W L	BG BC BG BG FC FC
1988 1989 1990 1991 1992 1993 1996 1998 2000	#2 Maine 5, #1 Boston College 4 #2 Maine 3, #1 Boston College 4 #2 Maine 3, #3 Boston University 4 (OT) #1 Maine 4, #2 New Hampshire 1 #1 Maine 5, #2 Boston University 2 #3 Maine 2, #4 Providence 3 #6 Maine 2, #2 Boston College 3 #4 Maine 2, #3 Boston College 1	L W L W W L L	BG BC BG BG FC FC
1988 1989 1990 1991 1992 1993 1996 1998 2000 2002	#2 Maine 5, #1 Boston College 4 #2 Maine 3, #1 Boston College 4 #2 Maine 3, #3 Boston University 4 (OT) #1 Maine 4, #2 New Hampshire 1 #1 Maine 5, #2 Boston University 2 #3 Maine 2, #4 Providence 3 #6 Maine 2, #2 Boston College 3 #4 Maine 2, #3 Boston College 1 #3 Maine 1, #1 New Hampshire 3	L W L W W L L	BG BC BG BG FC FC FC
1988 1989 1990 1991 1992 1993 1996 1998 2000 2002 2004	#2 Maine 5, #1 Boston College 4 #2 Maine 3, #1 Boston College 4 #2 Maine 3, #3 Boston University 4 (OT) #1 Maine 4, #2 New Hampshire 1 #1 Maine 5, #2 Boston University 2 #3 Maine 2, #4 Providence 3 #6 Maine 2, #2 Boston College 3 #4 Maine 2, #3 Boston College 1 #3 Maine 1, #1 New Hampshire 3 #2 Maine 2, #3 Massachusetts 1 (3OT)	L W L W W L W L	BG BC BG BG FC FC FC FC
1988 1989 1990 1991 1992 1993 1996 1998 2000 2002	#2 Maine 5, #1 Boston College 4 #2 Maine 3, #1 Boston College 4 #2 Maine 3, #3 Boston University 4 (OT) #1 Maine 4, #2 New Hampshire 1 #1 Maine 5, #2 Boston University 2 #3 Maine 2, #4 Providence 3 #6 Maine 2, #2 Boston College 3 #4 Maine 2, #3 Boston College 1 #3 Maine 1, #1 New Hampshire 3	L W L W W L L	BG BC BG BG FC FC FC

Result

Site

BG

UNIVERSITY OF MASSACHUSETTS (14-37-0)

Opening Round (3-8) 6 Appearances

Year	Game	Result	Site
1995	#9 Massachusetts 5, #8 Boston College 4	W	BC
2014	#10 Massachusetts 1, #7 Vermont 2	L	UVM
2015	#12 Massachusetts 4, #5 Notre Dame 3 (5OT)	W	ND
2015	#12 Massachusetts 3, #5 Notre Dame 5	L	ND
2015	#12 Massachusetts 0, #5 Notre Dame 7	L	ND
2016	#12 Massachusetts 1, #5 Boston University 2 (OT) L	BU
2016	#12 Massachusetts 4, #5 Boston University 5	L	BU
2017	#12 Massachusetts 0, #5 Providence 3	L	PC
2017	#12 Massachusetts 1, #5 Providence 5	L	PC
2018	#8 Massachusetts 3, #9 Vermont 2 (OT)	W	MA
2018	#8 Massachusetts 3, #9 Vermont 4 (OT)	L	MA
2016	#8 Massachusetts 5, #9 Vermont 1 (OT)	W	MA

Quarterfinals (9-25) 17 Appearances

Guarte	illiais (5-25) 17 Appearances		
<u>Year</u>	Game	Result	Site
1995	#9 Massachusetts 4, #1 Maine 7	L	ME
1996	#8 Massachusetts 2, #1 Boston University 5 (Gm		BU
1996	#8 Massachusetts 1, #1 Boston University 14 (Gr		BU
1997	#7 Massachusetts 1, #2 New Hampshire 5 (Gm1)		UNH
1997	#7 Massachusetts 2, #2 New Hampshire 8 (Gm2)) L	UNH
1999	#7 Massachusetts 1, #2 Maine 3 (Gm1)	L	ME
1999	#7 Massachusetts 2, #2 Maine 5 (Gm2)	L	ME
2000	#8 Massachusetts 2, #1 Boston University 4	L	BU
2000	#8 Massachusetts 2, #1 Boston University 5	L	BU
2003	#6 Massachusetts 5, #3 Maine 3	W	ME
2003	#6 Massachusetts 4, #3 Maine 2	W	ME
2004	#3 Massachusetts 6, #6 UMass Lowell 3	W	UM
2004	#3 Massachusetts 3, #6 UMass Lowell 1	W	UM
2005	#8 Massachusetts 2, #1 Boston College 3 (OT)	L	BC
2005	#8 Massachusetts 1, #1 Boston College 5	L	BC
2006	#8 Massachusetts 1, #1 Boston University 4	L	BU
2006	#8 Massachusetts 1, #1 Boston University 4	L	BU
2007	#4 Massachusetts 3, #5 Maine 2	W	UM
2007	#4 Massachusetts 5, #5 Maine 2	W	UM
2008	#8 Massachusetts 1, #1 New Hampshire 4	L	UNH
2008	#8 Massachusetts 2, #1 New Hampshire 7	L	UNH
2009	#7 Massachusetts 2, #2 Northeastern 1	W	NU
2009	#7 Massachusetts 1, #2 Northeastern 4	L	NU
2009	#7 Massachusetts 2, #2 Northeastern 3 (OT)	L	NU
2010	#7 Massachusetts 5, #2 Boston College 6	L	BC
2010	#7 Massachusetts 2, #2 Boston College 5	L	BC
2011	#8 Massachusetts 1, #1 Boston College 4	L	BC
2011	#8 Massachusetts 2, #1 Boston College 4	L	BC
2012	#8 Massachusetts 1, #1 Boston College 2	L	BC
2012	#8 Massachusetts 2, #1 Boston College 3	L	BC
2018	#8 Massachusetts 2, #2 Northeastern 3	L	NU
2018	#8 Massachusetts 2, #2 Northeastern 7	L	NU
2019	#1 Massachusetts 5, #8 New Hampshire 4 (OT)	W	UMA
2019	#1 Massachusetts 6, #8 New Hampshire 0	W	UMA

Semifinals (1-3)

<u>Year</u>	Game	Result	Site
2003	#6 Massachusetts 4, #1 New Hampshire 5	L	FC
2004	#3 Massachusetts 5, #4 New Hampshire 2	W	FC
2007	#4 Massachusetts 2, #1 New Hampshire 3 (2OT)	L	TD
2019	#1 Massachusetts 0, #7 Boston College 3	L	TD

Championship Game (0-1)

<u>Year</u>	Game	Result	Site
2004	#3 Massachusetts 1, #2 Maine 2 (3OT)	L	FC

UMASS LOWELL (46-50-3)

Opening Round (0-2-0) 1 Appearance

Year	Game	Result	Site
2018	#7 UMass Lowell 1, #10 Merrimack 2 (OT)	L	UML
2018	#7 UMass Lowell 2, #10 Merrimack 3 (OT)	L	UML

Quarte	rfinals (33-30-2) 30 Appearances		
Year	Game	Result	Site
1985	#5 Lowell 7, #4 New Hampshire 6 (Gm1)	W	UNH
1985	#5 Lowell 4, #4 New Hampshire 8 (Gm2)	L	UNH
1986	#6 Lowell 4, #3 Northeastern 2 (Gm1)	W	NU
1986	#6 Lowell 3, #3 Northeastern 4 (Gm2)	L	NU
1988	#4 Lowell 3, #5 Boston College 3 (Gm1)	Т	UML
1988	#4 Lowell 5, #5 Boston College 2 (Gm2)	W	UML
1990	#7 Lowell 3, #2 Maine 7 (Gm1)	L	ME
1990	#7 Lowell 0, #2 Maine 16 (Gm2)	L	ME
1991	#7 Lowell 3, #2 Maine 5	Ĺ	ME
1992	#6 UMass Lowell 0, #3 Providence 7	L	PC
1993	#4 UMass Lowell 7, #5 Providence 4 (Gm1)	W	UML
1993	#4 UMass Lowell 3, #5 Providence 3 (OT) (Gm2)	Т	UML
1994	#2 UMass Lowell 7, #7 Merrimack 1 (Gm1)	W	UML
1994	#2 UMass Lowell 3, #7 Merrimack 0 (Gm2)	W	UML
1995	#5 UMass Lowell 5, #4 Northeastern 2	W	NU
1996	#2 UMass Lowell 7, #7 Northeastern 3 (Gm1)	W	UML
1996	#2 UMass Lowell 4, #7 Northeastern 3 (Gm2)	W	UML
1997	#6 UMass Lowell 6, #3 Providence 2 (Gm1)	W	PC
1997	#6 UMass Lowell 6, #3 Providence 5 (Gm2)	W	PC
1998	#5 UMass Lowell 8, #4 Northeastern 2 (Gm1)	W	NU
1998	#5 UMass Lowell 2, #4 Northeastern 3 (Gm2)	L	NU
1998	#5 UMass Lowell 5, #4 Northeastern 1 (Gm3)	W	NU
1999	#6 UMass Lowell 0, #3 Boston College 5 (Gm1)	L	ВС
1999	#6 UMass Lowell 4, #3 Boston College 5 (Gm2)	L	BC
2001	#5 UMass Lowell 2, #4 New Hampshire 4	L	UNH
2001	#5 UMass Lowell 2, #4 New Hampshire 1	W	UNH
2001	#5 UMass Lowell 2, #4 New Hampshire 1	W	UNH
2002	#4 UMass Lowell 5, #5 Northeastern 2	W	UML
2002	#4 UMass Lowell 2, #5 Northeastern 4	L	UML
2002	#4 UMass Lowell 3, #5 Northeastern 1	W	UML
2003	#8 UMass Lowell 4, #1 New Hampshire 8	L	UNH
2003	#8 UMass Lowell 4, #1 New Hampshire 8	L	UNH
2004	#6 UMass Lowell 3, #3 Massachusetts 6	L	UM
2004	#6 UMass Lowell 1, #3 Massachusetts 3	L L	UM
2005 2005	#5 UMass Lowell 2, #4 Maine 7 #5 UMass Lowell 1, #4 Maine 5	L	ME ME
2006	#7 UMass Lowell 3, #2 Maine 4 (OT)	Ĺ	ME
2006	#7 UMass Lowell 3, #2 Maine 4	Ĺ	ME
2008	#7 UMass Lowell 3, #2 Boston University 5	Ĺ	BU
2008	#7 UMass Lowell 4, #2 Boston University 1	w	BU
2008	#7 UMass Lowell 2, #2 Boston University 4	L	BU
2009	#5 UMass Lowell 4, #4 Vermont 3 (OT)	W	UVM
2009	#5 UMass Lowell 4, #4 Vermont 2	W	UVM
2010	#5 UMass Lowell 2, #4 Maine 1	W	ME
2010	#5 UMass Lowell 0, #4 Maine 2	L	ME
2010	#5 UMass Lowell 2, #4 Maine 3 (OT)	L	ME
2012	#2 UMass Lowell 3, #7 Providence 5	L	UML
2012	#2 UMass Lowell 3, #7 Providence 2 (OT)	W	UML
2012	#2 UMass Lowell 0, #7 Providence 1	L	UML
2013	#1 UMass Lowell 4, #8 Maine 1	W	UML
2013	#1 UMass Lowell 2, #8 Maine 1 (OT)	W	UML
2014	#2 UMass Lowell 3, #7 Vermont 2	W	UML
2014	#2 UMass Lowell 2, #7 Vermont 3 (OT)	L	UML
2014	#2 UMass Lowell 2, #7 Vermont 1	W	UML
2015	#4 UMass Lowell 5, #5 Notre Dame 0	W	UML
2015	#4 UMass Lowell 2, #5 Notre Dame 4 #4 UMass Lowell 6, #5 Notre Dame 4	L W	UML
2015 2016	#4 UMass Lowell 3, #5 Boston University 2	W	UML UML
2016	#4 UMass Lowell 5, #5 Boston University 0	W	UML
2017	#1 UMass Lowell 1, #10 New Hampshire 3	L	UML
2017	#1 UMass Lowell 3, #10 New Hampshire 1	W	UML
2017	#1 UMass Lowell 8, #10 New Hampshire 2	W	UML
2019	#4 UMass Lowell 0, #5 Boston University 3	Ľ	UML
2019	#4 UMass Lowell 6, #5 Boston University 4	w	UML
2019	#4 UMass Lowell 1, #5 Boston University 4	L	UML

UMass Lowell (cont.)

Semifinals (8-11) 19 Appearances

Year	Game	Result	Site
1985	#5 Lowell 5, #1 Boston College 6	L	PCC
1986	#6 Lowell 2, #1 Boston College 5	L	PCC
1987	#2 Lowell 4, #3 Maine 5	L	BG
1988	#4 Lowell 1, #2 Northeastern 3 (Gm1)	L	BG
1988	#4 Lowell 2, #2 Northeastern 1 (Gm2)	W	BG
1993	#4 Lowell 5, #1 Maine 7	L	BG
1994	#2 UMass Lowell 4, #3 New Hampshire 2	W	BG
1995	#5 UMass Lowell 2, #2 Boston University 4	L	BG
1996	#2 UMass Lowell 2, #3 Maine 5	L	FC
1997	#6 UMass Lowell 2, #1 Boston University 3	L	FC
1998	#5 UMass Lowell 2, #6 Maine 6	L	FC
2001	#5 UMass Lowell 1, #1 Boston College 5	L	FC
2002	#4 UMass Lowell 3, #1 New Hampshire 4	L	FC
2009	#5 UMass Lowell 3, #2 Northeastern 2 (OT)	W	TD
2013	#1 UMass Lowell 2, #4 Providence 1	W	TD
2014	#2 UMass Lowell 4, #8 Notre Dame 0	W	TD
2015	#4 UMass Lowell 4, #7 Vermont 1	W	TD
2016	#4 UMass Lowell 2, #2 Providence 1 (3OT)	W	TD
2017	#1 UMass Lowell 5, #4 Notre Dame 1	W	TD

Championship Game (3-4) 7 Appearances

<u>Year</u>	Game	Result	Site
1994	#2 UMass Lowell 2, #1 Boston University 3	L	BG
2009	#5 UMass Lowell 0, #1 Boston University 1	L	TD
2013	#1 UMass Lowell 1, #3 Boston University 0	W	TD
2014	#2 UMass Lowell 4, #4 New Hampshire 0	W	TD
2015	#4 UMass Lowell 3, #1 Boston University 5	L	TD
2016	#4 UMass Lowell 1, #6 Northeastern 3	L	TD
2017	#1 UMass Lowell 4, #3 Boston College 3	W	TD

Consolation Game (2-3-1)

<u>Year</u>	Game	Result	Site
1985	#5 Lowell 4, #2 Boston University 6	L	PCC
1986	#6 Lowell 8, #4 Providence 5	W	PCC
1993	#4 UMass Lowell 5, #3 New Hampshire 4 (OT)	W	BG
1995	#5 UMass Lowell 0, #1 Maine 6	L	BG
1996	#2 UMass Lowell 3, #1 Boston University 7	L	FC
1997	#6 UMass Lowell 2, #5 Boston College 2	Т	FC

MERRIMACK COLLEGE (15-42-0)

Opening	Round ((7-4)	5 Δ	ppearances

<u>Year</u>	Game	Result	Site
2014	#11 Merrimack 0, #6 Maine 2	L	ME
2015	#11 Merrimack 3, #6 Northeastern 2 OT	W	NU
2015	#11 Merrimack 2, #6 Northeastern 1 OT	W	NU
2016	#7 Merrimack 1, #10 New Hampshire 3	L	MC
2016	#7 Merrimack 3, #10 New Hampshire 2 (OT)	W	MC
2016	#7 Merrimack 2, #10 New Hampshire 1	W	MC
2017	#7 Merrimack 4, #10 New Hampshire 0	W	MC
2017	#7 Merrimack 0, #10 New Hampshire 4	L	MC
2017	#7 Merrimack 2, #10 New Hampshire 5	L	MC
2018	#10 Merrimack 2, #7 UMass Lowell 1 (OT)	W	UML
2018	#10 Merrimack 3, #7 UMass Lowell 2 (OT)	W	UML

Quarterfinals (7-36) 21 Appearances				
<u>Year</u>	Game	Result	Site	
1990	#8 Merrimack 1, #1 Boston College 3 (Gm1)	L	BC	
1990	#8 Merrimack 6, #1 Boston College 3 (Gm2)	W	BC	
1990	#8 Merrimack 5, #1 Boston College 8 (Gm3)	L	BC	
1991	#6 Merrimack 1, #3 Boston University 7	L	BU	
1992	#8 Merrimack 0, #1 Maine 7	L	ME	
1993	#6 Merrimack 3, #3 New Hampshire 5 (Gm1)	L	UNH	
1993	#6 Merrimack 2, #3 New Hampshire 9 (Gm2)	L	UNH	
1994	#7 Merrimack 1, #2 UMass Lowell 7 (Gm1)	L	UML	
1994	#7 Merrimack 0, #2 UMass Lowell 3 (Gm2)	L	UML	
1995	#7 Merrimack 3, #2 Boston University 4	L	BU	
1997	#4 Merrimack 6, #5 Boston College 7 (Gm1)	L	MC	
1997	#4 Merrimack 3, #5 Boston College 5 (Gm2)	L	MC	
1998	#8 Merrimack 4, #1 Boston University 1 (Gm1)	W	BU	
1998	#8 Merrimack 5, #1 Boston University 6 (Gm2)	L	BU	
1998	#8 Merrimack 5, #1 Boston University 4 (Gm3)	W	BU	
1999	#8 Merrimack 2, #1 New Hampshire 3 (Gm1)	L	UNH	
1999	#8 Merrimack 4, #1 New Hampshire 5 (Gm2)	L	UNH	
2000	#7 Merrimack 2, #2 New Hampshire 5	L	UNH	
2000	#7 Merrimack 2, #2 New Hampshire 3 (OT)	L	UNH	
2001	#8 Merrimack 0, #1 Boston College 1	L	BC	
2001	#8 Merrimack 1, #1 Boston College 5	L	BC	
2002	#8 Merrimack 2, #1 New Hampshire 6	L	UNH	
2002	#8 Merrimack 4, #1 New Hampshire 5 (OT)	L	UNH	
2003	#7 Merrimack 1, #2 Boston College 4	L	BC	
2003	#7 Merrimack 1, #2 Boston College 2	L	BC	
2004	#7 Merrimack 1, #2 Maine 2	L	ME	
2004	#7 Merrimack 2, #2 Maine 3	L	ME	
2010	#6 Merrimack 2, #3 Boston University 3	L	BU	
2010	#6 Merrimack 3, #3 Boston University 2 (OT)	W	BU	
2010	#6 Merrimack 0, #3 Boston University 3	L	BU	
2011	#4 Merrimack 5, #5 Maine 4	W	MC	
2011	#4 Merrimack 6, #5 Maine 2	W	MC	
2012	#5 Merrimack 1, #4 Maine 2	L	ME	
2012	#5 Merrimack 5, #4 Maine 2	W	ME	
2012	#5 Merrimack 1, #4 Maine 2	L	ME	
2013	#6 Merrimack 0, #3 Boston University 3	L	BU	
2013	#6 Merrimack 3, #3 Boston University 5	L	BU	
2015	#11 Merrimack 2, #1 Boston University 6	L	BU	
2015	#11 Merrimack 0, #1 Boston University 4	L	BU	
2016	#7 Merrimack 1, #2 Providence 3	L	PC	
2016	#7 Merrimack 0, #2 Providence 2	L	PC	
2018	#10 Merrimack 0, #1 Boston College 1	L	BC	
2018	#10 Merrimack 3, #1 Boston College 4 (OT)	L	BC	

Semifinals (1-1)

<u>Year</u>	Game	Result	Site
1998	#8 Merrimack 2, #2 Boston College 7	L	FC
2011	#4 Merrimack 4, #2 New Hampshire 1	W	TD

Championship Game (0-1)

<u>Year</u>	Game	Result	Site
2011	#4 Merrimack 3, #1 Boston College 5	L	TD

UNIVERSITY OF NEW HAMPSHIRE (54-46-2)

Opening Round (5-5) 4 Appearances

Year	Game	Result	Site
2015	#8 New Hampshire 5, #9 UConn 2	W	UNH
2015	#8 New Hampshire 2, #9 UConn 0	W	UNH
2016	#10 New Hampshire 3, #7 Merrimack 1	W	MC
2016	#10 New Hampshire 2, #7 Merrimack 3 (OT)	L	MC
2016	#10 New Hampshire 1, #7 Merrimack 2	L	MC
2017	#10 New Hampshire 0, #7 Merrimack 4	L	MC
2017	#10 New Hampshire 4, #7 Merrimack 0	W	MC
2017	#10 New Hampshire 5, #7 Merrimack 2	W	MC
2018	#11 New Hampshire 1, #6 Maine 4	L	ME
2018	#11 New Hampshire 2, #6 Maine 3	L	ME

2018	#11 New Hampshire 2, #6 Maine 3	Ĺ	ME
Quarte Year	rfinals (39-25-1) 28 Appearances Game	Result	Site
1985	#4 New Hampshire 6, #5 Lowell 7	L	UNH
1985	#4 New Hampshire 8, #5 Lowell 4	w	UNH
1986	#7 New Hampshire 1, #2 Boston University 1	T	BU
1986	#7 New Hampshire 3, #2 Boston University 4	Ė	BU
1989	#6 New Hampshire 4, #3 Northeastern 5 (OT)	Ĺ	NU
1990	#5 New Hampshire 1, #4 Providence 5	Ĺ	PC
1990	#5 New Hampshire 2, #4 Providence 0	W	PC
1990	#5 New Hampshire 7, #4 Providence 4	W	PC
1991	#5 New Hampshire 1, #4 Providence 4	L	PC
1992	#2 New Hampshire 4, #7 Northeastern 2	W	UNH
1993	#3 New Hampshire 5, #6 Merrimack 3	W	UNH
1993	#3 New Hampshire 9, #6 Merrimack 2	W	UNH
1994	#3 New Hampshire 4, #6 Boston College 1	W	UNH
1994	#3 New Hampshire 6, #6 Boston College 5 (OT) (Gm 2)	W	UNH
1995		L	UNH
1995	#3 New Hampshire 2, #6 Providence 3 (OT) #6 New Hampshire 2, #3 Maine 4	Ĺ	ME
1996	#6 New Hampshire 4, #3 Maine 8	Ĺ	ME
1997	#2 New Hampshire 5, #7 Massachusetts 1	W	UNH
1997	#2 New Hampshire 8, #7 Massachusetts 2	W	UNH
1998		L	UNH
1998	#3 New Hampshire 2, #6 Maine 3 (2OT)	Ĺ	UNH
	#3 New Hampshire 3, #6 Maine 5	W	
1999 1999	#1 New Hampshire 3, #8 Merrimack 2 #1 New Hampshire 5, #8 Merrimack 4	W	UNH UNH
2000	#2 New Hampshire 5, #7 Merrimack 2	W	UNH
2000		W	UNH
2000	#2 New Hampshire 3, #7 Merrimack 2 (OT) #4 New Hampshire 4, #5 UMass Lowell 2	W	UNH
2001	#4 New Hampshire 1, #5 UMass Lowell 2	L	UNH
2001	#4 New Hampshire 1, #5 UMass Lowell 2	Ĺ	UNH
2001	#1 New Hampshire 6, #8 Merrimack 2	W	UNH
2002	#1 New Hampshire 5, #8 Merrimack 4 (OT)	W	UNH
2002	#1 New Hampshire 8, #8 UMass Lowell 4	W	UNH
2003	#1 New Hampshire 8, #8 UMass Lowell 4	W	UNH
2004	#4 New Hampshire 2, #5 Providence 1	W	UNH
2004	#4 New Hampshire 3, #5 Providence 4 (OT)	Ľ	UNH
2004	#4 New Hampshire 1, #5 Providence 0	w	UNH
2005	#3 New Hampshire 6, #6 Northeastern 1	W	UNH
2005	#3 New Hampshire 4, #6 Northeastern 0	W	UNH
2006	#4 New Hampshire 4, #5 Providence 0	W	UNH
2006	#4 New Hampshire 2, #5 Providence 1 (2OT) (Gn		UNH
2007	#1 New Hampshire 4, #8 Providence 0	W	UNH
2007	#1 New Hampshire 6, #8 Providence 0	W	UNH
2008	#1 New Hampshire 4, #8 Massachusetts 1	W	UNH
2008	#1 New Hampshire 7, #8 Massachusetts 2	W	UNH
2009	#3 New Hampshire 3, #6 Boston College 5	L	UNH
2009	#3 New Hampshire 0, #6 Boston College 1	L	UNH
2010	#1 New Hampshire 7, #8 Vermont 4	W	UNH
2010	#1 New Hampshire 0, #8 Vermont 1	L	UNH
2010	#1 New Hampshire 0, #8 Vermont 1 (OT)	L	UNH
2011	#2 New Hampshire 3, #7 Vermont 1	W	UNH
2011	#2 New Hampshire 4, #7 Vermont 3	W	UNH
2012	#6 New Hampshire 3, #3 Boston Univ. 2 (2OT)	W	UNH
2012	#6 New Hampshire 2, #3 Boston University 4	L	UNH
2012	#6 New Hampshire 4, #3 Boston Univ. 5 (2OT)	L	UNH
2013	#5 New Hampshire 2, #4 Providence 3	L	PC
2013	#5 New Hampshire 4, #4 Providence 1	W	PC
2013	#5 New Hampshire 2, #4 Providence 3	Ĺ	PC
2014	#4 New Hampshire 1, #5 Northeastern 0	W	UNH
2014	#4 New Hampshire 4, #5 Northeastern 5 (OT)	L	UNH
2014	#4 New Hampshire 5, #5 Northeastern 4	W	UNH

New Hampshire (cont.)

Quarterfinals (cont.)

Year	Game	Result	Site
2015	#8 New Hampshire 2, #2 Providence 1 (OT)	W	PC
2015	#8 New Hampshire 1, #2 Providence 2	L	PC
2015	#8 New Hampshire 2, #2 Providence 1 (OT)	W	PC
2017	#10 New Hampshire 3, #1 UMass Lowell 1	W	UML
2017	#10 New Hampshire 1, #1 UMass Lowell 3	L	UML
2017	#10 New Hampshire 2, #1 UMass Lowell 8	L	UML

Semifinals (8-9) 17 Appearances

<u>Year</u>	Game	Result	Site
1990	#5 New Hampshire 4, #1 Boston College 5 (OT)	L	BC
1992	#2 New Hampshire 5, #3 Providence 3	W	BG
1993	#3 New Hampshire 0, #2 Boston University 2	L	BG
1994	#3 New Hampshire 2, #2 UMass Lowell 4	L	BG
1997	#2 New Hampshire 4, #5 Boston College 0	W	FC
1999	#1 New Hampshire 6, #4 Providence 2	W	FC
2000	#2 New Hampshire 1, #3 Boston College 2	L	FC
2002	#1 New Hampshire 4, #5 UMass Lowell 3	W	FC
2003	#1 New Hampshire 5, #6 Massachusetts 4	W	FC
2004	#4 New Hampshire 2, #3 Massachusetts 5	L	FC
2005	#3 New Hampshire 5, #2 Boston University 2	W	TD
2006	#4 New Hampshire 2, #1 Boston University 9	L	TD
2007	#1 New Hampshire 3, #4 Massachusetts 2 (2OT)	W	TD
2008	#1 New Hampshire 4, #4 Boston College 5 (3OT)	L	TD
2011	#2 New Hampshire 1, #4 Merrimack 4	L	TD
2014	#4 New Hampshire 3, #3 Providence 1	W	TD
2015	#8 New Hampshire 1, #1 Boston University 4	L	TD

Championship Game (2-6)

<u>Year</u>	Game	Result	Site
1992	#2 New Hampshire 1, #1 Maine 4	L	BG
1997	#2 New Hampshire 2, #1 Boston University 4	L	FC
1999	#1 New Hampshire 4, #3 Boston College 5 (OT)	L	FC
2002	#1 New Hampshire 3, #3 Maine 1	W	FC
2003	#1 New Hampshire 1, #5 Boston University 0 (OT) W	FC
2005	#3 New Hampshire 1, #1 Boston College 3	L	TD
2007	#1 New Hampshire 2, #2 Boston College 5	L	TD
2014	#4 New Hampshire 0, #2 UMass Lowell 4	L	TD

Consolation Game (0-1-1)

<u>Year</u>	Game	Result	Site
1993	#3 New Hampshire 4, #4 UMass Lowell 5 (OT)	L	BG
1994	#3 New Hampshire 4, #4 Northeastern 4	Т	BG

NORTHEASTERN UNIVERSITY (31-44-1)

Opening Round (4-2) 3 Appearances

Year	Game	Result	Site
2015	#6 Northeastern 2, #11 Merrimack 3 (OT)	L	NU
2015	#6 Northeastern 1, #11 Merrimack 2 (OT)	L	NU
2016	#6 Northeastern 3, #11 Maine 2 (OT)	W	NU
2016	#6 Northeastern 4, #11 Maine 3 (OT)	W	NU
2017	#8 Northeastern 3, #9 UConn 1	W	NU
2017	#8 Northeastern 6, #9 UConn 2	W	NU

Ougst	orfinale (21 22) 25 Annaeronae		
Year Year	erfinals (21-33) 25 Appearances Game	Result	Site
1985	#6 Northeastern 2, #3 Providence 3 (Gm1)	L	PC
1985	#6 Northeastern 0, #3 Providence 3 (Gm2)	Ē	PC
1986	#3 Northeastern 2, #6 Lowell 4 (Gm1)	Ĺ	NU
1986	#3 Northeastern 4, #6 Lowell 3 (Gm2)	W	NU
1987	#5 Northeastern 3, #4 Boston University 2	W	BU
1989	#3 Northeastern 5, #6 New Hampshire 4 (OT)	W	NU
1990	#6 Northeastern 4, #3 Boston University 3	W	BU
1990	#6 Northeastern 2, #3 Boston University 5	L	BU
1990	#6 Northeastern 3, #3 Boston University 5	L	BU
1991	#8 Northeastern 6, #1 Boston College 5	W	BC
1992	#7 Northeastern 2, #2 New Hampshire 4	L	UNH
1993	#8 Northeastern 1, #1 Maine 6	L	ME
1993	#8 Northeastern 5, #1 Maine 9	L	ME
1994	#4 Northeastern 4, #5 Providence 3	W	NU
1994	#4 Northeastern 2, #5 Providence 1 (OT)	W	NU
1995	#4 Northeastern 2, #5 UMass Lowell 5	L	NU
1996	#7 Northeastern 3, #2 UMass Lowell 7	L	UML
1996	#7 Northeastern 3, #2 UMass Lowell 4	L	UML
1997	#8 Northeastern 2, #1 Boston University 6	L	BU
1997	#8 Northeastern 1, #1 Boston University 7	L	BU
1998	#4 Northeastern 2, #5 UMass Lowell 8	L	NU
1998	#4 Northeastern 3, #5 UMass Lowell 2	W	NU
1998	#4 Northeastern 1, #5 UMass Lowell 5	L	NU
2000	#6 Northeastern 4, #3 Boston College 8	L	BC
2000	#6 Northeastern 2, #3 Boston College 3	L	BC
2001	#7 Northeastern 1, #2 Maine 2	L	ME
2001	#7 Northeastern 3, #2 Maine 6	L	ME
2002	#5 Northeastern 2, #4 UMass Lowell 5	L	UML
2002	#5 Northeastern 4, #4 UMass Lowell 2	W	UML
2002	#5 Northeastern 1, #4 UMass Lowell 3	L L	UML
2005 2005	#6 Northeastern 1, #3 New Hampshire 6 #6 Northeastern 0, #3 New Hampshire 4	Ĺ	UNH UNH
2003	#7 Northeastern 0, #2 Boston College 3	Ĺ	BC
2007	#7 Northeastern 1, #2 Boston College 7	Ĺ	BC
2007	#6 Northeastern 0, #3 Vermont 1	Ĺ	UVM
2008	#6 Northeastern 2, #3 Vermont 1 (OT)	W	UVM
2008	#6 Northeastern 1, #3 Vermont 4	L	UVM
2009	#2 Northeastern 1, #7 Massachusetts 2	Ē	NU
2009	#2 Northeastern 4, #7 Massachusetts 1	w	NU
2009	#2 Northeastern 3, #7 Massachusetts 2 (OT)	W	NU
2011	#6 Northeastern 4, #3 Boston University 2	W	BU
2011	#6 Northeastern 2, #3 Boston University 5	Ĺ	BU
2011	#6 Northeastern 5, #4 Boston University 4	W	BU
2014	#5 Northeastern 0, #4 New Hampshire 1	Ĺ	UNH
2014	#5 Northeastern 5, #4 New Hampshire 4 (OT) (Gm 2)	W	UNH
2014	#5 Northeastern 4, #4 New Hampshire 5	L	UNH
2016	#6 Northeastern 3, #3 Notre Dame 1	W	ND
2016	#6 Northeastern 6, #3 Notre Dame 4	W	ND
2017	#8 Northeastern 2, #2 Boston University 3 (OT)	L	BU
2017	#8 Northeastern 2, #2 Boston University 3	L	BU
2018	#2 Northeastern 3, #8 Massachusetts 2	W	NU
2018	#2 Northeastern 7, #8 Massachusetts 2	W	NU
2019	#3 Northeastern 2, #6 Maine 1 (OT)	W	NU
2019	#3 Northeastern 2, #6 Maine 1	W	NU

Northeastern (cont.)

Semifinals (3-8) 11 Appearances

Year	Game	Result	Site
1987	#5 Northeastern 3, #1 Boston College 9	L	BG
1988	#2 Northeastern 3, #4 Lowell 1 (Gm1)	W	ВG
1988	#2 Northeastern 1, #4 Lowell 2 (Gm2)	L	ВG
1989	#3 Northeastern 2, #2 Maine 3 (OT)	L	ME
1991	#8 Northeastern 3, #2 Maine 4	L	ВG
1994	#4 Northeastern 2, #1 Boston University 5	L	ВG
2009	#2 Northeastern 2, #5 UMass Lowell 3 (OT)	L	TD
2011	#6 Northeastern 4, #1 Boston College 5	L	TD
2016	#6 Northeastern 5, #1 Boston College 4	W	TD
2018	#2 Northeastern 2, #3 Providence 3 (OT)	L	TD
2019	#3 Northeastern 2, #5 Boston University 1 (OT)	W	TD

Championship Game (3-0) 3 Appearances

Citatii	Championship dame (3-0) 3 Appearances				
Year	Game	Result	Site		
1988	#2 Northeastern 4, #1 Maine 3	W	BG		
2016	#6 Northeastern 3, #4 UMass Lowell 2	W	TD		
2019	#3 Northeastern 3, #7 Boston College 2	W	TD		

Consolation Game (0-1-1)

<u>Year</u>	Game	Result	Site
1989	#3 Northeastern 2, #4 Providence 3	L	BC
1994	#4 Northeastern 4, #3 New Hampshire 4	Т	BG

PROVIDENCE COLLEGE (40-49-1)

Opening Round (2-0) 1 Appearance

<u>Year</u>	Game	Result	Site
2017	#5 Providence, #12 Massachusetts 0	W	PC
2017	#5 Providence 5, #12 Massachusetts 1	W	PC

2017	#5 Providence 5, #12 Massachusetts 1	W	PC		
Overstaufingle (24.26.1) 20 Approximate					
Year	rfinals (31-36-1) 30 Appearances Game	Result	Site		
1985	#3 Providence 3, #6 Northeastern 2 (Gm1)	W	PC		
1985	#3 Providence 3, #6 Northeastern 0 (Gm2)	W	PC		
1986	#4 Providence 5, #5 Maine 4 (Gm1)	W	PC		
1986	#4 Providence 5, #5 Maine 2 (Gm2)	W	PC		
1987	#6 Providence 2, #3 Maine 5	L	ME		
1988	#6 Providence 3, #3 Boston University 2 (Gm1)	W	BU		
1988	#6 Providence 6, #3 Boston University 4 (Gm2)	W	BU		
1989 1990	#4 Providence 3, #5 Boston University 2 #4 Providence 5, #5 New Hampshire 1 (Gm1)	W W	PC PC		
1990	#4 Providence 3, #5 New Hampshire 1 (Giff) #4 Providence 0, #5 New Hampshire 2 (Gm2)	L	PC		
1990	#4 Providence 4, #5 New Hampshire 7 (Gm3)	Ĺ	PC		
1991	#4 Providence 4, #5 New Hampshire 1	w	PC		
1992	#3 Providence 7, #6 UMass Lowell 0	W	PC		
1993	#5 Providence 4, #4 UMass Lowell 7 (Gm1)	L	UML		
1993	#5 Providence 3, #4 UMass Lowell 3 (OT) (Gm2)	Т	UML		
1994	#5 Providence 3, #4 Northeastern 4 (Gm1)	L	NU		
1994	#5 Providence 1, #4 Northeastern 2 (OT) (Gm2)	L	NU		
1995	#6 Providence 3, #3 New Hampshire 2 (OT)	W	UNH		
1996	#4 Providence 5, #5 Boston College 2 (Gm1)	W	PC		
1996 1997	#4 Providence 4, #5 Boston College 2 (Gm2) #3 Providence 2, #6 UMass Lowell 6 (Gm1)	W L	PC PC		
1997	#3 Providence 5, #6 UMass Lowell 6 (Gm2)	Ĺ	PC		
1998	#7 Providence 3, #2 Boston College 4 (Gm1)	Ĺ	BC		
1998	#7 Providence 3, #2 Boston College 6 (Gm2)	Ĺ	BC		
1999	#4 Providence 8, #5 Boston University 2 (Gm1)	W	PC		
1999	#4 Providence 2, #5 Boston University 8 (Gm2)	L	PC		
1999	#4 Providence 5, #5 Boston University 1 (Gm3)	W	PC		
2000	#5 Providence 3, #4 Maine 5	L	ME		
2000	#5 Providence 4, #5 Maine 5 (OT)	L	ME		
2001	#3 Providence 6, #6 Boston University 3	W	PC		
2001	#3 Providence 1, #6 Boston University 2	L W	PC PC		
2001 2002	#3 Providence 4, #6 Boston University 3 #7 Providence 2, #2 Boston University 3	VV L	BU		
2002	#7 Providence 2, #2 Boston University 3 #7 Providence 2, #2 Boston University 4	Ĺ	BU		
2003	#4 Providence 4, #5 Boston University 5 (OT)	Ĺ	PC		
2003	#4 Providence 1, #5 Boston University 7	Ĺ	PC		
2004	#5 Providence 1, #4 New Hampshire 2	L	UNH		
2004	#5 Providence 4, #4 New Hampshire 3 (OT)	W	UNH		
2004	#5 Providence 0, #4 New Hampshire 1	L	UNH		
2005	#7 Providence 4, #2 Boston University 1	W	BU		
2005	#7 Providence 0, #2 Boston University 2	L	BU		
2005	#7 Providence 0, #2 Boston University 2	L	BU UNH		
2006 2006	#5 Providence 0, #4 New Hampshire 4 #5 Providence 1, #4 New Hampshire 2 (2OT)	L L	UNH		
2007	#8 Providence 0, #1 New Hampshire 4	Ĺ	UNH		
2007	#8 Providence 0, #1 New Hampshire 6	Ĺ	UNH		
2008	#5 Providence 1, #4 Boston College 5	Ĺ	ВС		
2008	#5 Providence 1, #4 Boston College 5	L	BC		
2012	#7 Providence 5, #2 UMass Lowell 3	W	UML		
2012	#7 Providence 2 OT, #2 UMass Lowell 3	L	UML		
2012	#7 Providence 1, #2 UMass Lowell 0	W	UML		
2013	#4 Providence 3, #5 New Hampshire 2	W	PC		
2013	#4 Providence 1, #5 New Hampshire 4	L W	PC PC		
2013 2014	#4 Providence 3, #5 New Hampshire 2 #3 Providence 3, #6 Maine 1	W	PC		
2014	#3 Providence 4, #6 Maine 2	W	PC		
2015	#2 Providence 1, #8 New Hampshire 2 (OT)	Ĺ	PC		
2015	#2 Providence 2, #8 New Hampshire 1	w	PC		
2015	#2 Providence 1, #8 New Hampshire 2 (OT)	Ĺ	PC		
2016	#2 Providence 3, #7 Merrimack 1	W	PC		
2016	#2 Providence 2, #7 Merrimack 0	W	PC		
2017	#5 Providence 0, #4 Notre Dame 5	L	ND		
2017	#5 Providence 2, #4 Notre Dame 5	L	ND		
2018	#3 Providence 4, #6 Maine 3	W	PC		
2018	#3 Providence 3, #6 Maine 2	W	PC PC		
2019 2019	#2 Providence 5, #7 Boston College 4 (OT) #2 Providence 3, #7 Boston College 4 (OT)	W L	PC PC		
2019	#2 Providence 1, #7 Boston College 2	Ĺ	PC		
2010	"2. Tovidonoo 1, #7 Doston College 2	L	. 0		

Providence (cont.)

Semifinals (5-11) 16 Appearances

<u>Year</u>	Game	Result	Site
1985	#3 Providence 5, #2 Boston University 2	W	PCC
1986	#4 Providence 2, #2 Boston University 3	L	PCC
1988	#6 Providence 5, #1 Maine 6 (Gm1)	L	BG
1988	#6 Providence 2, #1 Maine 11 (Gm2)	L	BG
1989	#4 Providence 5, #1 Boston College 6 (2OT)	L	BC
1991	#4 Providence 5, #3 Boston University 7	L	BG
1992	#3 Providence 3, #2 New Hampshire 5	L	BG
1995	#6 Providence 7, #1 Maine 3	W	BG
1996	#4 Providence 5, #1 Boston University 4	W	FC
1999	#4 Providence 2, #1 New Hampshire 6	L	FC
2001	#3 Providence 4, #2 Maine 3	W	FC
2012	#7 Providence 2, #1 Boston College 4	L	TD
2013	#4 Providence 1, #1 UMass Lowell 2	L	TD
2014	#3 Providence 1, #4 New Hampshire 3	L	TD
2016	#2 Providence 1, #4 UMass Lowell 2 (3OT)	L	TD
2018	#3 Providence 3, #2 Northeastern 2 (OT)	W	TD

Championship Game (2-3)

<u>Year</u>	Game	Result	Site
1985	#3 Providence 2, #1 Boston College 1 (2OT)	W	PCC
1995	#6 Providence 2, #2 Boston University 3	L	BG
1996	#4 Providence 3, #3 Maine 2	W	FC
2001	#3 Providence 3, #1 Boston College 5	L	FC
2018	#3 Providence 0, #4 Boston University 2	L	TD

Consolation Game (1-1-0)

<u>Year</u>	Game	Result	Site
1986	#4 Providence 5, #6 Lowell 8	L	PCC
1989	#4 Providence 3. #3 Northeastern 2	W	BC

UNIVERSITY OF VERMONT (18-25-0)

<u>Year</u>	Game	Result	Site
2014	#7 Vermont 2, #10 Massachusetts 1	W	UVM
2015	#7 Vermont 4, #10 Maine 2	W	UVM
2015	#7 Vermont 2, #10 Maine 4	L	UVM
2015	#7 Vermont 3, #10 Maine 2 (OT)	W	UVM
2016	#9 Vermont 2, #8 UConn 1	W	UConn
2016	#9 Vermont 4, #8 UConn 3	W	UConn
2017	#6 Vermont, #11 Maine 0	W	UVM
2017	#6 Vermont 5, #11 Maine 1	W	UVM
2018	#9 Vermont 2, #8 Massachusetts 3 (OT)	L	MA
2018	#9 Vermont 4, #8 Massachusetts 3 (OT)	W	MA
2018	#9 Vermont 1, #8 Massachusetts 5	L	MA

Quarterfinals (9-19) 12 Appearances

<u>Year</u>	Game	Result	Site
2006	#6 Vermont 2, #3 Boston College 3 (OT)	L	BC
2006	#6 Vermont 2, #3 Boston College 6	L	BC
2007	#6 Vermont 3, #3 Boston University 2	W	BU
2007	#6 Vermont 0, #3 Boston University 2	L	BU
2007	#6 Vermont 2, #3 Boston University 3 (OT)	L	BU
2008	#3 Vermont 1, #6 Northeastern 0	W	UVM
2008	#3 Vermont 1, #6 Northeastern 2 (OT)	L	UVM
2008	#3 Vermont 4, #6 Northeastern 1	W	UVM
2009	#4 Vermont 3, #5 UMass Lowell 4 (OT)	L	UVM
2009	#4 Vermont 2, #5 UMass Lowell 4	L	UVM
2010	#8 Vermont 4, #1 New Hampshire 7	L	UNH
2010	#8 Vermont 1, #1 New Hampshire 0	W	UNH
2010	#8 Vermont 1, #1 New Hampshire 0 (OT)	W	UNH
2011	#7 Vermont 1, #2 New Hampshire 3	L	UNH
2011	#7 Vermont 3, #2 New Hampshire 4	L	UNH
2013	#7 Vermont 2, #2 Boston College 4	L	BC
2013	#7 Vermont 1, #2 Boston College 4	L	BC
2014	#7 Vermont 2, #2 UMass Lowell 3	L	UML
2014	#7 Vermont 3, #2 UMass Lowell 2 (OT)	W	UML
2014	#7 Vermont 1, #2 UMass Lowell 2	L	UML
2015	#7 Vermont 2, #3 Boston College 4	L	BC
2015	#7 Vermont 3, #3 Boston College 1	W	BC
2015	#7 Vermont 1, #3 Boston College 0	W	BC
2016	#9 Vermont 0, #1 Boston College 3	L	BC
2016	#9 Vermont 4, #1 Boston College 2	W	BC
2016	#9 Vermont 3, #1 Boston College 4 (OT)	L	BC
2017	#6 Vermont 0, #3 Boston College 7	L	BC
2017	#6 Vermont 4, #3 Boston College 7	L	BC

Semifinals (1-2) 3 appearances Year Game

<u>Year</u>	Game	Result	Site
2008	#3 Vermont 3, #2 Boston University 1	W	TD
2010	#8 Vermont 0, #2 Boston College 3	L	TD
2015	#7 Vermont 1. #4 UMass Lowell 4	L	TD

Championship Game (0-1) 1 appearance

Year	Game	Result	Site
2008	#3 Vermont 0. #4 Boston College 4	L	TD

HOCKEY EAST TOURNAMENT SCORING RECORDS

	DEED DOINTS (ALL TIME	=\			C 4	REER GOALS (ALL-TIMI	Ε\			CAI	REER ASSISTS (ALL-TIN	/E\		
	AREER POINTS (ALL-TIME . Name Yea	rs GP	G	A Pts		•	easons	GP	G			n⊏ <i>)</i> easons	GP	Α
1.	Jim Montgomery, ME 89-9	93 14 1	2 1	7 29	1.		96-00	16	13	1.		89-93	14	17
2.	Blake Bellefeuille, BC96-0				2.		92-96	11	12	2.	3 ,	91-94	9	13
3. 4.	Jeff Farkas, BC 96-0 Cal Ingraham, ME 91-9		l1 1 8 1:			•	84-88	13	12			03-07	15	13
٦.	Chris Drury, BU 94-9	98 14 1			_		89-93	14	12	4.		07-11	15	12
_			8 1		5.	•	87-91	10	11			09-13	15	12
7. 8.		99 12 1 38 13	10 1 8 1			,	93-97 96-00	11 16	11 11	7.	•	96-00 14-17	16 13	12 11
Ο.		oo 13 01 16 1		8 19		•	97-01	16	11	1.		14-17	19	11
10.	. Nathan Gerbe 05-0	08 12	7 1	1 18	9.		95-99	12	10			05-08	12	11
	Benn Ferriero, BC 05-0			8 18	-	Ο,	94-98	14	10		,	84-88	13	11
	Christian Sbrocca, UML92- Pat Mullane, BC 09-		7 1 6 1			Shawn Bates, BU	93-97	15	10			94-98	14	11
	Brady Shaw, UVM 14-1		7 1				05-09	15	10			94-98	14	11
	Joe Gambardella, UML 14-1	17 17	8 1	0 18		Grayson Downing, UNH		15	10		Christian Sbrocca, UML		15	11
C 4	REER POINTS (ACTIVE F	N AVED	6/			Tyler Kelleher, UNH	14-17	20	10		,	96-00 96-00	16 16	11 11
	. Player, Team	GP		3-A-P	CA	REER GOALS (ACTIVE F	PLAYER	S)			,	90-00 97-01	16	11
1.	Bobby Trivigno, UMass	3		3-2-5		Player, Team	GF	•	G		, ,	11-15	13	11
	Patrick Grasso, UNH	6		3-2-5	1.	Bobby Trivigno, UMass	3		3		9			
	Zach Solow, NÚ David Farrance, BU	7 8		1-4-5 1-4-5		Patrick Grasso, UNH	6		3		REER ASSISTS (ACTIVE	PLAYER	RS)	
	Philip Lagunov, UMA	8		1-4-5	3.	Marc McLaughlin, BC	5		2		Player, Team	GP		<u>A</u>
	Jake Gaudet, UMA	8		1-4-5		Eduards Tralmaks, ME	6		2	1.	Zach Solow, NU	7		4
8. 9.	Logan Cockerill, BU Veli-Matti Tiuraniemi, ME	8 2		1-3-4 1-2-3		Austin Goldstein, NU Ty Amonte, BU	7 8		2 2		David Farrance, BU	8		4
Э.	Marc McLaughlin, BC			2-1-3	8.	Veli-Matti Tiuraniemi, ME			1		Philip Lagunov, UMA	8		4
	Ben Mirageas, PC	5 7		0-3-3	0.	Jacob Schmidt-Svejstru			1	6.	Jake Gaudet, UMass	8 7		4 3
40	Ty Amonte, BU	8		2-1-3		Angus Crookshank, UNI			1	0.	Ben Mirageas, PC Logan Cockerill, BU	8		3
13.	Reid Stefanson, UML Marc Del Gaizo, UMA	3 3		1-1-2 0-2-2		Colin Felix, UMA	3		1	8.	Veli-Mati Tiuraniemi, ME			2
	Ty Farmer, UMA	3		0-2-2		Chase Blackmun, UML	3		1	0.	Marc Del Gaizo, UMA	3		2
	Benton Maass, UNH	4		1-1-2		Reid Stefanson, UML	3		1		Ty Farmer, UMA	3		2
	Charlie Kelleher, UNH	4 5		0-2-2 0-2-2		Cory Thomas, UVM Benton Maass, UNH	3		1		Bobby Trivigno, UMA	3		2
	Anthony Baxter, UML Eduards Tralmaks, ME	6		2-0-2		Zach Solow, NU	7		1		Charlie Kelleher, UNH	4		2
	Austin Goldstein, NU	7		2-0-2		David Farrance, BU	8		1		Anthony Baxter, UML	5		2
	Oliver Chau, UMA	8		1-1-2		Logan Cockerill, BU	8		1		Patrick Grasso, UNH	6		2
						Philip Lagunov, UMA	8		1					
						Jake Gaudet, UMA	8		1					
						Oliver Chau, UMA	0		- 1					
DC														
PU	INTS (ONE TOURNAMEN	IT)			GO	ALS (ONE TOURNAMEN	IT)			ASS	SISTS (ONE TOURNAME	NT)		
	•	IT) Season	GP	Pts		•	IT) <u>Season</u>	GP	G		•	:NT) <u>Season</u>	GP	Α
Rk	•	Season 1993	GP	Pts		•	Season 1990	GP 4	7	Rk. 1.	Name Robbie Russo, ND *	Season 2015	GP	8
Rk	. Name	Season 993 2015		11 11	Rk.	Name Martin Robitaille, Maine Jay Pandolfo, BU	Season 1990 1996	4 4	7 7	Rk.	Name Robbie Russo, ND * Paul Kariya, Maine!	Season 2015 1993	6 4	8 7
<u>Rk</u> 1.	. Name Jim Montgomery, Maine Robbie Russo, ND * Jack Eichel, BU!	Season (1993 2015 2015	4 6 4	11 11 11	Rk. 1.	Martin Robitaille, Maine Jay Pandolfo, BU Marty McInnis, BC	Season 1990 1996 1990	4 4 5	7 7 7	Rk. 1.	Name Robbie Russo, ND * Paul Kariya, Maine! Colin Hemingway, UNH	Season 2015 1993 2002	6 4 4	8 7 7
<u>Rk</u> 1.	Jim Montgomery, Maine Robbie Russo, ND * Jack Eichel, BU! Chris Drury, BU	Season (1993 2015 2015 1996	4 6 4 4	11 11 11 10	Rk.	Martin Robitaille, Maine Jay Pandolfo, BU Marty McInnis, BC Jon Morris, UML	Season 1990 1996 1990 1985	4 4 5 4	7 7 7 6	Rk. 1. 2.	Name Robbie Russo, ND * Paul Kariya, Maine! Colin Hemingway, UNH Scott Savage, BC *	Season 2015 1993 2002 2017	6 4 4 4	8 7 7 7
1.	Jim Montgomery, Maine Robbie Russo, ND * Jack Eichel, BU! Chris Drury, BU Jay Pandolfo, BU	Season (1993 2015 2015 1996 1996	4 6 4 4	11 11 11 10 10	Rk. 1.	Martin Robitaille, Maine Jay Pandolfo, BU Marty McInnis, BC Jon Morris, UML Eric Boguniecki, UNH	Season 1990 1996 1990 1985 1997	4 4 5 4 4	7 7 7 6 6	Rk. 1.	Name Robbie Russo, ND * Paul Kariya, Maine! Colin Hemingway, UNH Scott Savage, BC * Brady Keeper - Maine *	Season 2015 1993 2002 2017 2018	6 4 4 4	8 7 7 7 6
<u>Rk</u> 1.	Jim Montgomery, Maine Robbie Russo, ND * Jack Eichel, BU! Chris Drury, BU Jay Pandolfo, BU Kevin Roy, NU	Season 9 1993 2015 2015 1996 1996 2016	4 6 4 4 6	11 11 11 10 10 9	Rk. 1.	Martin Robitaille, Maine Jay Pandolfo, BU Marty McInnis, BC Jon Morris, UML Eric Boguniecki, UNH Blake Bellefeuille, BC	Season 1990 1996 1990 1985 1997 1999	4 4 5 4 4	7 7 7 6 6 6	Rk. 1. 2.	Robbie Russo, ND * Paul Kariya, Maine! Colin Hemingway, UNH Scott Savage, BC * Brady Keeper - Maine * Zach Aston-Reese, NU	Season 2015 1993 2002 2017 2018 2016	6 4 4 4 4 6	8 7 7 7 6 6
1.	Jim Montgomery, Maine Robbie Russo, ND * Jack Eichel, BU! Chris Drury, BU Jay Pandolfo, BU Kevin Roy, NU Paul Kariya, Maine!	Season (1993) 2015 2015 2015 1996 1996 2016 1993	4 6 4 4 6 4	11 11 11 10 10 9	Rk. 1.	Martin Robitaille, Maine Jay Pandolfo, BU Marty McInnis, BC Jon Morris, UML Eric Boguniecki, UNH Blake Bellefeuille, BC Jason Krog, UNH	Season 1990 1996 1990 1985 1997 1999	4 4 5 4 4 4	7 7 7 6 6 6 6	Rk. 1. 2.	Robbie Russo, ND * Paul Kariya, Maine! Colin Hemingway, UNH Scott Savage, BC * Brady Keeper - Maine * Zach Aston-Reese, NU Peter Ferraro, Maine	2015 1993 2002 2017 2018 2016 1994	6 4 4 4 4 6 2	8 7 7 7 6 6 6
1.	Jim Montgomery, Maine Robbie Russo, ND * Jack Eichel, BU! Chris Drury, BU Jay Pandolfo, BU Kevin Roy, NU Paul Kariya, Maine! Blake Bellefeuille, BC	Season (1993) 2015 2015 1996 1996 2016 1993 1999	4 6 4 4 6 4	11 11 11 10 10 9 9	Rk. 1.	Martin Robitaille, Maine Jay Pandolfo, BU Marty McInnis, BC Jon Morris, UML Eric Boguniecki, UNH Blake Bellefeuille, BC Jason Krog, UNH David Van der Gulik, BU	Season 1990 1996 1990 1985 1997 1999 1999	4 4 5 4 4 4 4	7 7 7 6 6 6 6 6	Rk. 1. 2.	Robbie Russo, ND * Paul Kariya, Maine! Colin Hemingway, UNH Scott Savage, BC * Brady Keeper - Maine * Zach Aston-Reese, NU Peter Ferraro, Maine Chris Kelleher, BU *	Season 2015 1993 2002 2017 2018 2016 1994 1998	6 4 4 4 6 2 3	8 7 7 7 6 6 6 6
1.	Jim Montgomery, Maine Robbie Russo, ND * Jack Eichel, BU! Chris Drury, BU Jay Pandolfo, BU Kevin Roy, NU Paul Kariya, Maine! Blake Bellefeuille, BC Brock Bradford, BC	Season (1993) 2015 2015 2015 1996 1996 2016 1993 1999 2007	4 6 4 4 6 4 4	11 11 10 10 9 9 9	Rk. 1.	Martin Robitaille, Maine Jay Pandolfo, BU Marty McInnis, BC Jon Morris, UML Eric Boguniecki, UNH Blake Bellefeuille, BC Jason Krog, UNH David Van der Gulik, BU Brock Bradford, BC	Season 1990 1996 1990 1985 1997 1999 1999 2006 2007	4 4 5 4 4 4 4 4	7 7 7 6 6 6 6 6 6	Rk. 1. 2.	Robbie Russo, ND * Paul Kariya, Maine! Colin Hemingway, UNH Scott Savage, BC * Brady Keeper - Maine * Zach Aston-Reese, NU Peter Ferraro, Maine Chris Kelleher, BU * Cal Ingraham, Maine	Season 2015 1993 2002 2017 2018 2016 1994 1998 1992	6 4 4 4 6 2 3 4	8 7 7 7 6 6 6 6 6
1.	Jim Montgomery, Maine Robbie Russo, ND * Jack Eichel, BU! Chris Drury, BU Jay Pandolfo, BU Kevin Roy, NU Paul Kariya, Maine! Blake Bellefeuille, BC Brock Bradford, BC Nathan Gerbe, BC	Season (1993) 2015 2015 2015 1996 1996 2016 1993 1999 2007 2008	4 6 4 4 6 4 4 4	11 11 10 10 9 9 9	Rk. 1.	Martin Robitaille, Maine Jay Pandolfo, BU Marty McInnis, BC Jon Morris, UML Eric Boguniecki, UNH Blake Bellefeuille, BC Jason Krog, UNH David Van der Gulik, BU Brock Bradford, BC Grayson Downing, UNH	Season 1990 1996 1990 1985 1997 1999 1999 2006 2007 2015	4 4 5 4 4 4 4 4 5	7 7 7 6 6 6 6 6 6 6	Rk. 1. 2.	Robbie Russo, ND * Paul Kariya, Maine! Colin Hemingway, UNH Scott Savage, BC * Brady Keeper - Maine * Zach Aston-Reese, NU Peter Ferraro, Maine Chris Kelleher, BU * Cal Ingraham, Maine Jim Montgomery, Maine	Season 2015 1993 2002 2017 2018 2016 1994 1998 1992 1993	6 4 4 4 6 2 3 4	8 7 7 6 6 6 6 6 6
1.	Jim Montgomery, Maine Robbie Russo, ND * Jack Eichel, BU! Chris Drury, BU Jay Pandolfo, BU Kevin Roy, NU Paul Kariya, Maine! Blake Bellefeuille, BC Brock Bradford, BC Nathan Gerbe, BC Ryan Flanigan, MC	Season 1993 2015 2015 1996 1996 2016 1993 1999 2007 2008 2011	4 6 4 4 6 4 4 4 4	11 11 11 10 10 9 9 9 9 9	Rk. 1. 4.	Martin Robitaille, Maine Jay Pandolfo, BU Marty McInnis, BC Jon Morris, UML Eric Boguniecki, UNH Blake Bellefeuille, BC Jason Krog, UNH David Van der Gulik, BU Brock Bradford, BC Grayson Downing, UNH Jack Eichel, BU!	Season 1990 1996 1996 1985 1997 1999 1999 2006 2007 2015 2015	4 4 5 4 4 4 4 4 5 4	7 7 7 6 6 6 6 6 6 6 6	Rk. 1. 2.	Robbie Russo, ND * Paul Kariya, Maine! Colin Hemingway, UNH Scott Savage, BC * Brady Keeper - Maine * Zach Aston-Reese, NU Peter Ferraro, Maine Chris Kelleher, BU * Cal Ingraham, Maine Jim Montgomery, Maine Glenn Stewart, UNH	Season 2015 1993 2002 2017 2018 2016 1994 1998 1992 1993 1993	6 4 4 4 6 2 3 4 4	8 7 7 6 6 6 6 6 6
1. 4. 6.	Jim Montgomery, Maine Robbie Russo, ND * Jack Eichel, BU! Chris Drury, BU Jay Pandolfo, BU Kevin Roy, NU Paul Kariya, Maine! Blake Bellefeuille, BC Brock Bradford, BC Nathan Gerbe, BC Ryan Flanigan, MC Marty McInnis, BC	Season (1993) 2015 2015 1996 1996 2016 1993 1999 2007 2008 2011 1990	4 6 4 4 6 4 4 4 4 5	11 11 11 10 10 9 9 9 9 9	Rk. 1. 4.	Martin Robitaille, Maine Jay Pandolfo, BU Marty McInnis, BC Jon Morris, UML Eric Boguniecki, UNH Blake Bellefeuille, BC Jason Krog, UNH David Van der Gulik, BU Brock Bradford, BC Grayson Downing, UNH Jack Eichel, BU! Kevin Roy, NU	Season 1990 1996 1990 1985 1997 1999 1999 2006 2007 2015 2016	4 4 5 4 4 4 4 4 5 4 6	7 7 7 6 6 6 6 6 6 6 6 5	Rk. 1. 2.	Robbie Russo, ND * Paul Kariya, Maine! Colin Hemingway, UNH Scott Savage, BC * Brady Keeper - Maine * Zach Aston-Reese, NU Peter Ferraro, Maine Chris Kelleher, BU * Cal Ingraham, Maine Jim Montgomery, Maine Glenn Stewart, UNH Chris Drury, BU	Season 2015 1993 2002 2017 2018 2016 1994 1998 1992 1993 1993 1996	6 4 4 4 6 2 3 4 4 4	8 7 7 6 6 6 6 6 6 6 6
1. 4. 6.	Jim Montgomery, Maine Robbie Russo, ND * Jack Eichel, BU! Chris Drury, BU Jay Pandolfo, BU Kevin Roy, NU Paul Kariya, Maine! Blake Bellefeuille, BC Brock Bradford, BC Nathan Gerbe, BC Ryan Flanigan, MC Marty McInnis, BC Nolan Stevens, NU	Season (1993) 2015 2015 1996 1996 2016 1993 1999 2007 2008 2011 1990 2016	4 6 4 4 6 4 4 4 4 5 6	11 11 11 10 10 9 9 9 9 9 9	Rk. 1. 4.	Martin Robitaille, Maine Jay Pandolfo, BU Marty McInnis, BC Jon Morris, UML Eric Boguniecki, UNH Blake Bellefeuille, BC Jason Krog, UNH David Van der Gulik, BU Brock Bradford, BC Grayson Downing, UNH Jack Eichel, BU! Kevin Roy, NU Jerry Pollastrone, UNH	Season 1990 1996 1990 1985 1997 1999 1999 2006 2007 2015 2016 2008	4 4 5 4 4 4 4 4 5 4 6 3	7 7 7 6 6 6 6 6 6 6 5 5	Rk. 1. 2.	Robbie Russo, ND * Paul Kariya, Maine! Colin Hemingway, UNH Scott Savage, BC * Brady Keeper - Maine * Zach Aston-Reese, NU Peter Ferraro, Maine Chris Kelleher, BU * Cal Ingraham, Maine Jim Montgomery, Maine Glenn Stewart, UNH Chris Drury, BU Jayme Filipowicz, UNH	Season 2015 1993 2002 2017 2018 2016 1994 1998 1992 1993 1993 1996 1999	6 4 4 4 6 2 3 4 4 4 4 4	8 7 7 6 6 6 6 6 6 6 6 6
1. 4. 6.	Jim Montgomery, Maine Robbie Russo, ND * Jack Eichel, BU! Chris Drury, BU Jay Pandolfo, BU Kevin Roy, NU Paul Kariya, Maine! Blake Bellefeuille, BC Brock Bradford, BC Nathan Gerbe, BC Ryan Flanigan, MC Marty McInnis, BC Nolan Stevens, NU C.J. Smith, UML	Season (1993) 2015 2015 1996 1996 2016 1993 1999 2007 2008 2011 1990 2016 2017	4 6 4 4 6 4 4 4 5 6 5	11 11 11 10 10 9 9 9 9 9 9 9 9	Rk. 1. 4.	Martin Robitaille, Maine Jay Pandolfo, BU Marty McInnis, BC Jon Morris, UML Eric Boguniecki, UNH Blake Bellefeuille, BC Jason Krog, UNH David Van der Gulik, BU Brock Bradford, BC Grayson Downing, UNH Jack Eichel, BU! Kevin Roy, NU Jerry Pollastrone, UNH Clark Donatelli, BU	Season 1990 1996 1990 1985 1997 1999 1999 2006 2007 2015 2016 2008 1985	4 4 5 4 4 4 4 4 5 4 6 3 4	7 7 7 6 6 6 6 6 6 6 5 5 5	Rk. 1. 2.	Robbie Russo, ND * Paul Kariya, Maine! Colin Hemingway, UNH Scott Savage, BC * Brady Keeper - Maine * Zach Aston-Reese, NU Peter Ferraro, Maine Chris Kelleher, BU * Cal Ingraham, Maine Jim Montgomery, Maine Glenn Stewart, UNH Chris Drury, BU Jayme Filipowicz, UNH Sean Collins, UNH	Season 2015 1993 2002 2017 2018 2016 1994 1998 1992 1993 1993 1996 1999 2005	6 4 4 4 6 2 3 4 4 4 4 4 4 4 4	8 7 7 6 6 6 6 6 6 6 6 6 6
1. 4. 6.	Jim Montgomery, Maine Robbie Russo, ND * Jack Eichel, BU! Chris Drury, BU Jay Pandolfo, BU Kevin Roy, NU Paul Kariya, Maine! Blake Bellefeuille, BC Brock Bradford, BC Nathan Gerbe, BC Ryan Flanigan, MC Marty McInnis, BC Nolan Stevens, NU C.J. Smith, UML Zach Aston-Reese, NU	Season (1993) 2015 2015 1996 1996 2016 1993 1999 2007 2008 2011 1990 2016 2017 2016	4 6 4 4 4 4 4 4 5 6 5 6	11 11 10 10 9 9 9 9 9 9 9 8 8 8	Rk. 1. 4.	Martin Robitaille, Maine Jay Pandolfo, BU Marty McInnis, BC Jon Morris, UML Eric Boguniecki, UNH Blake Bellefeuille, BC Jason Krog, UNH David Van der Gulik, BU Brock Bradford, BC Grayson Downing, UNH Jack Eichel, BU! Kevin Roy, NU Jerry Pollastrone, UNH Clark Donatelli, BU Gord Cruickshank, PC	Season 1990 1996 1990 1985 1997 1999 1999 2006 2007 2015 2016 2008 1985 1986	4 4 5 4 4 4 4 5 4 6 3 4	7 7 7 6 6 6 6 6 6 6 6 5 5 5 5 5	Rk. 1. 2.	Robbie Russo, ND * Paul Kariya, Maine! Colin Hemingway, UNH Scott Savage, BC * Brady Keeper - Maine * Zach Aston-Reese, NU Peter Ferraro, Maine Chris Kelleher, BU * Cal Ingraham, Maine Jim Montgomery, Maine Glenn Stewart, UNH Chris Drury, BU Jayme Filipowicz, UNH Sean Collins, UNH Brian Boyle, BC	Season 2015 1993 2002 2017 2018 2016 1994 1998 1992 1993 1993 1996 1999 2005 2007	6 4 4 4 6 2 3 4 4 4 4 4 4 4 4 4	8 7 7 6 6 6 6 6 6 6 6 6 6 6 6 6 6 6 6
1. 4. 6.	Jim Montgomery, Maine Robbie Russo, ND * Jack Eichel, BU! Chris Drury, BU Jay Pandolfo, BU Kevin Roy, NU Paul Kariya, Maine! Blake Bellefeuille, BC Brock Bradford, BC Nathan Gerbe, BC Ryan Flanigan, MC Marty McInnis, BC Nolan Stevens, NU C.J. Smith, UML Zach Aston-Reese, NU Evan Rodrigues, BU	Season (1993) 2015 2015 1996 1996 2016 1993 1999 2007 2008 2011 1990 2016 2017 2016 2015	4 6 4 4 4 4 4 4 5 6 6 4 4 4 4 4 4 4 4 4	11 11 10 10 9 9 9 9 9 9 9 8 8 8 8	Rk. 1. 4.	Martin Robitaille, Maine Jay Pandolfo, BU Marty McInnis, BC Jon Morris, UML Eric Boguniecki, UNH Blake Bellefeuille, BC Jason Krog, UNH David Van der Gulik, BU Brock Bradford, BC Grayson Downing, UNH Jack Eichel, BU! Kevin Roy, NU Jerry Pollastrone, UNH Clark Donatelli, BU Gord Cruickshank, PC Jim Montgomery, Maine	Season 1990 1996 1990 1985 1997 1999 1999 2006 2007 2015 2016 2008 1985 1986 1993	4 4 5 4 4 4 4 5 4 6 3 4 4	7 7 7 6 6 6 6 6 6 6 6 5 5 5 5 5 5	Rk. 1. 2.	Robbie Russo, ND * Paul Kariya, Maine! Colin Hemingway, UNH Scott Savage, BC * Brady Keeper - Maine * Zach Aston-Reese, NU Peter Ferraro, Maine Chris Kelleher, BU * Cal Ingraham, Maine Jim Montgomery, Maine Glenn Stewart, UNH Chris Drury, BU Jayme Filipowicz, UNH Sean Collins, UNH Brian Boyle, BC Nathan Gerbe, BC	Season 2015 1993 2002 2017 2018 2016 1994 1998 1992 1993 1993 1996 1999 2005 2007 2007	6 4 4 4 6 2 3 4 4 4 4 4 4 4 4 4 4	8 7 7 6 6 6 6 6 6 6 6 6 6 6 6 6 6 6 6
1. 4. 6.	Jim Montgomery, Maine Robbie Russo, ND * Jack Eichel, BU! Chris Drury, BU Jay Pandolfo, BU Kevin Roy, NU Paul Kariya, Maine! Blake Bellefeuille, BC Brock Bradford, BC Nathan Gerbe, BC Ryan Flanigan, MC Marty McInnis, BC Nolan Stevens, NU C.J. Smith, UML Zach Aston-Reese, NU Evan Rodrigues, BU Peter Schneider, ND	Season (1993) 2015 2015 1996 1996 2016 1993 1999 2007 2008 2011 1990 2016 2017 2016 2015 2015	4 6 4 4 4 4 4 5 6 5 6 4 6 4 6 6 6 6 6 6	11 11 10 10 9 9 9 9 9 9 9 8 8 8 8 8	Rk. 1. 4.	Martin Robitaille, Maine Jay Pandolfo, BU Marty McInnis, BC Jon Morris, UML Eric Boguniecki, UNH Blake Bellefeuille, BC Jason Krog, UNH David Van der Gulik, BU Brock Bradford, BC Grayson Downing, UNH Jack Eichel, BU! Kevin Roy, NU Jerry Pollastrone, UNH Clark Donatelli, BU Gord Cruickshank, PC Jim Montgomery, Maine Preston Callander, UNH	Season 1990 1996 1996 1990 1985 1997 1999 1999 2006 2007 2015 2016 2008 1985 1986 1993 2005	4 4 5 4 4 4 4 5 4 6 3 4 4 4 4	7 7 7 6 6 6 6 6 6 6 6 5 5 5 5 5 5 5 5 5	Rk. 1. 2.	Robbie Russo, ND * Paul Kariya, Maine! Colin Hemingway, UNH Scott Savage, BC * Brady Keeper - Maine * Zach Aston-Reese, NU Peter Ferraro, Maine Chris Kelleher, BU * Cal Ingraham, Maine Jim Montgomery, Maine Glenn Stewart, UNH Chris Drury, BU Jayme Filipowicz, UNH Sean Collins, UNH Brian Boyle, BC Nathan Gerbe, BC Brett Motherwell, BC *	Season 2015 1993 2002 2017 2018 2016 1994 1998 1992 1993 1993 1996 1999 2005 2007 2007	6 4 4 4 6 2 3 4 4 4 4 4 4 4 4 4 4 4 4 4 4 4 4 4 4	8 7 7 6 6 6 6 6 6 6 6 6 6 6 6 6 6 6 6 6
1. 4. 6.	Jim Montgomery, Maine Robbie Russo, ND * Jack Eichel, BU! Chris Drury, BU Jay Pandolfo, BU Kevin Roy, NU Paul Kariya, Maine! Blake Bellefeuille, BC Brock Bradford, BC Nathan Gerbe, BC Ryan Flanigan, MC Marty McInnis, BC Nolan Stevens, NU C.J. Smith, UML Zach Aston-Reese, NU Evan Rodrigues, BU Peter Schneider, ND Brady Shaw, UVM	Season (1993) 2015 2015 1996 1996 2016 1993 1999 2007 2008 2011 1990 2016 2017 2016 2015 2015 2015	4 6 4 4 4 4 4 5 6 5 6 7	11 11 10 10 9 9 9 9 9 9 9 9 8 8 8 8 8 8	Rk. 1. 4.	Martin Robitaille, Maine Jay Pandolfo, BU Marty McInnis, BC Jon Morris, UML Eric Boguniecki, UNH Blake Bellefeuille, BC Jason Krog, UNH David Van der Gulik, BU Brock Bradford, BC Grayson Downing, UNH Jack Eichel, BU! Kevin Roy, NU Jerry Pollastrone, UNH Clark Donatelli, BU Gord Cruickshank, PC Jim Montgomery, Maine Preston Callander, UNH Ryan Flanigan, MC	Season 1990 1996 1990 1985 1997 1999 1999 2006 2007 2015 2016 2008 1985 1986 1993 2005 2011	4 4 5 4 4 4 4 5 4 6 3 4 4 4 4 4 4 4 4 4 4 4 4 4 4 4 4 4	7 7 7 6 6 6 6 6 6 6 6 5 5 5 5 5 5 5 5 5	Rk. 1. 2.	Robbie Russo, ND * Paul Kariya, Maine! Colin Hemingway, UNH Scott Savage, BC * Brady Keeper - Maine * Zach Aston-Reese, NU Peter Ferraro, Maine Chris Kelleher, BU * Cal Ingraham, Maine Jim Montgomery, Maine Glenn Stewart, UNH Chris Drury, BU Jayme Filipowicz, UNH Sean Collins, UNH Brian Boyle, BC Nathan Gerbe, BC	Season 2015 1993 2002 2017 2018 2016 1994 1998 1992 1993 1993 1996 1999 2005 2007 2007	6 4 4 4 6 2 3 4 4 4 4 4 4 4 4 4 4	8 7 7 6 6 6 6 6 6 6 6 6 6 6 6 6 6 6 6
1. 4. 6.	Jim Montgomery, Maine Robbie Russo, ND * Jack Eichel, BU! Chris Drury, BU Jay Pandolfo, BU Kevin Roy, NU Paul Kariya, Maine! Blake Bellefeuille, BC Brock Bradford, BC Nathan Gerbe, BC Ryan Flanigan, MC Marty McInnis, BC Nolan Stevens, NU C.J. Smith, UML Zach Aston-Reese, NU Evan Rodrigues, BU Peter Schneider, ND Brady Shaw, UVM Brendan Bradley, UVM	Season(1993) 2015 2015 1996 1996 2016 1993 1999 2007 2008 2011 1990 2016 2017 2016 2015 2015 2015 2015	4 6 4 4 4 4 4 5 6 5 6 7 7	11 11 10 10 9 9 9 9 9 9 9 9 8 8 8 8 8 8 8	Rk. 1. 4.	Martin Robitaille, Maine Jay Pandolfo, BU Marty McInnis, BC Jon Morris, UML Eric Boguniecki, UNH Blake Bellefeuille, BC Jason Krog, UNH David Van der Gulik, BU Brock Bradford, BC Grayson Downing, UNH Jack Eichel, BU! Kevin Roy, NU Jerry Pollastrone, UNH Clark Donatelli, BU Gord Cruickshank, PC Jim Montgomery, Maine Preston Callander, UNH	Season 1990 1996 1996 1990 1985 1997 1999 1999 2006 2007 2015 2016 2008 1985 1986 1993 2005	4 4 5 4 4 4 4 5 4 6 3 4 4 4 4	7 7 7 6 6 6 6 6 6 6 6 5 5 5 5 5 5 5 5 5	Rk. 1. 2. 5.	Robbie Russo, ND * Paul Kariya, Maine! Colin Hemingway, UNH Scott Savage, BC * Brady Keeper - Maine * Zach Aston-Reese, NU Peter Ferraro, Maine Chris Kelleher, BU * Cal Ingraham, Maine Jim Montgomery, Maine Glenn Stewart, UNH Chris Drury, BU Jayme Filipowicz, UNH Sean Collins, UNH Brian Boyle, BC Nathan Gerbe, BC Brett Motherwell, BC *	Season 2015 1993 2002 2017 2018 2016 1994 1998 1992 1993 1993 1996 1999 2005 2007 2007 2014	6 4 4 4 6 2 3 4 4 4 4 4 4 4 4 4 4	8 7 7 6 6 6 6 6 6 6 6 6 6 6 6 6 6 6 6 6
1. 4. 6.	Jim Montgomery, Maine Robbie Russo, ND * Jack Eichel, BU! Chris Drury, BU Jay Pandolfo, BU Kevin Roy, NU Paul Kariya, Maine! Blake Bellefeuille, BC Brock Bradford, BC Nathan Gerbe, BC Ryan Flanigan, MC Marty McInnis, BC Nolan Stevens, NU C.J. Smith, UML Zach Aston-Reese, NU Evan Rodrigues, BU Peter Schneider, ND Brady Shaw, UVM Brendan Bradley, UVM Peter Ferraro, Maine	Season (1993) 2015 2015 1996 1996 2016 1993 1999 2007 2008 2011 1990 2016 2017 2016 2015 2015 2015 1994	4 6 4 4 4 4 4 5 6 6 7 7 2	11 11 10 10 9 9 9 9 9 9 9 9 8 8 8 8 8 8 8 8	Rk. 1. 4.	Martin Robitaille, Maine Jay Pandolfo, BU Marty McInnis, BC Jon Morris, UML Eric Boguniecki, UNH Blake Bellefeuille, BC Jason Krog, UNH David Van der Gulik, BU Brock Bradford, BC Grayson Downing, UNH Jack Eichel, BU! Kevin Roy, NU Jerry Pollastrone, UNH Clark Donatelli, BU Gord Cruickshank, PC Jim Montgomery, Maine Preston Callander, UNH Ryan Flanigan, MC	Season 1990 1996 1990 1985 1997 1999 1999 2006 2007 2015 2016 2008 1985 1986 1993 2005 2011	4 4 5 4 4 4 4 5 4 6 3 4 4 4 4 4 4 4 4 4 4 4 4 4 4 4 4 4	7 7 7 6 6 6 6 6 6 6 6 5 5 5 5 5 5 5 5 5	Rk. 1. 2. 5.	Name Robbie Russo, ND * Paul Kariya, Maine! Colin Hemingway, UNH Scott Savage, BC * Brady Keeper - Maine * Zach Aston-Reese, NU Peter Ferraro, Maine Chris Kelleher, BU * Cal Ingraham, Maine Jim Montgomery, Maine Glenn Stewart, UNH Chris Drury, BU Jayme Filipowicz, UNH Sean Collins, UNH Brian Boyle, BC Nathan Gerbe, BC Brett Motherwell, BC * T.J. Tynan, ND 9 TOURNAMENT SCORI Player, Team	Season 2015 1993 2002 2017 2018 2016 1994 1998 1992 1993 1993 1996 1999 2005 2007 2007 2014 ING LEA	6 4 4 4 6 2 3 4 4 4 4 4 4 4 4 4 4 6 7 7 8 8 8 8 8 8 8 8 8 8 8 8 8 8 8 8 8	8 7 7 7 6 6 6 6 6 6 6 6 6 6 6 6 6 6 6 6
1. 4. 6.	Jim Montgomery, Maine Robbie Russo, ND * Jack Eichel, BU! Chris Drury, BU Jay Pandolfo, BU Kevin Roy, NU Paul Kariya, Maine! Blake Bellefeuille, BC Brock Bradford, BC Nathan Gerbe, BC Ryan Flanigan, MC Marty McInnis, BC Nolan Stevens, NU C.J. Smith, UML Zach Aston-Reese, NU Evan Rodrigues, BU Peter Schneider, ND Brady Shaw, UVM Brendan Bradley, UVM Peter Ferraro, Maine Brady Kramer, PC	Season (1993) 2015 2015 1996 1996 2016 1993 1999 2007 2008 2011 1990 2016 2015 2015 2015 2015 1994 1995	4 6 4 4 4 4 4 5 6 5 6 7 7 2 3	11 11 10 10 9 9 9 9 9 9 9 9 8 8 8 8 8 8 8 8 8	Rk. 1. 4.	Martin Robitaille, Maine Jay Pandolfo, BU Marty McInnis, BC Jon Morris, UML Eric Boguniecki, UNH Blake Bellefeuille, BC Jason Krog, UNH David Van der Gulik, BU Brock Bradford, BC Grayson Downing, UNH Jack Eichel, BU! Kevin Roy, NU Jerry Pollastrone, UNH Clark Donatelli, BU Gord Cruickshank, PC Jim Montgomery, Maine Preston Callander, UNH Ryan Flanigan, MC	Season 1990 1996 1990 1985 1997 1999 1999 2006 2007 2015 2016 2008 1985 1986 1993 2005 2011	4 4 5 4 4 4 4 5 4 6 3 4 4 4 4 4 4 4 4 4 4 4 4 4 4 4 4 4	7 7 7 6 6 6 6 6 6 6 6 5 5 5 5 5 5 5 5 5	Rk. 1. 2. 5. 201 Rk. 1. 1.	Robbie Russo, ND * Paul Kariya, Maine! Colin Hemingway, UNH Scott Savage, BC * Brady Keeper - Maine * Zach Aston-Reese, NU Peter Ferraro, Maine Chris Kelleher, BU * Cal Ingraham, Maine Jim Montgomery, Maine Glenn Stewart, UNH Chris Drury, BU Jayme Filipowicz, UNH Sean Collins, UNH Brian Boyle, BC Nathan Gerbe, BC Brett Motherwell, BC * T.J. Tynan, ND 9 TOURNAMENT SCORI Player, Team Logan Hutsko, BC	Season 2015 1993 2002 2017 2018 2016 1994 1998 1992 1993 1993 1996 1999 2005 2007 2007 2014 ING LEA GP	6 4 4 4 6 2 3 4 4 4 4 4 4 4 4 4 4 7 7 8 8 8 8 8 8 8 8	8 7 7 7 6 6 6 6 6 6 6 6 6 6 6 6 6 6 6 6
1. 4. 6.	Jim Montgomery, Maine Robbie Russo, ND * Jack Eichel, BU! Chris Drury, BU Jay Pandolfo, BU Kevin Roy, NU Paul Kariya, Maine! Blake Bellefeuille, BC Brock Bradford, BC Nathan Gerbe, BC Ryan Flanigan, MC Marty McInnis, BC Nolan Stevens, NU C.J. Smith, UML Zach Aston-Reese, NU Evan Rodrigues, BU Peter Schneider, ND Brady Shaw, UVM Brendan Bradley, UVM Peter Ferraro, Maine Brady Kramer, PC Cal Ingraham, Maine	Season (1993) 2015 2015 1996 1996 2016 1993 1999 2007 2008 2011 1990 2016 2017 2016 2015 2015 2015 1994	4 6 4 4 4 4 4 5 6 6 7 7 2	11 11 10 10 9 9 9 9 9 9 9 8 8 8 8 8 8 8 8 8 8 8	Rk. 1. 4.	Martin Robitaille, Maine Jay Pandolfo, BU Marty McInnis, BC Jon Morris, UML Eric Boguniecki, UNH Blake Bellefeuille, BC Jason Krog, UNH David Van der Gulik, BU Brock Bradford, BC Grayson Downing, UNH Jack Eichel, BU! Kevin Roy, NU Jerry Pollastrone, UNH Clark Donatelli, BU Gord Cruickshank, PC Jim Montgomery, Maine Preston Callander, UNH Ryan Flanigan, MC	Season 1990 1996 1990 1985 1997 1999 1999 2006 2007 2015 2016 2008 1985 1986 1993 2005 2011	4 4 5 4 4 4 4 5 4 6 3 4 4 4 4 4 4 4 4 4 4 4 4 4 4 4 4 4	7 7 7 6 6 6 6 6 6 6 6 5 5 5 5 5 5 5 5 5	Rk. 1. 2. 5. 201 Rk. 1. 2.	Robbie Russo, ND * Paul Kariya, Maine! Colin Hemingway, UNH Scott Savage, BC * Brady Keeper - Maine * Zach Aston-Reese, NU Peter Ferraro, Maine Chris Kelleher, BU * Cal Ingraham, Maine Jim Montgomery, Maine Glenn Stewart, UNH Chris Drury, BU Jayme Filipowicz, UNH Brian Boyle, BC Nathan Gerbe, BC Brett Motherwell, BC * T.J. Tynan, ND 9 TOURNAMENT SCORI Player, Team Logan Hutsko, BC Jacob Pritchard, UMass	Season 2015 1993 2002 2017 2018 2016 1994 1998 1992 1993 1993 1996 1999 2005 2007 2007 2007 2014 NG LEA GP 5 3	6 4 4 4 4 4 4 4 4 4 4 4 4 4 4 4 4 4 4 4	8 7 7 7 6 6 6 6 6 6 6 6 6 6 6 6 6 6 6 6
1. 4. 6.	Jim Montgomery, Maine Robbie Russo, ND * Jack Eichel, BU! Chris Drury, BU Jay Pandolfo, BU Kevin Roy, NU Paul Kariya, Maine! Blake Bellefeuille, BC Brock Bradford, BC Nathan Gerbe, BC Ryan Flanigan, MC Marty McInnis, BC Nolan Stevens, NU C.J. Smith, UML Zach Aston-Reese, NU Evan Rodrigues, BU Peter Schneider, ND Brady Shaw, UVM Brendan Bradley, UVM Peter Ferraro, Maine Brady Kramer, PC Cal Ingraham, Maine Bob LaChance, BU	Season(1993) 2015 2015 1996 1996 2016 1993 1999 2007 2008 2011 1990 2016 2017 2016 2015 2015 2015 2015 1994 1995 1993	4 6 4 4 4 4 4 5 6 5 6 7 7 2 3 4	11 11 10 10 9 9 9 9 9 9 9 9 8 8 8 8 8 8 8 8 8	Rk. 1. 4.	Martin Robitaille, Maine Jay Pandolfo, BU Marty McInnis, BC Jon Morris, UML Eric Boguniecki, UNH Blake Bellefeuille, BC Jason Krog, UNH David Van der Gulik, BU Brock Bradford, BC Grayson Downing, UNH Jack Eichel, BU! Kevin Roy, NU Jerry Pollastrone, UNH Clark Donatelli, BU Gord Cruickshank, PC Jim Montgomery, Maine Preston Callander, UNH Ryan Flanigan, MC	Season 1990 1996 1990 1985 1997 1999 1999 2006 2007 2015 2016 2008 1985 1986 1993 2005 2011	4 4 5 4 4 4 4 5 4 6 3 4 4 4 4 4 4 4 4 4 4 4 4 4 4 4 4 4	7 7 7 6 6 6 6 6 6 6 6 5 5 5 5 5 5 5 5 5	Rk. 1. 2. 5. 201 Rk. 1. 1.	Robbie Russo, ND * Paul Kariya, Maine! Colin Hemingway, UNH Scott Savage, BC * Brady Keeper - Maine * Zach Aston-Reese, NU Peter Ferraro, Maine Chris Kelleher, BU * Cal Ingraham, Maine Jim Montgomery, Maine Glenn Stewart, UNH Chris Drury, BU Jayme Filipowicz, UNH Sean Collins, UNH Brian Boyle, BC Nathan Gerbe, BC Brett Motherwell, BC * T.J. Tynan, ND 9 TOURNAMENT SCORI Player, Team Logan Hutsko, BC Jacob Pritchard, UMass Joel Farabee, BU!	Season 2015 1993 2002 2017 2018 2016 1994 1998 1992 1993 1993 1996 1999 2005 2007 2007 2014 ING LEA GP 5 3 3	6 4 4 4 4 4 4 4 4 4 4 4 4 4 4 4 4 4 4 4	8 7 7 7 6 6 6 6 6 6 6 6 6 6 6 6 6 6 6 6
1. 4. 6.	Jim Montgomery, Maine Robbie Russo, ND * Jack Eichel, BU! Chris Drury, BU Jay Pandolfo, BU Kevin Roy, NU Paul Kariya, Maine! Blake Bellefeuille, BC Brock Bradford, BC Nathan Gerbe, BC Ryan Flanigan, MC Marty McInnis, BC Nolan Stevens, NU C.J. Smith, UML Zach Aston-Reese, NU Evan Rodrigues, BU Peter Schneider, ND Brady Shaw, UVM Brendan Bradley, UVM Peter Ferraro, Maine Brady Kramer, PC Cal Ingraham, Maine	Season (1993) 2015 2015 1996 2016 1993 1999 2007 2008 2011 1990 2016 2015 2015 2015 2015 1994 1995 1993 1996	4 6 4 4 4 4 4 5 6 5 6 7 7 2 3 4 4 4	11 11 10 10 9 9 9 9 9 9 9 9 8 8 8 8 8 8 8 8 8 8 8	Rk. 1. 4.	Martin Robitaille, Maine Jay Pandolfo, BU Marty McInnis, BC Jon Morris, UML Eric Boguniecki, UNH Blake Bellefeuille, BC Jason Krog, UNH David Van der Gulik, BU Brock Bradford, BC Grayson Downing, UNH Jack Eichel, BU! Kevin Roy, NU Jerry Pollastrone, UNH Clark Donatelli, BU Gord Cruickshank, PC Jim Montgomery, Maine Preston Callander, UNH Ryan Flanigan, MC	Season 1990 1996 1990 1985 1997 1999 1999 2006 2007 2015 2016 2008 1985 1986 1993 2005 2011	4 4 5 4 4 4 4 5 4 6 3 4 4 4 4 4 4 4 4 4 4 4 4 4 4 4 4 4	7 7 7 6 6 6 6 6 6 6 6 5 5 5 5 5 5 5 5 5	Rk. 1. 2. 5. 201 Rk. 1. 2.	Robbie Russo, ND * Paul Kariya, Maine! Colin Hemingway, UNH Scott Savage, BC * Brady Keeper - Maine * Zach Aston-Reese, NU Peter Ferraro, Maine Chris Kelleher, BU * Cal Ingraham, Maine Jim Montgomery, Maine Glenn Stewart, UNH Chris Drury, BU Jayme Filipowicz, UNH Sean Collins, UNH Brian Boyle, BC Nathan Gerbe, BC Brett Motherwell, BC * T.J. Tynan, ND 9 TOURNAMENT SCORI Player, Team Logan Hutsko, BC Jacob Pritchard, UMass Joel Farabee, BU! Bobby Trivigno, UMass	Season 2015 1993 2002 2017 2018 2016 1994 1998 1992 1993 1993 1996 1999 2005 2007 2007 2014 ING LEA GP 5 3 3 3 3	6 4 4 4 4 4 4 4 4 4 4 4 4 4 4 4 4 4 4 4	8 7 7 7 6 6 6 6 6 6 6 6 6 6 6 6 6 6 6 6
1. 4. 6.	Jim Montgomery, Maine Robbie Russo, ND * Jack Eichel, BU! Chris Drury, BU Jay Pandolfo, BU Kevin Roy, NU Paul Kariya, Maine! Blake Bellefeuille, BC Brock Bradford, BC Nathan Gerbe, BC Ryan Flanigan, MC Marty McInnis, BC Nolan Stevens, NU C.J. Smith, UML Zach Aston-Reese, NU Evan Rodrigues, BU Peter Schneider, ND Brady Shaw, UVM Brendan Bradley, UVM Peter Ferraro, Maine Brady Kramer, PC Cal Ingraham, Maine Bob LaChance, BU Jason Krog, UNH	Season (1993) 2015 2015 1996 2016 2007 2008 2011 1990 2016 2015 2015 2015 2015 2015 1994 1995 1993 1996 1997	4 6 4 4 4 4 4 5 6 5 6 7 7 2 3 4 4 4 4	11 11 10 10 9 9 9 9 9 9 9 8 8 8 8 8 8 8 8 8 8 8 8	Rk. 1. 4.	Martin Robitaille, Maine Jay Pandolfo, BU Marty McInnis, BC Jon Morris, UML Eric Boguniecki, UNH Blake Bellefeuille, BC Jason Krog, UNH David Van der Gulik, BU Brock Bradford, BC Grayson Downing, UNH Jack Eichel, BU! Kevin Roy, NU Jerry Pollastrone, UNH Clark Donatelli, BU Gord Cruickshank, PC Jim Montgomery, Maine Preston Callander, UNH Ryan Flanigan, MC	Season 1990 1996 1990 1985 1997 1999 1999 2006 2007 2015 2016 2008 1985 1986 1993 2005 2011	4 4 5 4 4 4 4 5 4 6 3 4 4 4 4 4 4 4 4 4 4 4 4 4 4 4 4 4	7 7 7 6 6 6 6 6 6 6 6 5 5 5 5 5 5 5 5 5	Rk. 1. 2. 5. 201 Rk. 1. 2.	Name Robbie Russo, ND * Paul Kariya, Maine! Colin Hemingway, UNH Scott Savage, BC * Brady Keeper - Maine * Zach Aston-Reese, NU Peter Ferraro, Maine Chris Kelleher, BU * Cal Ingraham, Maine Jim Montgomery, Maine Glenn Stewart, UNH Chris Drury, BU Jayme Filipowicz, UNH Brian Boyle, BC Nathan Gerbe, BC Brett Motherwell, BC * T.J. Tynan, ND 9 TOURNAMENT SCORI Player, Team Logan Hutsko, BC Jacob Pritchard, UMass Joel Farabee, BU! Bobby Trivigno, UMass Jack Dugan, PC!	Season 2015 1993 2002 2017 2018 2016 1994 1998 1992 1993 1993 1996 1999 2005 2007 2007 2014 ING LEA GP 5 3 3	6 4 4 4 4 4 4 4 4 4 4 4 4 4 4 4 4 4 4 4	8 7 7 7 6 6 6 6 6 6 6 6 6 6 6 6 6 6 6 6
1. 4. 6.	Jim Montgomery, Maine Robbie Russo, ND * Jack Eichel, BU! Chris Drury, BU Jay Pandolfo, BU Kevin Roy, NU Paul Kariya, Maine! Blake Bellefeuille, BC Brock Bradford, BC Nathan Gerbe, BC Ryan Flanigan, MC Marty McInnis, BC Nolan Stevens, NU C.J. Smith, UML Zach Aston-Reese, NU Evan Rodrigues, BU Peter Schneider, ND Brady Shaw, UVM Brendan Bradley, UVM Peter Ferraro, Maine Brady Kramer, PC Cal Ingraham, Maine Bob LaChance, BU Jason Krog, UNH	Seasone 1993 2015 2015 1996 1996 2016 1993 1999 2007 2008 2011 1990 2016 2017 2016 2015 2015 2015 1994 1995 1993 1996 1997	4 6 4 4 4 4 4 5 6 5 6 6 7 7 2 3 4 4 4 4 4 4 4 4 4 4 4 4 4 4 4 4 4 4	11 11 10 10 9 9 9 9 9 9 9 9 8 8 8 8 8 8 8 8 8 8 8	Rk. 1. 4.	Martin Robitaille, Maine Jay Pandolfo, BU Marty McInnis, BC Jon Morris, UML Eric Boguniecki, UNH Blake Bellefeuille, BC Jason Krog, UNH David Van der Gulik, BU Brock Bradford, BC Grayson Downing, UNH Jack Eichel, BU! Kevin Roy, NU Jerry Pollastrone, UNH Clark Donatelli, BU Gord Cruickshank, PC Jim Montgomery, Maine Preston Callander, UNH Ryan Flanigan, MC	Season 1990 1996 1990 1985 1997 1999 1999 2006 2007 2015 2016 2008 1985 1986 1993 2005 2011	4 4 5 4 4 4 4 5 4 6 3 4 4 4 4 4 4 4 4 4 4 4 4 4 4 4 4 4	7 7 7 6 6 6 6 6 6 6 6 5 5 5 5 5 5 5 5 5	Rk. 1. 2. 5. 201 Rk. 1. 2.	Name Robbie Russo, ND * Paul Kariya, Maine! Colin Hemingway, UNH Scott Savage, BC * Brady Keeper - Maine * Zach Aston-Reese, NU Peter Ferraro, Maine Chris Kelleher, BU * Cal Ingraham, Maine Jim Montgomery, Maine Glenn Stewart, UNH Chris Drury, BU Jayme Filipowicz, UNH Brian Boyle, BC Nathan Gerbe, BC Brett Motherwell, BC * T.J. Tynan, ND 9 TOURNAMENT SCORI Player, Team Logan Hutsko, BC Jacob Pritchard, UMass Joel Farabee, BU! Bobby Trivigno, UMass Jack Dugan, PC! Brandon Hawkins, NU Patrick Curry, BU	Season 2015 1993 2002 2017 2018 2016 1994 1998 1992 1993 1993 1996 1999 2005 2007 2007 2014 ING LEA GP 5 3 3 3 3 4 4	6 4 4 4 4 4 4 4 4 4 4 4 4 4 4 4 4 4 4 4	8 7 7 7 6 6 6 6 6 6 6 6 6 6 6 6 6 6 6 6
1. 4. 6.	Jim Montgomery, Maine Robbie Russo, ND * Jack Eichel, BU! Chris Drury, BU Jay Pandolfo, BU Kevin Roy, NU Paul Kariya, Maine! Blake Bellefeuille, BC Brock Bradford, BC Nathan Gerbe, BC Ryan Flanigan, MC Marty McInnis, BC Nolan Stevens, NU C.J. Smith, UML Zach Aston-Reese, NU Evan Rodrigues, BU Peter Schneider, ND Brady Shaw, UVM Peter Ferraro, Maine Brady Kramer, PC Cal Ingraham, Maine Bob LaChance, BU Jason Krog, UNH Darren Haydar, UNH	Season (1993) 2015 2015 1996 1996 2016 1993 1999 2007 2008 2011 1990 2016 2015 2015 2015 2015 1994 1995 1993 1996 1997 1999 2002	4 6 4 4 4 4 4 5 6 5 6 6 7 7 2 3 4 4 4 4 4 4 4 4 4 4 4 4 4 4 4 4 4 4	11 11 10 10 9 9 9 9 9 9 9 9 8 8 8 8 8 8 8 8 8 8 8	Rk. 1. 4.	Martin Robitaille, Maine Jay Pandolfo, BU Marty McInnis, BC Jon Morris, UML Eric Boguniecki, UNH Blake Bellefeuille, BC Jason Krog, UNH David Van der Gulik, BU Brock Bradford, BC Grayson Downing, UNH Jack Eichel, BU! Kevin Roy, NU Jerry Pollastrone, UNH Clark Donatelli, BU Gord Cruickshank, PC Jim Montgomery, Maine Preston Callander, UNH Ryan Flanigan, MC	Season 1990 1996 1990 1985 1997 1999 1999 2006 2007 2015 2016 2008 1985 1986 1993 2005 2011	4 4 5 4 4 4 4 5 4 6 3 4 4 4 4 4 4 4 4 4 4 4 4 4 4 4 4 4	7 7 7 6 6 6 6 6 6 6 6 5 5 5 5 5 5 5 5 5	Rk. 1. 2. 5. 201 Rk. 1. 2.	Robbie Russo, ND * Paul Kariya, Maine! Colin Hemingway, UNH Scott Savage, BC * Brady Keeper - Maine * Zach Aston-Reese, NU Peter Ferraro, Maine Chris Kelleher, BU * Cal Ingraham, Maine Jim Montgomery, Maine Glenn Stewart, UNH Chris Drury, BU Jayme Filipowicz, UNH Sean Collins, UNH Brian Boyle, BC Nathan Gerbe, BC Brett Motherwell, BC * T.J. Tynan, ND 9 TOURNAMENT SCORI Player, Team Logan Hutsko, BC Jacob Pritchard, UMass Joel Farabee, BU! Bobby Trivigno, UMass Jack Dugan, PC! Brandon Hawkins, NU Patrick Curry, BU David Cotton, BC	Season 2015 1993 2002 2017 2018 2016 1994 1998 1992 1993 1996 1999 2005 2007 2007 2014 ING LEA GP 5 3 3 3 3 4 4 5	6 4 4 4 4 4 4 4 4 4 4 4 4 4 4 4 4 4 4 4	8 7 7 7 6 6 6 6 6 6 6 6 6 6 6 6 6 1-5-5-7-4-6-1-5-5-2-5-5-3-5-3-2-5
1. 4. 6.	Jim Montgomery, Maine Robbie Russo, ND * Jack Eichel, BU! Chris Drury, BU Jay Pandolfo, BU Kevin Roy, NU Paul Kariya, Maine! Blake Bellefeuille, BC Brock Bradford, BC Nathan Gerbe, BC Ryan Flanigan, MC Marty McInnis, BC Nolan Stevens, NU C.J. Smith, UML Zach Aston-Reese, NU Evan Rodrigues, BU Peter Schneider, ND Brady Shaw, UVM Brendan Bradley, UVM Peter Ferraro, Maine Brady Kramer, PC Cal Ingraham, Maine Bob LaChance, BU Jason Krog, UNH Darren Haydar, UNH Colin Hemingway, UNH	Season (1993) 2015 2015 1996 1996 2016 1993 1999 2007 2008 2011 1990 2016 2015 2015 2015 2015 1994 1995 1993 1996 1997 1999 2002 2002	4 6 4 4 4 4 4 5 6 5 6 6 7 7 7 2 3 3 4 4 4 4 4 4 4 4 4 4 4 4 4 4 4 4 4	11 11 10 10 9 9 9 9 9 9 9 9 8 8 8 8 8 8 8 8 8 8 8	Rk. 1. 4.	Martin Robitaille, Maine Jay Pandolfo, BU Marty McInnis, BC Jon Morris, UML Eric Boguniecki, UNH Blake Bellefeuille, BC Jason Krog, UNH David Van der Gulik, BU Brock Bradford, BC Grayson Downing, UNH Jack Eichel, BU! Kevin Roy, NU Jerry Pollastrone, UNH Clark Donatelli, BU Gord Cruickshank, PC Jim Montgomery, Maine Preston Callander, UNH Ryan Flanigan, MC	Season 1990 1996 1990 1985 1997 1999 1999 2006 2007 2015 2016 2008 1985 1986 1993 2005 2011	4 4 5 4 4 4 4 5 4 6 3 4 4 4 4 4 4 4 4 4 4 4 4 4 4 4 4 4	7 7 7 6 6 6 6 6 6 6 6 5 5 5 5 5 5 5 5 5	Rk. 1. 2. 5. 201 Rk. 1. 2.	Robbie Russo, ND * Paul Kariya, Maine! Colin Hemingway, UNH Scott Savage, BC * Brady Keeper - Maine * Zach Aston-Reese, NU Peter Ferraro, Maine Chris Kelleher, BU * Cal Ingraham, Maine Jim Montgomery, Maine Glenn Stewart, UNH Chris Drury, BU Jayme Filipowicz, UNH Brian Boyle, BC Nathan Gerbe, BC Brett Motherwell, BC * T.J. Tynan, ND 9 TOURNAMENT SCORI Player, Team Logan Hutsko, BC Jacob Pritchard, UMass Joel Farabee, BU! Bobby Trivigno, UMass Jack Dugan, PC! Brandon Hawkins, NU Patrick Curry, BU David Cotton, BC Michael Kim, BC *	Season 2015 1993 2002 2017 2018 2016 1994 1998 1992 1993 1993 1996 1999 2005 2007 2007 2014 ING LEA GP 5 3 3 3 4 4 5 5 5	6 4 4 4 4 4 4 4 4 4 4 4 4 4 4 4 4 4 4 4	8 7 7 7 6 6 6 6 6 6 6 6 6 6 6 6 6 6 6 6
1. 4. 6.	Jim Montgomery, Maine Robbie Russo, ND * Jack Eichel, BU! Chris Drury, BU Jay Pandolfo, BU Kevin Roy, NU Paul Kariya, Maine! Blake Bellefeuille, BC Brock Bradford, BC Nathan Gerbe, BC Ryan Flanigan, MC Marty McInnis, BC Nolan Stevens, NU C.J. Smith, UML Zach Aston-Reese, NU Evan Rodrigues, BU Peter Schneider, ND Brady Shaw, UVM Brendan Bradley, UVM Peter Ferraro, Maine Brady Kramer, PC Cal Ingraham, Maine Bob LaChance, BU Jason Krog, UNH Jason Krog, UNH Colin Hemingway, UNH Preston Callander, UNH David Van der Gulik, BU Brian Boyle, BC	Season (1993) 2015 2015 1996 1996 2016 1993 1999 2007 2008 2011 1990 2016 2015 2015 2015 2015 1994 1995 1993 1996 1997 1999 2002 2002 2005 2006 2007	4 6 4 4 4 4 4 5 6 5 6 7 7 7 2 3 3 4 4 4 4 4 4 4 4 4 4 4 4 4 4 4 4 4	11 11 10 10 9 9 9 9 9 9 9 9 8 8 8 8 8 8 8 8 8 8 8	Rk. 1. 4.	Martin Robitaille, Maine Jay Pandolfo, BU Marty McInnis, BC Jon Morris, UML Eric Boguniecki, UNH Blake Bellefeuille, BC Jason Krog, UNH David Van der Gulik, BU Brock Bradford, BC Grayson Downing, UNH Jack Eichel, BU! Kevin Roy, NU Jerry Pollastrone, UNH Clark Donatelli, BU Gord Cruickshank, PC Jim Montgomery, Maine Preston Callander, UNH Ryan Flanigan, MC	Season 1990 1996 1990 1985 1997 1999 1999 2006 2007 2015 2016 2008 1985 1986 1993 2005 2011	4 4 5 4 4 4 4 5 4 6 3 4 4 4 4 4 4 4 4 4 4 4 4 4 4 4 4 4	7 7 7 6 6 6 6 6 6 6 6 5 5 5 5 5 5 5 5 5	201 Rk. 1. 2. 3.	Robbie Russo, ND * Paul Kariya, Maine! Colin Hemingway, UNH Scott Savage, BC * Brady Keeper - Maine * Zach Aston-Reese, NU Peter Ferraro, Maine Chris Kelleher, BU * Cal Ingraham, Maine Jim Montgomery, Maine Glenn Stewart, UNH Chris Drury, BU Jayme Filipowicz, UNH Brian Boyle, BC Nathan Gerbe, BC Brett Motherwell, BC * T.J. Tynan, ND 9 TOURNAMENT SCORI Player, Team Logan Hutsko, BC Jacob Pritchard, UMass Joel Farabee, BU! Bobby Trivigno, UMass Jack Dugan, PC! Brandon Hawkins, NU Patrick Curry, BU David Cotton, BC Michael Kim, BC * Julius Mattila, BC	Season 2015 1993 2002 2017 2018 2016 1994 1998 1992 1993 1993 1996 1999 2005 2007 2007 2007 2014 NG LEA GP 5 3 3 3 4 4 5 5 5	6 4 4 4 4 4 4 4 4 4 4 4 4 4 4 4 4 4 4 4	8 7 7 7 6 6 6 6 6 6 6 6 6 6 6 6 6 6 6 6
1. 4. 6.	Jim Montgomery, Maine Robbie Russo, ND * Jack Eichel, BU! Chris Drury, BU Jay Pandolfo, BU Kevin Roy, NU Paul Kariya, Maine! Blake Bellefeuille, BC Brock Bradford, BC Nathan Gerbe, BC Ryan Flanigan, MC Marty McInnis, BC Nolan Stevens, NU C.J. Smith, UML Zach Aston-Reese, NU Evan Rodrigues, BU Peter Schneider, ND Brady Shaw, UVM Brendan Bradley, UVM Peter Ferraro, Maine Brady Kramer, PC Cal Ingraham, Maine Bob LaChance, BU Jason Krog, UNH Darren Haydar, UNH Colin Hemingway, UNH Preston Callander, UNH David Van der Gulik, BU Brian Boyle, BC Benn Ferriero, BC	Season (1993) 2015 2015 1996 1996 2016 1993 1999 2007 2008 2011 1990 2016 2017 2016 2015 2015 2015 1994 1995 1993 1996 1997 1999 2002 2002 2005 2006 2007 2007	4 6 4 4 4 4 4 4 5 6 5 6 6 7 7 7 2 3 3 4 4 4 4 4 4 4 4 4 4 4 4 4 4 4 4 4	11 11 10 10 9 9 9 9 9 9 9 9 8 8 8 8 8 8 8 8 8 8 8	Rk. 1. 4.	Martin Robitaille, Maine Jay Pandolfo, BU Marty McInnis, BC Jon Morris, UML Eric Boguniecki, UNH Blake Bellefeuille, BC Jason Krog, UNH David Van der Gulik, BU Brock Bradford, BC Grayson Downing, UNH Jack Eichel, BU! Kevin Roy, NU Jerry Pollastrone, UNH Clark Donatelli, BU Gord Cruickshank, PC Jim Montgomery, Maine Preston Callander, UNH Ryan Flanigan, MC Kevin Goumas, UNH	Season 1990 1996 1990 1985 1997 1999 1999 2006 2007 2015 2016 2008 1985 1986 1993 2005 2011	4 4 5 4 4 4 4 5 4 6 3 4 4 4 4 4 4 4 4 4 4 4 4 4 4 4 4 4	7 7 7 6 6 6 6 6 6 6 6 5 5 5 5 5 5 5 5 5	201 Rk. 1. 2. 3.	Robbie Russo, ND * Paul Kariya, Maine! Colin Hemingway, UNH Scott Savage, BC * Brady Keeper - Maine * Zach Aston-Reese, NU Peter Ferraro, Maine Chris Kelleher, BU * Cal Ingraham, Maine Jim Montgomery, Maine Glenn Stewart, UNH Chris Drury, BU Jayme Filipowicz, UNH Brian Boyle, BC Nathan Gerbe, BC Brett Motherwell, BC * T.J. Tynan, ND 9 TOURNAMENT SCORI Player, Team Logan Hutsko, BC Jacob Pritchard, UMass Joel Farabee, BU! Bobby Trivigno, UMass Jack Dugan, PC! Brandon Hawkins, NU Patrick Curry, BU David Cotton, BC Michael Kim, BC * Julius Mattila, BC Cale Makar, UMass *	Season 2015 1993 2002 2017 2018 2016 1994 1998 1992 1993 1993 1996 1999 2005 2007 2007 2014 ING LEA GP 5 3 3 3 4 4 5 5 5 5 3	6 4 4 4 4 4 4 4 4 4 4 4 4 4 4 4 4 4 4 4	8 7 7 7 6 6 6 6 6 6 6 6 6 6 6 6 6 6 6 6
1. 4. 6.	Jim Montgomery, Maine Robbie Russo, ND * Jack Eichel, BU! Chris Drury, BU Jay Pandolfo, BU Kevin Roy, NU Paul Kariya, Maine! Blake Bellefeuille, BC Brock Bradford, BC Nathan Gerbe, BC Ryan Flanigan, MC Marty McInnis, BC Nolan Stevens, NU C.J. Smith, UML Zach Aston-Reese, NU Evan Rodrigues, BU Peter Schneider, ND Brady Shaw, UVM Brendan Bradley, UVM Peter Ferraro, Maine Brady Kramer, PC Cal Ingraham, Maine Bob LaChance, BU Jason Krog, UNH Jason Krog, UNH Colin Hemingway, UNH Preston Callander, UNH David Van der Gulik, BU Brian Boyle, BC	Season (1993) 2015 2015 1996 1996 2016 1993 1999 2007 2008 2011 1990 2016 2015 2015 2015 2015 1994 1995 1993 1996 1997 1999 2002 2002 2005 2006 2007	4 6 4 4 4 4 4 4 5 6 5 6 7 7 7 2 3 3 4 4 4 4 4 4 4 4 4 4 4 4 4 4 4 4 4	11 11 10 10 9 9 9 9 9 9 9 9 8 8 8 8 8 8 8 8 8 8 8	Rk. 1. 4.	Martin Robitaille, Maine Jay Pandolfo, BU Marty McInnis, BC Jon Morris, UML Eric Boguniecki, UNH Blake Bellefeuille, BC Jason Krog, UNH David Van der Gulik, BU Brock Bradford, BC Grayson Downing, UNH Jack Eichel, BU! Kevin Roy, NU Jerry Pollastrone, UNH Clark Donatelli, BU Gord Cruickshank, PC Jim Montgomery, Maine Preston Callander, UNH Ryan Flanigan, MC Kevin Goumas, UNH	Season 1990 1996 1990 1985 1997 1999 1999 2006 2007 2015 2016 2008 1985 1986 1993 2005 2011	4 4 5 4 4 4 4 5 4 6 3 4 4 4 4 4 4 4 4 4 4 4 4 4 4 4 4 4	7 7 7 6 6 6 6 6 6 6 6 5 5 5 5 5 5 5 5 5	201 Rk. 1. 2. 3.	Robbie Russo, ND * Paul Kariya, Maine! Colin Hemingway, UNH Scott Savage, BC * Brady Keeper - Maine * Zach Aston-Reese, NU Peter Ferraro, Maine Chris Kelleher, BU * Cal Ingraham, Maine Jim Montgomery, Maine Glenn Stewart, UNH Chris Drury, BU Jayme Filipowicz, UNH Brian Boyle, BC Nathan Gerbe, BC Brett Motherwell, BC * T.J. Tynan, ND 9 TOURNAMENT SCORI Player, Team Logan Hutsko, BC Jacob Pritchard, UMass Joel Farabee, BU! Bobby Trivigno, UMass Jack Dugan, PC! Brandon Hawkins, NU Patrick Curry, BU David Cotton, BC Michael Kim, BC * Julius Mattila, BC	Season 2015 1993 2002 2017 2018 2016 1994 1998 1992 1993 1993 1996 1999 2005 2007 2007 2007 2014 NG LEA GP 5 3 3 3 4 4 5 5 5	6 4 4 4 4 4 4 4 4 4 4 4 4 4 4 4 4 4 4 4	8 7 7 7 6 6 6 6 6 6 6 6 6 6 6 6 6 6 6 6
1. 4. 6.	Jim Montgomery, Maine Robbie Russo, ND * Jack Eichel, BU! Chris Drury, BU Jay Pandolfo, BU Kevin Roy, NU Paul Kariya, Maine! Blake Bellefeuille, BC Brock Bradford, BC Nathan Gerbe, BC Ryan Flanigan, MC Marty McInnis, BC Nolan Stevens, NU C.J. Smith, UML Zach Aston-Reese, NU Evan Rodrigues, BU Peter Schneider, ND Brady Shaw, UVM Brendan Bradley, UVM Peter Ferraro, Maine Brady Kramer, PC Cal Ingraham, Maine Bob LaChance, BU Jason Krog, UNH Darren Haydar, UNH Colin Hemingway, UNH Preston Callander, UNH David Van der Gulik, BU Brian Boyle, BC Benn Ferriero, BC	Season (1993) 2015 2015 1996 1996 2016 1993 1999 2007 2008 2011 1990 2016 2017 2016 2015 2015 2015 1994 1995 1993 1996 1997 1999 2002 2002 2005 2006 2007 2007	4 6 4 4 4 4 4 4 5 6 5 6 6 7 7 7 2 3 3 4 4 4 4 4 4 4 4 4 4 4 4 4 4 4 4 4	11 11 10 10 9 9 9 9 9 9 9 9 8 8 8 8 8 8 8 8 8 8 8	Rk. 1. 4.	Martin Robitaille, Maine Jay Pandolfo, BU Marty McInnis, BC Jon Morris, UML Eric Boguniecki, UNH Blake Bellefeuille, BC Jason Krog, UNH David Van der Gulik, BU Brock Bradford, BC Grayson Downing, UNH Jack Eichel, BU! Kevin Roy, NU Jerry Pollastrone, UNH Clark Donatelli, BU Gord Cruickshank, PC Jim Montgomery, Maine Preston Callander, UNH Ryan Flanigan, MC Kevin Goumas, UNH	Season 1990 1996 1990 1985 1997 1999 1999 2006 2007 2015 2016 2008 1985 1986 1993 2005 2011	4 4 5 4 4 4 4 5 4 6 3 4 4 4 4 4 4 4 4 4 4 4 4 4 4 4 4 4	7 7 7 6 6 6 6 6 6 6 6 5 5 5 5 5 5 5 5 5	201 Rk. 1. 2. 3.	Robbie Russo, ND * Paul Kariya, Maine! Colin Hemingway, UNH Scott Savage, BC * Brady Keeper - Maine * Zach Aston-Reese, NU Peter Ferraro, Maine Chris Kelleher, BU * Cal Ingraham, Maine Jim Montgomery, Maine Glenn Stewart, UNH Chris Drury, BU Jayme Filipowicz, UNH Brian Boyle, BC Nathan Gerbe, BC Brett Motherwell, BC * T.J. Tynan, ND 9 TOURNAMENT SCORI Player, Team Logan Hutsko, BC Jacob Pritchard, UMass Joel Farabee, BU! Bobby Trivigno, UMass Jack Dugan, PC! Brandon Hawkins, NU Patrick Curry, BU David Cotton, BC Michael Kim, BC * Julius Mattila, BC Cale Makar, UMass * Josh Wilkins, PC	Season 2015 1993 2002 2017 2018 2016 1994 1998 1992 1993 1993 1996 1999 2005 2007 2007 2014 ING LEA GP 5 3 3 3 4 4 5 5 5 5 3 3 3	6 4 4 4 4 4 4 4 4 4 4 4 4 4 4 4 4 4 4 4	8 7 7 7 6 6 6 6 6 6 6 6 6 6 6 6 6 6 6 6

HOCKEY EAST TOURNAMENT GOALTENDING RECORDS

GOALS AGAINST AVERAGE (CAREER)

(minimum of 200 minutes played - **bold** denotes active player)

Rk.	Player, School	Years	Min.	GA	GAA
1.	Nick Ellis - PC	2016	232:27	3	0.77
2.	Connor Hellebuyck - UML	2013-14	547:07	10	1.10
3.	Cory Schneider - BC	2004-07	706:19	15	1.27
4.	Jimmy Howard - Maine	2004-05	471:26	12	1.53
5.	Drew Vogler - MC	2016-18	308:22	8	1.56
6.	Jeff Pietrasiak - UNH	2003-06	229:45	6	1.57
7.	Craig Pantano - MC	2018	273:53	8	1.75
8.	John Curry - BU	2005-07	710:51	21	1.77
9.	Matt O'Connor - BU	2011-15	297:30	9	1.82
10.	Chris Terreri - PC	1985-86	436:52	14	1.92

SAVE PERCENTAGE (CAREER)

(minimum of 200 minutes played - **bold** denotes active player)

(nam or zoo minatoo piayoa		3100 001.10	, p.a., c.,	
Rk.	Player, School	Years	Saves	GA	Save%
1.	Nick Ellis - PC	2016	87	3	.967
2.	Connor Hellebuyck, UML	2013-14	256	10	.962
3.	Cory Schneider, BC	2004-07	313	15	.954
4.	Chris Terreri, PC	1985-86	244	14	.946
5.	Rasmus Tirronen, MC	2012-15	222	13	.945
6.	Jeff Pietrasiak, UNH	2003-06	100	6	.943
7.	Drew Vogler, MC	2016-18	132	8	.943
8.	Jimmy Howard, Maine	2004-05	196	12	.942
9.	Kevin Regan, UNH	2005-08	382	24	.941
10.	Danny Tirone, UNH	2015-18	577	37	.940

SAVES (CAREER)

Rk.	Player	Year	Games	Saves
1.	Danny Tirone, UNH	2015-18	19	577
2.	Kieran Millan, BU	2009-12	16	513
3.	Sean Fields, BU	2001-04	14	445
4.	John Muse, BC	2008-11	14	411
5.	Kevin Regan, UNH	2005-08	11	382
6.	Scott Clemmensen, BC	1998-01	16	364
7.	Cal Petersen, ND	2015-17	11	335
8.	Casey DeSmith - UNH	2013-14	11	326
9.	Martin Fillion, UML	1995-98	12	325
10.	Cory Schneider, BC	2005-07	11	313
11.	Jon Gillies, PC	2013-15	10	300

WINS (CAREER)

****	io (OAHEEH)		
Rk.	Player, School	Years	W-L
1.	Scott Clemmensen, BC	1998-01	15-1
2.	John Muse, BC	2008-11	13-1
3.	Cory Schneider, BC	2005-07	10-1
4.	Kieran Millan, BU	2009-12	9-6
5.	Connor Hellebuyck, UML	2012-14	8-1
	Mike Ayers, UNH	2002-04	8-2
	Matt Yeats, Maine	2000-02	8-2
	Ryan Ruck, NU	2016-20	8-2
	Kevin Regan, UNH	2005-08	8-3
	Jake Oettinger, BU	2017-19	8-3
	John Curry, BU	2005-07	8-4
	Joseph Woll, BC	2017-19	8-4
	Sean Fields, BU	2001-04	8-6
	Danny Tirone, UNH	2015-18	8-9

WINNING PERCENTAGE (CAREER)

(minimum of five decisions)

<u>Rk.</u>	Player, School	Year	W-L	<u>Win%</u>
1.	Scott Clemmensen, BC	1998-2001	15-1	.938
2.	John Muse, BC	2008-2011	13-1	.929
3.	Cory Schneider, BC	2005-2007	10-1	.909
4.	Connor Hellebuyck, UML	2013-2014	8-1	.889
5.	Parker Milner, BC	2010-13	7-1	.875
6.	Jake Oettinger, BU	2017-19	6-1	.857
	Cayden Primeau, NU	2018-19	6-1	.857
8.	Tyler Wall, UML	2017-	5-1	.833
9.	Ryan Ruck, NU	2016-20	8-2	.800
	Matt O'Connor, BU	2013-16	4-1	.800
11.	Mike Ayers, UNH	2001-04	6-2	.750

GOAL AGAINST AVERAGE (ONE TOURNAMENT)

(minimum of 100 minutes played)

Rk.	Player, School	Year	GAA
1.	Jimmy Howard, Maine	2004	0.52
2.	Cory Schneider, BC	2005	0.86
3.	Connor Hellebuyck, UML	2013	0.99
4.	Derek Herlofsky, BU	1993	1.00
5.	Matt O'Connor - BU	2015	1.01
6.	Nick Ellis - PC	2016	1.01
7.	Filip Lindberg - UMass	2019	1.05
8.	Gabe Winer, UMass	2004	1.10
9.	Brody Hoffman, UVM	2015	1.12
10.	Daniel Tirone, UNH	2015	1.14

SAVE PERCENTAGE (ONE TOURNAMENT)

(minimum of 100 minutes played)

Rk.	Player, School	Save%
1.	Jimmy Howard, Maine (2004)	.980
2.	Chris Terreri, PC (1985)	.969
3.	Gabe Winer, UMass (2004)	.967
4.	Brody Hoffman, UVM (2015)	.967
5.	Cayden Primeau, NU (2019)	.966
	Connor Hellebuyck, UML (2013)	.966
7.	Cory Schneider, BC (2005)	.964
8.	Kevin Regan, UNH (2007)	.963
9.	Connor Hellebuyck, UML (2014)	.960
10.	John Muse, BC (2008)	.959

SAVES (ONE TOURNAMENT)

Rk.	Player	Year	Games	Saves
1.	Kieran Millan, BU	2012	4	189
	Rasumus Tirronen, MC	2015	4	189
	Danny Tirone, UNH	2017	6	189
4.	Cal Petersen, ND	2015	6	181
5.	Daniel Tirone, UNH	2015	6	171
6.	Joseph Woll, BC	2019	5	164
7.	Kevin Regan, UNH	2007	4	157
8.	Chris Terreri, PC	1985	4	155
9.	Connor Hellebuyck, UML	2014	5	144
10.	John Muse, BC	2008	4	142
11.	Cayden Primeau, NU	2019	4	141
	Sean Fields, BU	2003	4	141
	Sean Maguire, BU	2013	4	141

WINS (ONE TOURNAMENT)

Rk.	Player, School	Year	Wins
1.	Ryan Ruck, NU	2016	6
2.	Cayden Primeau, NU	2019	4
	Jake Oettinger, BU	2018	4
	Tyler Wall, ŪML	2017	4
	Scott Clemmensen, BC	'98, '99, '01	4
	Connor Hellebuyck, UML	2013, '14	4
	Parker Milner, BC	2012	4
	John Muse, BC	2011	4
	Kieran Millan, BU	2009	4
	John Muse, BC	2008	4
	Cory Schneider, BC	2007	4
	John Curry, BU	2006	4
	Matt Yeats, Maine	2000	4
	Dan Dennis, Providence	1996	4
	Chris Terreri, Providence	1985	4
	Daniel Tirone, UNH	2015	4
	Matt O'Connor, BU	2015	4

SAVES (SINGLE GAME)

Rk.	Player, School	Date	Opp.	Rd.	Result	Saves
1.	Cal Petersen, ND	3/6/15	vs. UMass	0	L, 3-4 5OT	87
2.	Steve Mastalerz, UMA	3/6/15	at ND	0	W, 4-3 5OT	75
3.	Kieran Millan, BU	3/11/12	vs. UNH	Q	W, 5-4 2OT	68
4.	Chris Terreri, PC	3/16/85	vs. BC	F	W, 2-1 2OT	65
5.	Jimmy Howard, ME	3/19/04	vs. UMass	F	W, 2-1 3OT	63
	Rasmus Tirronen, MC	3/7/15	at NU	0	W, 2-1 2OT	63
7.	Kevin Regan, UNH	3/21/08	vs. BC	S	L, 4-5 30T	62
	Joe Exter, MC	3/9/02	at UNH	Q	L, 4-5 OT	62
9.	Tyler Sims, PC	3/10/06	at UNH	Q	L, 1-2 20T	59
	Gabe Winer, UMass	3/19/04	vs. Maine	F	L, 1-2 30T	59
11.	Kevin Boyle, UML	3/18/16	vs. PC	S	W, 2-1 3OT	58
12.	Brian Regan, UMass	3/7/97	at UNH	Q	L, 1-5	55
13.	Tyler Sims, PC	3/11/05	at BU	Q	W, 4-1	51
14.	Jeff Levy, UNH	3/8/92	NU	Q	W, 4-2	50
	Brian Foster, UNH	3/14/10		Q	L, 0-1	50
	Casey DeSmith, UNH	3/11/12	at BU	Q	L, 4-5 20T	50
	Rasmus Tirronen	3/14/15	at BU	Q	L, 0-5	50

HOCKEY EAST TOURNAMENT TEAM RECORDS

MISCELLANEOUS

Consecutive wins

12 - Boston College (2010-2013)

11 - Boston College (1998-2000)

10 - Boston College (2007-2009)

9 - Boston University (1994-1996)

9 - New Hampshire (2002-2004)

Consecutive losses

14 - Merrimack (1998-2010)

10 - Merrimack (1990-1997)

10 - UMass Lowell (2002-2008)

9 - UMass (1995-2000)

8 - Boston College (1992-1996)

8 - Providence (2005-2008)

8 - UConn (2015-2018)

Most shots-on-goal by one team in one game -

91; UMass (3/6/15 at ND, 5OT)

in regulation time: 50; Merrimack (3/4/16 vs. UNH)

Qtrs: 72; New Hampshire (3/11/12 vs. BU - 2OT)

in regulation time: 60; UNH (3/7/97 vs. UMass)'

67; Boston College (3/21/08 vs. UNH - 3OT) Semis:

in regulation time: 50; Maine (3/17/95 vs. PC) Final:

66; Boston College (3/16/85 vs. PC - 2OT) in regulation time: 47; BC (3/11/89 vs. Maine)

47; BC (3/17/01 vs. PC)

Most shots-on-goal by both teams in one game -

169; at Notre Dame 91, UMass 78 (3/6/15 - 5OT)

in regulation time: 79; at BU 43, UMass 36 (3/5/16)

Qtrs: 127; at Boston U. 55, New Hampshire 72 (3/11/12 - 2OT) in regulation time: 92: at UNH 58. MC 34 (3/9/02)

116; Boston College 67, UNH 49 (3/21/03 - 3OT) Semis:

in regulation time: 82; BC 45, Lowell 37 (3/15/85)

Final: 125; Massachusetts 64, Maine 61 (3/19/04 - 3OT) in regulation time: 83; BC 43, BU 40 (3/15/86)

Fewest shots-on-goal by one team in one game -

19; UConn (3/6/15 at UNH) Open:

10; Boston University (3/11/04 at BC) Qtrs:

Semis: 16; Providence (3/14/86 vs. BU)

16; Vermont (3/21/08 vs. BU)

15; Providence (3/17/01 vs. BC) Final:

Fewest shots-on-goal by both teams in one game —

51; at Vermont 23, Maine 28 (3/7/15) Open:

Qtrs: 40; at Boston College 30, Boston University 10 (3/11/04)

40; UMass Lowell 21, Maine 19 (3/12/10) 42; Vermont 16, Boston University 26 (3/21/08) Semis: Final: 46; Boston College 27, Maine 19 (3/21/98)

Most shots-on-goal by one team in one period -

21; Maine (3/3/18 vs. UNH) Open:

24; New Hampshire (3/9/02 vs. MC) Qtrs: 24, Boston College (3/21/08 vs. UNH) Semis: Final: 22; Boston College (3/17/01 vs. PC)

Most shots-on-goal by both teams in one period —

Open: 35; Massachusetts 18, at Boston Univ. 13 (3/5/16) Qtrs: 37; New Hampshire 21, Boston Univ. 16 (3/11/12) 32; Boston College 24, New Hampshire 8 (3/21/08) Semis: 32; Boston College 19, New Hampshire 13 (3/17/07)

Fewest shots-on-goal by one team in one full period -

Open: 3; Massachusetts (3/8/15 at ND) 3; UConn (3/7/15 at UNH)

Qtrs: 1; Massachusetts (3/7/03 at Maine)

1; Boston College (3/15/08 vs. PC) 1; New Hampshire (3/11/17 at UML)

Semis: 2; Northeastern (3/15/87 vs. BC)

2; UMass Lowell (3/16/01 vs. BC)

2; Boston College (3/19/10 vs. UVM)

2; UMass Lowell (3/18/17 vs. BC)

Final: 3; Maine (3/21/98 vs. BC)

Fewest shots-on-goal by both teams in one full period —

10; at ND 7, Massachusetts 3 (3/8/15) Open:

6; New Hampshire 1, UMass Lowell 5 (3/11/17) Qtrs:

9; Maine 5, UMass Lowell 4 (3/20/98) Semis:

13; Boston College 7, New Hampshire 6 (3/20/99) Final:

13; Northeastern 8, UMass Lowell 5 (3/19/16)

PENALTIES

Most penalties by all teams in one tournament -

227; 1993

Most penalty minutes by all teams in one tournament -

526: 1993

Most penalties by one team in one tournament -

43; Maine (1993)

Most penalty minutes by one team in one tournament -

138; Merrimack (2012)

Most penalties by one team in one game -

Open: 10; Merrimack (3/6/15 at NU) Qtrs: 26; Merrimack (3/10/12 at Maine) 17; Providence (3/9/88 at Maine) Semis:

13; Maine (3/10/91 vs. BU) Final:

13; Boston University (3/20/93 vs. Maine)

Most penalty minutes by one team in one game -

41; Vermont (3/1/18 at UMass) Open: 98; Merrimack (3/10/12 vs. Maine) Qtrs: Semis: 44; Lowell (3/10/88 at NU) 34; Maine (3/10/91 vs. BÚ) Final:

34; Boston University (3/20/93 vs. Maine)

Most penalty minutes by one player in one game -

15; Hampus Gustafsson, MC (3/6/15 at NU) Open: Robbie Hennessey, PC (3/4/17 vs. UMass) Jarrid Privitera, UVM (3/1/18 at UMass) Qtrs: 32; Patrick Eaves, BC (3/7/03 vs. MC)

16, Brendan Buckley, BC (3/20/98 vs. MC) Semis: Final:

14; Eric Fenton, Maine (3/20/03 vs. BU) 14; Joe Sacco, BU (3/20/93 vs. Maine)

14; Matt Martin, Maine (3/10/91 vs. BU)

Most penalties by both teams in one game -

16; UNH (7/14) at Maine (9/29) (3/3/18) Open: Qtrs: 50: Merrimack at Maine (3/10/12) 32; Providence at Maine (3/9/88) Semis:

24; Maine and Boston University (3/10/91) Final:

24; Maine and Boston University (3/20/93)

Most penalty minutes by both teams in one game -

43; UNH (7/14) at Maine (9/29) (3/3/18) 184; Merrimack at Maine (3/10/12) Otrs:

Semis: 71; Boston College vs. Boston University (3/17/17)

68; Lowell at Northeastern (3/10/88)

Final: 64; Maine and Boston University (3/20/93)

Most penalties by one team in one period -

5; UConn (3/7/15 at UNH) Open: Qtrs: 20: Merrimack (3/7/03 at BC) Semis: 10; Providence (3/9/88 at Maine)

Final: 9; three times

Last by Maine and Boston University (3/20/93)

Most penalty minutes by one team in one period -

Open: 22; Vermont (3/1/18 at UMass) 81; Merrimack (3/7/03 at BC) Qtrs: 41; Boston University (3/17/17 vs. BC) Semis: 30; Lowell (3/10/88 at NU)

30; Boston College (3/17/17 vs. BU)

Final: 26; Maine (3/10/91 vs. BU)

Most penalties by both teams in one period -

7; several, most recent UNH at ME (3/3/18) Open: 36; Merrimack at Boston College (3/7/03) Otrs: Semis: 16; Providence at Maine (3/9/88) Final: 18; Maine and Boston University (3/20/93)

Most penalty minutes by both teams in one period -

Open: 24; Vermont at Massachusetts (3/1/18) Qtrs: 146; Merrimack at Boston College (3/7/03)

Semis: 71; Boston College and Boston University (3/17/17)

40; Maine and Boston College (3/20/98) Final: 48; Maine and Boston University (3/20/93)

HOCKEY EAST TOURNAMENT MISCELLANEOUS RECORDS

TEAM RAPID FIRE

Quickest two goals by one team -

0:12; Vermont (3/4/17 vs. Maine)

Qtrs: 0:08; Boston University (3/9/96 vs. UMass) 0:10; Massachusetts (3/14/03 vs. UNH) Semis: 0:10; New Hampshire (3/20/99 vs. BC) Final:

Quickest two goals by both teams -

0:12; Vermont (3/4/17 vs. Maine)

Qtrs: 0:08; Boston University 2, Massachusetts 0 (3/9/96)

Semis: 0:06; Maine 1, UMass Lowell 1 (3/20/98)

Final: 0:10; New Hampshire 2, Boston College 0 (3/20/99)

Quickest three goals by one team -

Open: 2:06: Northeastern (3/5/16 vs. Maine) Qtrs: 1:01; Maine (3/3/90 vs. Lowell)

0:44; Boston University (3/20/09 vs. UNH) Semis: Final: 4:47; Boston College (3/17/01 vs. PC)

Quickest three goals by both teams -

2:06; Northeastern (3/5/16 vs. Maine) Open:

0:48; at Boston University 2, Northeastern 1 (3/8/97) Qtrs: 1:29; Boston University 3, New Hampshire 0 (3/17/06) Semis:

Final: 1:48; Boston College 2, Merrimack 1 (3/19/11)

Quickest four goals by one team -

22:03; Maine (3/3/18 vs. UNH) Open: 3:06; Providence (3/12/99 vs. BU) Qtrs:

2:54; Boston University (3/17/06 vs. UNH) Semis: Final: 7:50; Boston University (3/15/86 vs. BC)

Quickest four goals by both teams -

6:20; UMass 4 at Notre Dame 2 (3/6/15) Open: Otrs: 2:40; at Maine 2, New Hampshire 2 (3/8/96)

Semis: 2:54; Boston University 4, New Hampshire 0 (3/17/06)

Final: 4:11; Boston College 2, Maine 2 (3/20/10)

Quickest five goals by one team -

42:29; Vermont (3/3/17 vs. Maine) Open: 4:56; Providence (3/12/99 vs. BU) Qtrs: 10:40; Providence (3/17/95 vs. Maine) Semis: 16:41; Boston University (3/15/86 vs. BC) Final:

Quickest five goals by both teams -

Open: 10:39; UMass 4 at Notre Dame 3 (3/6/15) 3:42; UMass Lowell 3, at Providence 2 (3/8/97) Semis: 6:14; Maine 3, UMass Lowell 2 (3/20/98)

9:38; New Hampshire 3, Boston College 2 (3/20/99) Final:

INDIVIDUAL RAPID FIRE

Fastest goal from the start of a game -

0:48; Thomas DiPauli, ND (3/8/15 vs. UMA) Qtrs: 0:08; Austin Cangelosi, BC (3/10/17 vs. UVM) Semis: 0:13; Mario Thyer, Maine (3/9/88 vs. PC)

0:15; Miles Wood, Boston College (3/18/16 vs. NU)

0:34; Rico Rossi, NU (3/14/88 vs. Maine) Final:

Fastest goal from the start of a period -

0:12; Cory Thomas, UVM (3/2/18 at UMass) Open: 0:08; Austin Cangelosi, BC (3/10/17 vs. UVM) Qtrs: 0:08; Dave Buda, NU (3/15/87 vs. BC) Semis: 0:18; Oliver Wahlstrom, BC (3/23/19 vs. NU) Final: 0:27; Tim Sweeney, BC (3/11/89 vs. Maine)

Quickest two goals -

2:03; John Stevens, NU (3/4/17 vs. UConn) Open: Qtrs: 0:30; Brian Gionta, BC (3/10/01 vs. MC) 1:41; Brian Collins, BU (3/15/02 vs. Maine) Semis: Final: 3:34; Kent Salfi, Maine (3/14/92 vs. UNH)

Quickest three goals -

Open:

5:10; Andy Heinze, MC (3/4/90 vs. BC) Otrs:

Semis: 23:21; David Van der Gulik, BU (3/17/06 vs. UNH) Final: 22:50; Peter Marshall, BU (3/15/86 vs. BC)

LONGEST GAMES

1. 151:42; UMass 4 at Notre Dame 3 (3/6/15 - 5OT) Open:

2. 95:42; Merrimack 2 at Northeastern 1 (3/7/15 - 2OT)

3. 79:56; UMass 3 vs. Vermont 2 (3/1/18 - OT)

4. 78:01; Merrimack 2 at UMass Lowell 1 (3/2/18 - OT)

5. 76:05; at Vermont 3, Maine 2 (3/8/15 - OT)

Otrs: 1. 96:26; Providence 4, Boston University 3 (3/11/01 - 2OT)

94:18; (New Hampshire 2, Providence 1 (3/10/06 - 2OT) 3. 90:28; (New Hampshire 6, Boston College 5 (3/12/94 - 2OT)

4. 88:34 (Maine 3, New Hampshire 2 (3/13/98 - 2OT)

5. 86:42 (Boston U. 5, New Hampshire 4 (3/11/12 - 2OT)

Semis: 1. 112:27; UMass Lowell 2, Providence 1 (3/18/16 - 3OT)

2. 100:43; Boston College 5, UNH 4 (3/21/08 - 3OT) 3. 89:09; Boston College 2, Maine 1 (3/18/05 - 2OT)

4. 85:00; Boston U 6, Boston College 5, (3/14/03 - 2OT)

5. 81:30; New Hampshire 3, Massachusetts 2 (3/16/07 - 2OT)

1. 109:27; Maine 2, Massachusetts 1 (3/20/04 - 3OT) Final:

> 2. 77:50; Providence 2, Boston College 1 (3/16/85 - 2OT) 3. 74:22; Boston U. 2, Boston College 1 (3/18/06 - OT)

> 4. 71:43; New Hampshire 1, Boston U. (3/15/03 - OT)

5. 66:58; Boston College 5, New Hampshire 4 (3/20/99 - OT)

Overall: 1. 151:42; UMass 4 at Notre Dame 3 (3/6/15 - 5OT)

2. 112:27; UMass Lowell 2, Providence 1 (3/18/16 - 3OT) Semis 3. 109:27; Maine 2, Massachusetts 1 (3/20/04 - 3OT) Finals

4. 100:43; Boston College 5, UNH 4 (3/21/08 - 3OT) Semis

5. 96:26; Providence 4, Boston U. 3 (3/11/01 - 2OT) Qtrs

Longest scoreless from start of game -

51:02; UConn vs. New Hampshire (3/7/15) Open: Qtrs: 75:52; Vermont vs. New Hampshire (3/14/10) Semis: 47:09; Maine vs. Boston University (3/19/04)

Final: 71:43; Boston University vs. New Hampshire (3/15/03)

THE LAST TIME

A player scored four goals: Four times

Quarterfinals: Jason Krog, UNH, 3/13/99 vs. Merrimack

Marty McInnis, BC, 3/5/90 vs. Merrimack (5 goals) Joe Sacco, BU, 3/3/90 vs. Northeastern (5 goals) Martin Robitaille, Maine, 3/3/90 vs. Lowell

A rookie had a hat trick: Five times

Open:

Quarterfinals: Peter Ferraro, Maine, 3/14/93 vs. Northeastern

> Mario Thyer, Maine, 3/9/88 vs. Providence Jon Morris, Lowell, 3/9/85 at New Hampshire

Semifinals: Chuck Kobasew, BC, 3/16/01 vs. UMass Lowell

Consolation: Eric Boguniecki, UNH, 3/19/94 vs. Northeastern

A team scored 10 goals: Three times

Open:

Semifinals:

Quarterfinals:

Maine, 16 (3/3/90 vs. Lowell)

Boston University, 14 (3/9/96 vs. UMass) Maine, 11 (3/9/88 vs. Providence)

Final:

Hockey East Tournament Records

TEAM SCORING

Most goals by one team in one tournament

30; Boston University (1996)

Most goals per game by one team in one tournament

7.50; Boston University (1996)

Fewest goals allowed per game by one team in one tournament

1.00; Maine (2004)

UMass Lowell (2013)

Most goals by one team in one game

Open: 7; Notre Dame (3/8/15 vs. UMass) Qtrs: 16; Maine (3/3/90 vs. Lowell) Semis: 11; Maine (3/9/88 vs. PC)

Final: 9; Boston University (3/15/86 vs. BC)

Most goals by both teams in one game

Open: 9; Boston University 5, UMass 4 (3/5/16) Qtrs: 16; Maine 16, Lowell 0 (3/3/90) Semis: 13: Maine 11. Providence 2 (3/9/88)

Final: 13; Boston University 9, Boston College 4 (3/15/86)

13; Boston College 7, Maine 6 (OT) (3/20/10)

Most goals by one team in one period

Open: 5; Notre Dame (3/8/15 vs. Massachusetts)

Qtrs: 7; Maine (3/3/90 vs. Lowell)

7; Providence (3/12/99 vs. BU)

Semis: 6; Boston College (3/15/87 vs. NU) Final: 5; Boston University (3/15/86 vs. BC)

Most goals by both teams in one period

Open: 5; Notre Dame 2, Massachusetts 3 (3/6/15)

Qtrs: 7; several times

[Last known by BU and Providence (3/12/99)]

Semis: 6; several times

Last by Maine and UMass Lowell (3/20/98)

Final: 6; Boston College and Maine (3/11/90)

Most consecutive goals by one team

Open: 7; Notre Dame 7, Massachusetts 0 (3/8/15)

Qtrs: 16; Maine (3/3/90 vs. Lowell)
Semis: 7; Boston College (3/15/87 vs. NU)
Final: 5; Boston University (3/15/86 vs. BC)

Greatest goal differential in one game

Open: 7; Notre Dame 7, Massachusetts 0 (3/8/15)

Qtrs: 16; Maine 16, Lowell 0 (3/3/90) Semis: 9; Maine 11, Providence 2 (3/9/88)

Final: 5; Boston University 9, Boston College 4 (3/15/86)

INDIVIDUAL RECORDS BY GAME/PERIOD

Most points in one game

Open: 4; twice by Boston University (3/5/16 vs. UMass)
Danny O'Regan (2g, 2a), Charlie McAvoy (4a)
John Stevens, NU (2g, 2a, 3/4/17 vs. UConn)

Qtrs: 5; several times

[Last known by Chris Kelleher, BU (3/14/98 vs. MC)]

Twice by Peter Ferraro, Maine (3/14/93 vs. NU and 3/11/94 at BU)

Semis: 5; Mario Thyer, Maine (3/9/88 vs. PC)

5; Brady Kramer, PC (3/17/95 vs. Maine)

Final: 4; Matt Lombardi, BC (3/20/10 vs. Maine)

Most points in one period

Open: 3; Charlie McAvoy, BU (3/5/16 vs. UMass)
Qtrs: 4; Martin Robitaille, Maine (3/3/90 vs. Lowell)
Semis: 4; Brady Kramer, PC (3/17/95 vs. Maine)
4; Chad Quenneville, PC (3/17/95 vs. Maine)
Final: 3; Brandon Hawkins, NU (3/23/19 vs. BC)

Most goals in one game

Open: 2; several times

Last by Cedrix LeCroix, ME (3/2/18 vs. UNH)

Qtrs: 5; Joe Sacco, BU (3/3/90 vs. NU)

5; Marty McInnis, BC (3/5/90 vs. MC)

Semis: 3; several times

Last by David Van der Gulik, BU (3/17/06 vs. UNH)

Final: 3; Peter Marshall, BU (3/15/86 vs. BC)

3; Matt Lombardi, BC (3/20/10 vs. Maine)

Most goals in one period

Open: 2; several times

Last by Cedrix LeCroix, ME (3/2/18 vs. UNH) 4; Martin Robitaille, Maine (3/3/90 vs. Lowell)

Semis: 2; several times

Qtrs:

Last by Kevin Goumas, UNH (2/21/14 vs. Notre Dame)

Final: 2; several times

Last by Brandon Hawkins, NU (3/23/19 vs. BC)

Most assists in one game

Open: 4; Charlie McAvoy, BU (3/5/16 vs. UMass)

Qtrs: 4; several times

[Last known by Brett Motherwell, BC (3/9/07 vs. NU)]

Semis: 3; several times

Last by Nathan Gerbe, BC (3/21/08 vs. UNH)
Final: 3; Jayme Filipowicz, UNH (3/20/99 vs. BC)
3; Joseph Pendenza, UML (3/22/14 vs. UNH)

Most assists in one period

Open: 3; Charlie McAvoy, BU (3/5/16 vs. UMass)

Qtrs: 3; several times

[Last by Andrew Oglevie, ND (3/11/17 vs. PC)] Semis: 3; Chad Quenneville, PC (3/17/95 vs. Maine)

3; Nathan Gerbe, BC (3/21/08 vs. UNH)

Final: 2; several times

last by Logan Hutsko, BC (3/23/19 vs. NU)

Most saves in one period

Open: 19; Several - Last by Danny Tirone, UNH (3/3/18 at ME)

Qtrs: 21; Brian Regan, UMA (3/7/97 at UNH)

21; Joe Exter, MC (3/9/02 at UNH)

Semis: 23; Scott Clemmensen, BC (3/16/01 vs. UML) Final: 21; Nolan Schaefer, PC (3/17/01 vs. BC)

Hockey East Tournament Records

SPECIAL TEAMS

Best power play percentage by one team in one tournament

(minimum of 10 opportunities) 61.5 (8 for 13); Maine (1994)

Best penalty-killing by one team in one tournament

16 for 16; Northeastern (1988) 11 for 11; Boston University (2017) 10 for 10; Massachusetts (2019)

Most power play goals by one team in one tournament

11; Maine (1990) 11; Maine (1993)

11; Boston University (1996)

Most short-handed goals by one team in one tournament

5; Boston University (1996)

4; Boston College (2017)

Most short-handed goals by all teams in one tournament

10: 1996

Most power play attempts by one team in one game

Open: 8; Northeastern (3/6/15 vs. Merrimack)

Qtrs: 11; Maine (3/3/90 vs. Lowell)

Semis: 12; New Hampshire (3/18/94 vs. UML)

Final: 7; Maine (3/10/91 vs. BU)

7; Maine (3/14/92 vs. UNH) 7; UMass Lowell (3/21/09 vs. BU)

Most power play goals by one team in one game

Open: 4; Northeastern (3/4/17 vs. UConn)
Qtrs: 8; Maine (3/3/90 vs. Lowell)
Semis: 6; Maine (3/9/88 vs. PC)

Final: 3; Providence (3/16/96 vs. Maine)

Best penalty-killing by one team in one game

Open: 7 for 7; Vermont (3/8/15 vs Maine)
Qtrs: 9 for 9; Providence (3/9/02 at BU)
Semis: 7 for 7; Northeastern (3/10/88 vs. Lowell)
Final: 7 for 7; New Hampshire (3/14/92 vs. Maine)
7 for 7; Boston University (3/21/09 vs. UML)

Most short-handed goals by one team in one game

Open: 1; Merrimack (3/6/15 vs NU, OT GWG)

Massachusetts (3/7/15 vs ND)

Qtrs: 3; Boston University (3/9/96 vs. UMass)

Semis: 2; several times

Last by Merrimack (3/18/11 vs. UNH)

Final: 1; several times

Last by Boston College (3/17/01 vs. PC)

Most power play goals BY ONE PLAYER in one game -

Open: 2; John Stevens, NU (3/4/17 vs. UConn)
Qtrs: 3; Martin Robitaille, Maine (3/3/90 vs. Lowell)

3; Albie O'Connell, BU (3/14/98)

Semis: 2; David Tomlinson, BU (3/8/91 vs. PC)

2; Blake Bellefeuille, BC (3/19/99 vs. Maine) 2; Chuck Kobasew, BC (3/16/01 vs. UML) 2; Jacob Micflikier, UNH (3/17/06 vs. BU)

2: Danny O'Regan, BU (3/22/13 vs. BC)

Final: 2; Joe Hulbig, PC (3/16/96 vs. Maine)

HOCKEY EAST IN THE NCAA TOURNAMENT

Teams Chosen By Conference (1985-2020*)

Hockey East Association	115
Western Collegiate Hockey Association	109
Central Collegiate Hockey Association	90
ECAC Hockey	81
National Collegiate Hockey Conference	23
Atlantic Hockey	17
Big Ten	13
Other Conferences and Independents	34



Hockey East Appearances in the NCAA Tournament (1985 - 2019)

School	App.	Last	Frozen 4	Runner-up	Titles	Record
Boston College	23	2016	14	5	4 ('01, '08, '10, '12)	43-24-0
Boston University	21	2018	9	4	2 (1995, 2009)	28-23-0
UConn	0		0	0	0	0-0-0
Maine	18	2012	11	3	2 (1993, 1999)	30-20-0
Massachusetts	2	2007	1	0	0	4-1-0
UMass Lowell	8	2017	1	0	0	8-8-1
Merrimack	1	2011	0	0	0	0-1-0
New Hampshire	18	2013	4	2	0	14-18-0
Northeastern	6	2018	0	0	0	1-6-0
Notre Dame	3	2017	1	0	0	2-2-0
Providence	11	2018	3	1	1 (2015)	14-14-0
Vermont	3	2014	1	0	0	2-3-0
Total Hockey East	115	2019	45	14	9	146-120-1

Hockey East Programs

All-Time in the Division-I NCAA Tournament (1948 - 2019)

School	App.	Last	Frozen 4	Runner-up	Titles	Record
Boston College	35	2016	25	6	5 ('49, '01, '08, '10, '12)	49-41-0
Boston University	36	2018	22	6	5 ('71, '72, '78, '95, '09)	43-37-0
UConn	0		0	0	0	0-0-0
Maine	18	2012	11	3	2 ('93, '99)	30-20-0
Massachusetts	2	2007	1	0	0	4-1-0
UMass Lowell	8	2017	1	0	0	8-8-1
Merrimack	2	2011	0	0	0	2-3-0
New Hampshire	22	2013	7	2	0	15-25-0
Northeastern	7	2018	1	0	0	3-7-1
Providence	15	2018	5	1	1 (2015)	17-20-0
Vermont	6	2014	2	0	0	3-7-0
Totals	160	2019	78	19	13	182-177-2

HOCKEY EAST IN THE NCAA TOURNAMENT

By the Numbers

Seasons: 36

NCAA Bids: 115 (3.28 per year)

Championships: 9

1993 - University of Maine 1995 - Boston University 1999 - University of Maine 2001 - Boston College 2008 - Boston College 2009 - Boston University 2010 - Boston College 2012 - Boston College 2015 - Providence College

Runners-up: 14

Total number of Frozen Four representatives: 45

Overall Record: 146-120-1 First Round: 57-42-1 Second Round: 54-43 Semifinals: 24-19

Championship Game: 9-14 Consolation Game: 1-2

Hockey East Regular Season Champions (41 Total):

(title was shared in 94-95, 96-97, 02-03, 15-16, 16-17 three ways)

- Overall Record in NCAA Tournament: 61-37
- 20 qualified for the Frozen Four
- 12 advanced to the NCAA Championship Game
- Five won the NCAA title

Hockey East Tournament Champions (35 Total):

- Overall Record in NCAA Tournament: 65-31
- 22 qualified for the Frozen Four
- 17 advanced to the NCAA Championship Game
- · Seven won the NCAA title

Hockey East Combined Champions (17 Total):

(won both regular season and tournament)

- Overall Record in NCAA Tournament: 36-14
- 12 qualified for the Frozen Four
- · Nine advanced to the NCAA Championship Game
- Five won the NCAA title

Regionals

• Since regional tournament play began in 1992, 33 of the 54 teams that have advanced to the Frozen Four from the eastern regional tournaments have been from Hockey East. Seventeen Hockey East teams have been sent to the western regionals in the same span, but only two of those have advanced to the Frozen Four.

Frozen Four

• Over the last 21 seasons, Hockey East has boasted 28 of the 84 Frozen Four qualifiers, the most of any conference. By comparison:


Hockey East: 28 WCHA: 19 CCHA: 15 NCHC: 10 ECACH: 8 Big Ten: 4

• At least two Hockey East teams have qualified for the Frozen Four in 14 of the conference's 35 seasons, dominating the competition in that span. By comparison:

Hockey East: 14 times WCHA: Six times CCHA: Six times NCHC: Four times ECACH: Two times Big Ten: One time

Championship Game

- At least one Hockey East team has appeared in the National Championship Game in 19 of the last 29 years. Hockey East was represented by at least one team in the NCAA championship game in each of eight straight years from 1997 to 2004. That is the most consecutive appearances in the title game by any conference since the inception of Hockey East in 1984-85. Hockey East has boasted 22 of the 48 teams that have advanced to the championship game since 1993.
- On three occasions (1995,1999, 2015) the NCAA championship game featured two Hockey East squads. The only three other occurrences of this since the inception of Hockey East in 1984-85 were once each by the WCHA (2005) and ECAC (2013) and NCHC (2017).
- A Hockey East team has won the NCAA championship game in five of the last 11 seasons.



1992-93 Maine Black Bears

Nο	Player	CLI	os.	Hometown
1	Mike Dunham	Jr.	G	Endwell, N.Y.
2	Andy Silverman	So.	D	Beverly, Mass.
3	Matt Martin	Jr.	D	Hamden, Conn.
4	Chris Imes	Jr.	D	Birchdale, Minn.
5	Jack Rodrigue	So.	D	Nashua, N.H.
6	Jason Weinrich	Jr.	D	Gardiner, Maine
9	Paul Kariya	Fr.	F	No. Vancouver, B.C.
10	Mike Latendresse	So.	F	Montreal, Que.
11	Dan Murphy	Sr.	D	Hamden, Conn.
12	Wayne Conlan	So.	F	West Haven, Conn.
13	Dave MacIsaac	So.	D	Arlington, Mass.
14	Dave LaCouture	Sr.	F	Natick, Mass.
15	Peter Ferraro	Fr.	F	Sound Beach, N.Y.
16	Patrice Tardif	Jr.	F	St. Methode, Que.
17	Chris Ferraro	Fr.	F	Sound Beach, N.Y.
18	Eric Fenton	Sr.	F	So. Portland, Maine
19	Jim Montgomery (0	C)Sr.	F	Montreal, Que.
20	Brad Purdie	Fr.	F	Ormeaux, Que.
22	Kent Salfi	Sr.	F	Clifton Park, N.Y.
24	Lee Saunders	Jr.	D	Fernie, B.C.
25	Justin Tomberlin	Jr.	F	Coleraine, Minn.
26	Chuck Texiera	Jr.	F	Easton, Mass.
27	Martin Mercier	Sr.	F	Lachine, Que.
30	Garth Snow	Sr.	G	Wrentham, Mass.
31	Cal Ingraham	Jr.	F	Georgetown, Mass.
33	Greg Hirsch	Fr.	G	Chelmsford, Mass.
36	Jamie Thompson	Fr.	F	Wayland, Mass.

Head Coach: Assistant Coaches: Shawn Walsh Red Gendron Grant Standbrook

1993 NCAA Championship Game

April 3, 1993 • Bradley Center • Milwaukee, Wis.

	<u>1</u>	2	3	<u> </u>
Maine	2	0	3	5
Lake Superior State	1	3	0	4

First Period:

Maine – Patrice Tardif (Latendresse), 0:03 Maine – Chris Ferraro (Imes, P. Ferraro), 7:10 LSSU – Mike Bachusz (Angelelli, Ness), 17:02

Second Period:

LSSU – Clayton Beddoes (unassisted), 7:01 (PP)

LSSU – John Hendry (Beddoes), 15:46 LSSU – Wayne Strachan (Hullett), 18:42

Third Period:


Maine – Jim Montgomery (Kariya), 4:19 Maine – Jim Montgomery (Imes, Kariya), 7:40 Maine – Jim Montgomery (Kariya), 8:54 (PP)

Shots on Goal: Saves:

Maine – 11-10-8 – 29 Maine – Dunham 12, Snow 8 LSSU – 6-10-8 – 24 LSSU – Blaine Lacher 24

Penalties: Maine 5-10; LSSU 6-12 Power Plays: Maine 1 for 3; LSSU 1 for 2

Most Outstanding Player: Jim Montgomery (Maine)



1994-95 Boston University Terriers

No	. Player	CI. F	os.	Hometown
2	Kaj Linna	Sr.	D	Helsinki, Finland
3	Chris O'Sullivan	So.	F	Dorchester, Mass.
4	Chris Kelleher	Fr.	D	Dedham, Mass.
5	Doug Wood	Jr.	D	Sudbury, Mass.
7	Rich Brennan	Sr.	D	Guilderland, N.Y.
8	Bill Pierce	So.	F	Burlington, Mass.
9	Shawn Bates	So.	F	Medford, Mass.
10	Peter Donatelli	Fr.	F	No. Providence, R.I.
11	Bob Lachance	Jr.	F	Bristol, Conn.
12	Mike Grier	So.	F	Holliston, Mass.
14	John Hynes	Fr.	F	Warwick, R.I.
15	Mike Sylvia	Fr.	F	Newton, Mass.
16	Kenny Rausch	Sr.	F	Danbury, Conn.
17	Jay Pandolfo	Jr.	F	Burlington, Mass.
18	Chris Drury	Fr.	F	Fairfield, Conn.
19	Steve Thornton	Sr.	F	Gloucester, Ont.
20	Jeff Kealty	Fr.	D	Framingham, Mass.
21	Mike Prendergast	Sr.	F	So. Boston, Mass.
22	Matt Wright	So.	F	Belmont, Mass.
24	Jacques Joubert (C)	Sr.	F	South Bend, Ind.
26	Jon Coleman	So.	D	Canton, Mass.
27	Shane Johnson	So.	D	Brandon, Man.
30	Tom Noble	Fr.	G	Hanover, Mass.
35	Derek Herlofsky	Sr.	G	Minneapolis, Minn.

Head Coach:
Assistant Coaches:

Jack Parker Bill Berglund Mike Eruzione Blaise MacDonald

1995 NCAA Championship Game

April 1, 1995 • Providence Civic Center • Providence, R.I.

	1	2	3	F
Boston University	1	2	3	6
Maine	0	1	1	2

First Period:

BU – Steve Thornton (unassisted), 14:57 (PP)

Second Period:

BU – Chris O'Sullivan (Thornton, Grier), 7:27 BU – Jacques Joubert (Linna, Prendergast), 9:15 (PP) Maine – Tim Lovell (Frenette, Thompson), 14:51

Third Period:

Maine - Trevor Roenick (Rodrigue, Tory), 0:31 (PP)

BU - Mike Sylvia (Bates, Pandolfo), 5:23

BU - Chris O'Sullivan (Brennan, Grier), 8:30 (PP)

BU – Bob Lachance (Thornton), 18:47 (SH)

Shots on Goal: Saves:

BU – 11-14-14 – 39 BU – Tom Noble 21 Maine – 9-5-9 – 23 Maine – Blair Allison 33

Penalties: BU 10-20; Maine 6-12 Power Plays: BU 3 for 4; Maine 1 for 8

Most Outstanding Player: Chris O'Sullivan (BU)



1998-99 Maine Black Bears

No.	Player	CI.	Pos.	<u>Hometown</u>
2	Eric Turgeon	Fr.	D	Augusta, Maine
3	Doug Janik	Fr.	D	Agawam, Mass.
4	Peter Metcalf	Fr.	D	Pembroke, Mass.
5	Robert Ek	Jr.	D	Lulea, Sweden
7	Adam Tate	So.	D	Kanata, Ont.
10	Tuomo Jaaskelainen	So.		Helsinki, Finland
11	Jason Vitorino (C)	Sr.	F	Brookline, Mass.
12	Ben Guite	Jr.	F	Montreal, Que.
13	Marcus Gustafsson	Sr.	F	Knivsta, Sweden
15	Niko Dimitrakos	Fr.	F	Somerville, Mass.
16	Dan Kerluke	So.	F	Brampton, Ont.
17	Bobby Stewart (C)	Sr.	F	Ft. McMurray, Alb.
18	Steve Kariya (C)	Sr.	F	No. Vancouver, B.C.
21	Matthias Trattnig	So.		Graz, Austria
24	Jim Leger	Jr.	F	Saugus, Mass.
25	David Cullen (C)	Sr.	D	St. Catharines, Ont.
26	A.J. Begg	Fr.	F	Vancouver, B.C.
27	Ed Wood	Fr.	F	Thompson, Man.
29	Anders Lundback	So.	F	Lulea, Sweden
30	Mike Morrison	Fr.	G	Exeter, N.H.
31	Brendan Walsh	Jr.	F	Dorchester, Mass.
32	Magnus Lundback	So.	F	Lulea, Sweden
33	Alfie Michaud	Jr.	G	Selkirk, Man.
37	Barrett Heisten	Fr.	F	Anchorage, Alaska
39	Cory Larose	So.	F	Campbellton, N.B.

Head Coach: Assistant Coaches:

Shawn Walsh Nate Leaman Gene Reilly Grant Standbrook

1999 NCAA Championship Game

April 3, 1999 • Arrowhead Pond • Anaheim, Calif.

	<u>1_</u>	2	<u>3</u>	OT	<u>_F</u>
Maine	1	1	0	1	3
New Hampshire	0	1	1	0	2

First Period:

Maine – Ben Guite (Vitorino, Kerluke), 15:47 (PP)

Second Period:

Maine –a Niko Dimitrakos (Cullen, Metcalf), 4:10 UNH – Darren Haydar (Souza, Conklin), 15:58

Third Period:

UNH - Mike Souza (Krog, Haydar), 3:33

Overtime:

Maine – Marcus Gustafsson (Larose), 10:50

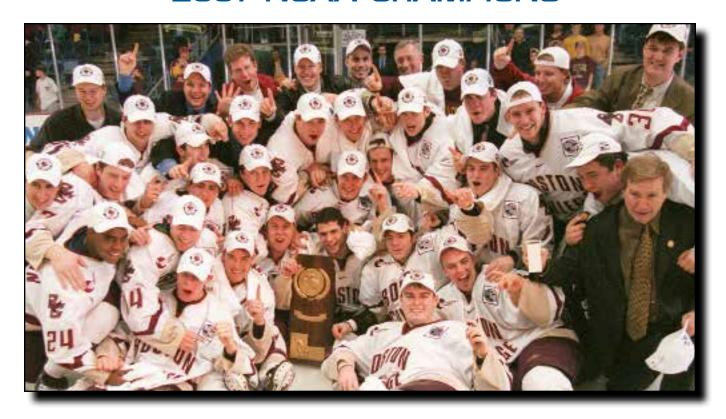
Shots on Goal: Saves:

Maine – 12-11-7-9 – 36 Maine – Alfie Michaud 46 UNH – 16-19-8-5 – 48 UNH – Ty Conklin 36

Penalties: Maine 8-16; UNH 9-26

Power Plays: Maine 1 for 7; UNH 0 for 7

Most Outstanding Player: Alfie Michaud (Maine)



2000-01 Boston College Eagles

			_	
<u>No.</u>	<u>Player</u>	CI.F	os.	<u>Hometown</u>
1	Tim Kelleher	So.	G	Belmont, Mass.
2	Bobby Allen	Sr.	D	Hull, Mass.
4	Brooks Orpik	Jr.	D	East Amherst, N.Y.
5	Bill Cass	So.	D	Hingham, Mass.
6	Marty Hughes	Sr.	F	Hicksville, N.Y.
7	Rob Scuderi	Sr.	D	Bethpage, N.Y.
8	Anthony D'Arpino	So.	D	Johnston, R.I.
10	Jeff Giuliano	Jr.	F	Nashua, N.H.
11	Krys Kolanos	So.	F	Calgary, Alb.
12	Brian Gionta (C)	Sr.	F	Rochester, N.Y.
13	Tony Voce	Fr.	F	Philadelphia, Pa.
14	Ty Hennes	Fr.	F	Kent, Wash.
15	Ales Dolinar	Jr.	F	East Northport, N.Y.
17	A.J. Walker	So.	F	Faribault, Minn.
18	Mark McLennan	Sr.	F	Kanata, Ont.
19	Chuck Kobasew	Fr.	F	Osoyoos, B.C.
20	Joe Schuman	Fr.	D	Bloomington, Minn.
22	Ben Eaves	Fr.	F	Faribault, Minn.
23	J.D. Forrest	Fr.	D	Auburn, N.Y.
24	Brett Peterson	Fr.	D	Northborough, Mass
25	Justin Dziama	Fr.	F	Natick, Mass.
27	Mike Lephart	Sr.	F	Niskayuna, N.Y.
28	Dan Sullivan	Sr.	D	So. Windsor, Conn.
29	Tom Egan	So.	G	Rye, N.Y.
30	Scott Člemmensen	Sr.	G	Urbandale, Iowa

Head Coach:
Assistant Coaches:

Jerry York Mike Cavanaugh Jim Logue Scott Paluch

2001 NCAA Championship Game

April 7, 2001 • Pepsi Arena • Albany, NY

	1_	2	3	ОТ	_F
Boston College	0	2	0	1	3
North Dakota	0	0	2	0	2

First Period:

No scoring

Second Period:

BC – Chuck Kobasew (Giuliano), 5:26 (PP) BC – Mike Lephart (Forrest, Allen), 8:50

Third Period:

UND – Tim Skarperud (Roche, Lundbohm), 16:18 (PP) UND – Wes Dorey (Schneekloth, Lundbohm), 19:24

Overtime:

BC - Krys Kolanos (Voce, Kobasew), 4:43

Sho	ts on Goal:	Saves:
\Box	0.40.70.04	DO 0

BC – 9-12-7-3 – 31 BC – Scott Clemmensen 35 UND – 9-9-16-3 – 37 UND – Karl Goehring 28

Penalties: BC 7-14; UND 7-14

Power Plays: BC 1 for 7; UND 1 for 7

Most Outstanding Player: Chuck Kobasew (BC)



2007-08 Boston College Eagles

No.	Player	CI.	Pos.	<u>Hometown</u>
1	John Muse	Fr.	G	East Falmouth, Mass.
2	Anthony Aiello	Jr.	D	Braintree, Mass.
4	Mike Brennan (C	S)Sr.	D	Smithtown, N.Y.
5	Tim Filangieri	Jr.	D	Islip Terrace, N.Y.
6	Tim Kunes	Jr.	D	Huntington, N.Y.
7	Carl Sneep	So.	D	Nisswa, Minn.
9	Nathan Gerbe	Jr.	F	Oxford, Mich.
10	Ryan Hayes	Fr.	F	Syracuse, N.Y.
11	Joe Adams	Sr.	F	Wayzata, Minn.
12	Ben Smith	So.	F	Avon, Conn.
13	Pat Gannon	Sr.	F	Arlington, Mass.
14	Matt Greene (A)	Sr.	F	Plymouth, Mass.
15	Joe Whitney	Fr.	F	Reading, Mass.
17	Brian Gibbons	Fr.	F	Braintree, Mass.
18	Kyle Kucharski	Jr.	F	Saugus, Mass.
19	Brock Bradford	Jr.	F	Burnaby, B.C.
20	Joseph Ehiorobo	So.	F	Farmingdale, Maine
21	Benn Ferriero	Jr.	F	Essex, Mass.
22	Dan Bertram (A)	Sr.	F	Calgary, Alb.
24	Matt Lombardi	So.	F	Milton, Mass.
25	Matt Price	So.	F	Milton, Ont.
26	Nick Petrecki	Fr.	D	Clifton Park, N.Y.
27	Andrew Orpik	Jr.	F	East Amherst, N.Y.
28	Corey Griffin	So.	F	Hingham, Mass.
29	Alex Kremer	So.	G	Darien, Conn.
30	Andrew Margolin	Fr.	G	Mahwah, N.J.

Head Coach: Associate Head Coach: Assistant Coaches: Jerry York Mike Cavanaugh Greg Brown Jim Logue

2008 NCAA Championship Game

April 12, 2008 • Pepsi Center • Denver, Colo.

	<u>1</u>	2	3	<u> </u>
Boston College	0	3	1	4
Notre Dame	0	1	0	1

First Period:

No Goals

Second Period:

BC - Nathan Gerbe (Gibbons, Smith), 2:23 BC - Nathan Gerbe (Smith, Bertram), 5:37 BC - Joe Whitney (Gerbe, Ferriero), 8:11 ND - Kevin Deeth (Lawson, Cole), 9:07

Third Period:


BC - Ben Smith (Gerbe, Gibbons), 5:31

Shots on	Goal:	Saves:
----------	-------	--------

BC - 7-11-5 - 23 BC - John Muse 20 ND - 5-8-8 - 21 ND - Jordan Pearce 19

Penalties: BC 8-16; ND 5-10 Power Plays: BC 2 for 5; ND 0 for 8

Most Outstanding Player: Nathan Gerbe (BC)



2008-09 Boston University Terriers

Nο	Player	CLI	os.	Hometown
2	Eric Gryba	Jr.	D.	Saskatoon, Sask.
3	Kevin Shattenkirk	So.	D	New Rochelle, N.Y.
4	Ryan Ruikka	Fr.	D	Chelsea, Mich.
5	David Warsofsky	Fr.	D	Marshfield, Mass.
6	Joe Pereira	So.	F	West Haven, Conn.
7	Brian Strait (A)	Jr.	D	Waltham, Mass.
8	Steve Smolinsky	Sr.	F	Plymouth, Mass.
9	Corey Trivino	Fr.	F	Toronto, Ont.
10	Chris Higgins	Sr.	F	Lynnfield, Mass.
11	Zach Cohen	Jr.	F	Schaumburg, III.
12	Chris Connolly	Fr.	F	Duluth, Minn.
13	Nick Bonino	So.	F	Unionville, Conn.
14	Andrew Glass	Fr.	F	Wrentham, Mass.
15	John McCarthy (C)	Sr.	F	Andover, Mass.
16	Kevin Gilroy	Fr.	F	North Bellmore, N.Y.
17	Victor Saponari	So.	F	Powder Springs, Ga
18	Brandon Yip	Sr.	F	Maple Ridge, B.C.
21	Jason Lawrence	Sr.	F	Saugus, Mass.
22	Russ Gaudet	Fr.	F	Burlington, Mass.
25	Colby Cohen	So.	Ď	Villanova, Pa.
26	Luke Popko	Jr.	F	Skillman, N.J.
27	Vinny Saponari	Fr.	F	Powder Mills, Ga.
31	Kieran Millan	Fr.	Ġ	Edmonton, Alb.
32	Adam Kraus	So.	G	Irving, Texas
33	Colin Wilson	So.	F	Winnipeg, Man.
	Grant Rollheiser	Fr.	G	
35			D	Chilliwack, B.C.
97	Matt Gilroy (C)	Sr.	ט	North Bellmore, N.Y.

Head Coach: Jack Parker **Associate Head Coach: Assistant Coaches:**

David Quinn Mike Bavis Mike Geragosian

2009 NCAA Championship Game

April 11, 2009 • Verizon Center • Washington, D.C.

	1_	2	3	ОТ	_F
Miami	1	2	0	0	3
Boston Univeristy	1	0	2	1	4

First Period:

BU -- Chris Connolly (Warsofsky, Gryba), 15:15

Second Period:

MIA -- Gary Steffes (Miele, Palmer), 2:01

Third Period:

MIA -- Tommy Wingels (Camper), 12:31 MIA -- Trent Vogelhuber (Kaufman), 15:52 BU -- Zach Cohen (Bonino, Brandon Yip), 19:00 BU -- Nick Bonino (Gilroy, Higgins), 19:42


Overtime:

BU -- Colby Cohen (Shattenkirk, Connolly), 11:47

Shots on Goal:	Saves:
MIA - 10-9-9-4 - 32	MIA - Cody Reichard- 28
BU - 9-7-7-9 - 32	BU – Kieran Millan- 29

Penalties: Miami 3-6; BU 8-16 Power Plays: Miami 0-7; BU 0-2

Most Outstanding Player: Colby Cohen (BU)



2009-10 Boston College Eagles

No.	Player	CI.	Pos.	<u>Hometown</u>
1	John Muse	Jr.	G	East Falmouth, Mass.
2	Brian Dumoulin	Fr.	D	Biddeford, Maine
4	Tommy Cross	So.	D	Simsbury, Conn.
5	Philip Samuelsso	onFr.	D	Scottsdale, Ariz.
6	Patrick Wey	Fr.	D	Pittsburgh, Pa.
7	Carl Sneep	Sr.	D	Nisswa, Minn.
8	Edwin Shea	So.	D	Shrewsbury, Mass.
9	Barry Almeida	So.	F	Springfield, Mass.
10	Jimmy Hayes	So.	F	Dorchester, Mass.
11	Pat Mullane	Fr.	F	Wallingford, Conn.
12	Ben Smith	Sr.	F	Avon, Conn.
13	Cam Atkinson	So.	F	Greenwich, Conn.
14	Brooks Dyroff	Fr.	F	Boulder, Col.
15	Joe Whitney	Jr.	F	Reading, Mass.
17	Brian Gibbons	Jr.	F	Braintree, Mass.
19	Chris Kreider	Fr.	F	Boxford, Mass.
21	Steven Whitney	Fr.	F	Reading, Mass.
22	Paul Carey	So.	F	Weymouth, Mass.
23	Malcolm Lyles	So.	D	Miami Gardens, Fla.
24	Matt Lombardi	Sr.	F	Milton, Mass.
25	Matt Price	Sr.	F	Milton, Ont.
27	Patch Alber	Fr.	D	Clifton Park, N.Y.
28	Tommy Atkinson	So.	F	Greenwich, Conn.
30	Chris Venti	So.	G	Needham, Mass.
35	Parker Milner	Fr.	G	Pittsburgh, Pa.

Head Coach: Associate Head Coach: Assistant Coaches: Jerry York Mike Cavanaugh Greg Brown Jim Logue

2010 NCAA CHAMPIONSHIP GAME

April 10, 2010 • Ford Field • Detroit, Mich.

	<u>1</u>	2	3	<u> </u>
Boston College	1	0	4	5
Wisconsin	0	0	0	0

First Period:

BC - Ben Smith (S. Whitney, J. Whitney), 12:57

Second Period:

No Scoring

Third Period:

BC - Cam Atkinson (J. Whitney, Gibbons), 1:38 BC - Jimmy Hayes (Hayes, Samuelsson), 3:40 BC - Cam Atkinson (Gibbons, J. Whitney), 7:20

BC - Matt Price (unassisted), 15:29

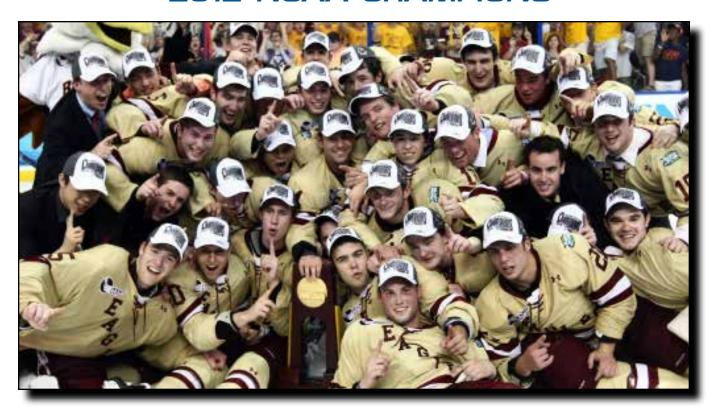
Shots on Goal: Saves:

BC - 12-6-8 - 26 BC - John Muse 20

WIS - 5-9-6 - 20 WIS - Scott Gudmandson 21

Penalties: BC 4-8; WIS 6-12 Power Plays: BC 2-5; WIS 0-3

Most Outstanding Player: Ben Smith (BC)



2011-12 Boston College Eagles

<u>No.</u>	Player	CI.	Pos.	<u>Hometown</u>
1	Brian Billett	Fr.	G	Brunswick, Maine
2	Brian Dumoulin	Jr.	D	Biddeford, Maine
3	Patch Alber	Jr.	D	Clifton Park, N.Y.
4	Tommy Cross (C	Sr.	D	Simbury, Conn.
5	Mark Begert	Fr.	D	West Vancouver, B.C.
6	Patrick Wey	Jr.	D	Pittsburgh, Pa.
7	Isaac MacLeod	So.	D	Nelson, B.C.
8	Edwin Shea	Sr.	D	Shrewsbury, Mass.
9	Barry Almeida (A	Sr.	F	Springfield, Mass.
10	Danny Linell	Fr.	F	Great Neck, N.Y.
11	Pat Mullane	Jr.	F	Wallingford, Conn.
12	Kevin Hayes	So.	F	Dorchester, Mass.
13	Johnny Gaudrea	uFr.	F	Carneys Point, N.J.
14	Brooks Dyroff	Jr.	F	Boulder, Col.
15	Cam Spiro	Fr.	F	Hingham, Mass.
17	Destry Straight	Fr.	F	West Vancouver, B.C.
18	Michael Sit	Fr.	F	Edina, Minn.
19	Chris Kreider	Jr.	F	Boxford, Mass.
21	Steven Whitney	Jr.	F	Reading, Mass.
22	Paul Carey (A)	Sr.	F	Weymouth, Mass.
23	Patrick Brown	So.	F	Bloomfield Hills, Mich.
24	Bill Arnold	So.	F	Needham, Mass.
27	Quinn Smith	Fr.	F	Fairfield, Conn.
28	Tommy Atkinson	Sr.	F	Greenwich, Conn.
30	Chris Venti	Sr.	G	Needham, Mass.
35	Parker Milner	Jr.	G	Pittsburgh, Pa.

Head Coach: Associate Head Coach: Assistant Coaches: Jerry York Mike Cavanaugh Greg Brown Jim Logue

2012 NCAA CHAMPIONSHIP GAME

April 7, 2012 • TB Times Forum • Tampa, Fla.

	1	2	3	F
Ferris State	1	0	0	1
Boston College	2	0	2	4

First Period:

BC - Steven Whitney - 15 (Almeida), 3:18 FSU- Garrett Thompson - 11 (Huff, Ouellette), 5:19 BC- Paul Carey - 18 (Dumoulin, Mullane), 10:33 (PP)

Second Period:

No Scoring

Third Period:


BC- Johnny Gaudreau - 21 (Hayes, Wey), 16:58 BC- Steven Whitney- 16 (Arnold), 18:57

ots on Goal: Saves:
ots on Goal: Saves

FSU - 7-15-6 - 28 FSU - Taylor Nelson 33 BC - 8-14-15 - 37 BC - Parker Milner 27

Penalties: FSU 4-8; BC 5-10 Power Plays: FSU 0-4; BC 1-3

Most Outstanding Player: Parker Milner (BC)



2015 Providence College Friars

No.	. Name	CI.F	os.	<u>Hometown</u>
1	Brendan Leahy	So.	G	Reading, Massachusetts
2	Logan Day	Fr.	D	Seminole, Florida
3	John Gilmour	Jr.	D	Montreal, Quebec
4	Mark Adams	Sr.	D	Boxford, Massachusetts
5	Kyle McKenzie	So.		Aston, Pennsylvania
6	Tom Parisi	Jr.	D	Commack, New York
7	Drew Brown	Sr.	F	Grass Lake, Michigan
	Trevor Mingoia	Jr.	F	Fairport, New York
10	Mark Jankowski	Jr.	E	Dundas, Ontario
11	Niko Rufo	So.	F	Stoneham, Massachusetts
12			F	La Mesa, California
14		_	F	Janesville, Wisconsin
15			Ę	Schreiber, Ontario
	Anthony Florentino		D	West Roxbury, Massachusetts
17		Jr.	F	Pittsburgh, Pennsylvania
	Nick Saracino	Jr.	F	St. Louis, Missouri
19		Fr.	D	Toronto, Ontario
	Shane Luke	Sr.		Dauphin, Manitoba
21	Kevin Rooney Brandon Tanev	Jr.		Canton, Massachusetts
	Truman Reed	Jr. Fr.	F D	Toronto, Ontario
24		ът. Jr.	F	Anchorage, Alaska
	Robbie Hennessey		F	Johnston, Rhode Island
26		Fr.	F	Garnet Valley, Pennsylvania North Andover, Massachusetts
27		So.	b	Langley, British Columbia
	Alex Cromwell	Fr.	F	McKinney, Texas
	Conor MacPhee	So.		Windham, New Hampshire
32		Jr.	Ġ	South Portland, Maine
35	Nick Ellis	So.	G	Millersville, Maryland

Head Coach:
Associate Head Coach:
Assistant Coaches:

Nate Leaman
Steve Miller
Kris Mayotte

2015 NCAA Championship Game

April 11, 2015 • TD Garden • Boston, Mass.

	1	2	3	<u> </u>
Providence	1	1	2	4
Boston University	2	1	0	3

First Period:

Prov – Anthony Florentino (Acciari, Luke), 9:25

BU - Ahti Oksanen, 12:50

BU - Danny O'Regan (Eichel), 12:54

Second Period:

Prov – Mark Jankowski (Mingoia, Mauermann), 4:29 (PP)

BU - Cason Hohmann (Oksanen), 11:36

Third Period:

Prov - Tom Parisi, 11:24

Prov - Brandon Tanev (Rooney), 13:43

Shots on Goal: Saves:

Prov – 6-17-20 – 43 Prov – Gillies 49
S BU – 18-22-12 – 52 BU – O'Connor 39

Penalties: Providence 1-2; BU 3-6

Power Plays: Providence 1 for 3; BU 0 for 1

Most Outstanding Player: Jon Gillies - Providence

NCAA TOURNAMENT RESULTS

<u>Season</u>	Opening Round	Quarterfinals	Semifinals	Championship	Consolation
1985		BC def. Minnesota (5-7, 4-1) PC def. MSU (2-3, 4-2)	PC def. BC (4-5 3 OT)	RPI def. PC (2-1)	UMD def. BC (7-6 OT)
1986		Minnesota def. BU (6-4, 5-3) MSU def. BC (6-4, 4-2)			
1987		Minnesota def. BC (4-1, 3-2) Michigan State def. ME (6-2, 5-3)			-
1988	MC def. NU (5-3, 7-3) Wisconsin def. UML (7-1, 4-4)	ME def. Bowling Green (5-1, 4-3)	Lake Superior def. ME (6-3)		ME def. Minnesota (5-2)
1989	PC def. NMU (5-9, 4-2, 2-0) BC def. Bowling Green (8-5, 4-2)	ME def. PC (8-6, 3-2, 4-3 2OT) MSU def. BC (6-3, 7-2, 5-4 OT)	Minnesota def. ME (7-4)		MUS def. ME (7-4)
1990	ME def. Bowling Green (8-4, 5-2) BU def. UND (8-5, 5-3, 5-0)	BC def. Minnesota (4-2, 1-2, 6-1) Wisconsin def. ME (7-3, 4-3 OT) BU def. MSU (3-6, 5-3, 5-3)	Wisconsin def. BC (2-1) Colgate def. BU (3-2)		
1991	Minnesota def. PC (4-3, 8-4, 8-3) UAA def. BC (3-2, 3-1)	ME def. Minnesota (4-0, 5-0) BU def. Michigan (4-1, 8-1)	NMU def. ME (5-3) BU def. Clarkson (7-3)	NMU def. BU (8-7 3OT)	
1992	MSU def. BU (4-2) Wisconsin def. UNH (4-2)	MSU def. ME (3-2)			
Season	Opening Round	Regional Finals	Semifinals	Championship	
1993	-	ME def. Minnesota (6-2) BU def. NMU (4-1)	Lake Superior def. BU (6-1) ME def. Michigan (4-3 OT)	ME def. Lake Superior (5-4)	
1994	UNH def. RPI (2-0) UML def. MSU (4-3) Lake Superior def. NU (6-5 OT)	BU def. Wisconsin (4-1) Harvard def. UNH (7-1) Minnesota def. UML (2-1 2OT)	BU def. Minnesota (4-1)	Lake Superior def. BU (9-1)	
1995	Denver def. UNH (9-2)	BU def. Lake Superior (6-2) ME def. Denver (4-2)	BU def. Minnesota (7-3) ME def. Michigan (4-3 OT)	BU def. ME (6-2)	
1996	Minnesota def. PC (5-1) UML def. MSU (6-2)	BU def. Clarkson (3-2) Colorado College def. UML (5-3)	Michigan def. BU (4-0)		
1997	Colorado College def. UNH (3-2)	BU def. Denver (4-3 OT)	BU def. Michigan (3-2)	UND def. BU (6-4)	
1998	UNH def. Wisconsin (7-4)	BC def. Colorado College (6-1) UNH def. BU (4-3 OT)	Michigan def. UNH (4-0) BC def. Ohio State (5-2)	Michigan def. BC (3-2 OT)	
1999	ME def. Ohio State (4-2) BC def. NMU (2-1)	ME def. Clarkson (7-2) UNH def. Michigan (2-1 OT) BC def. UND (3-1)	UNH def. MSU (5-3) ME def. BC (2-1 OT)	ME def. UNH (3-2 OT)	
2000	Niagara def. UNH (4-1) BC def. MSU (6-5 OT) BU def. St. Cloud State (5-3)	ME def. Michigan (5-2) BC def. Wisconsin (4-1) St. Lawrence def. BU (4-2 4OT)	UND def. ME (2-0) BC def. St. Lawrence (4-2)	UND def. BC (4-2)	
2001	ME def. Minnesota (5-4 OT) Wisconsin def. PC (4-1)	BC def. ME (3-1)	BC def. Michigan (4-2)	BC def. UND (3-2 OT)	
2002	ME def. Harvard (4-3 OT)	ME def. BU (4-3) UNH def. Cornell (4-3)	ME def. UNH (7-2)	Minnesota def. ME (4-3 OT)	
2003	BU def. Harvard (6-4) UNH def. St. Cloud State (5-2) BC def. Ohio State (1-0) Michigan def. ME (2-1)	UNH def. BU (3-0) Cornell def. BC (2-1 2OT)	UNH def. Cornell (3-2)	Minnesota def. UNH (5-1)	
2004	ME def. Harvard (5-4) BC def. Niagara (5-2) Michigan def. UNH (4-1)	ME def. Wisconsin (2-1 OT) BC def. Michigan (3-2 OT)	ME def. BC (2-1)	Denver def. ME (1-0)	
2005	BC def. Mercyhurst (5-4) UND def. BU (4-0) Minnesota def. ME (1-0 OT) UNH def. Harvard (3-2 OT)	Denver def. UNH (4-2) UND def. BC (6-3)	-	-	

NCAA TOURNAMENT RESULTS

Season	Opening Round	Regional Finals	Semifinals	Championship
2006	BU def. Nebraska Omaha (9-2) BC def. Miami (5-0) ME def. Harvard (6-1) MSU def. UNH (1-0)	BC def. BU (5-0) ME def. MSU (5-4)	BC def. UND (6-5) Wisconsin def. ME (5-2)	Wisconsin def. BC (2-1)
2007	UMass def. Clarkson (1-0 OT) BC def. St. Lawrence (4-1) ME def. St. Cloud State (4-1) Michigan State def. BU (5-1) Miami def. UNH (2-1)	BC def. Miami (4-0) ME def. UMass (3-1)	BC def. UND (6-4) MSU def. ME (4-2)	MSU def. BC (3-1)
2008	Notre Dame def. UNH (7-3) BC def. Minnesota (5-2)	BC def. Miami (4-3 OT)	BC def. UND (6-1)	BC def. Notre Dame (4-1)
2009	BU def. Ohio State (8-3) UNH def. UND (6-5 OT) UVM def. Yale (4-1) Cornell def. NU (3-2	BU def. UNH (2-1) UVM def. Air Force (2OT)	BU def. UVM (5-4)	BU def. Miami (4-3 OT)
2010	BC def. Alaska (3-1) UNH def. Cornell (6-2) Wisconsin def. Vermont (3-2)	BC def. Yale (9-7) RIT def. UNH (6-2)	BC def. Miami (7-1)	BC def. Wisconsin (5-0)
2011	UNH def. Miami (3-1) Notre Dame def. MC (4-3 OT) Colorado College def. BC (8-4)	Notre Dame def. UNH (2-1)		-
2012	UML def. Miami (4-3 OT) BC def. Air Force (2-0) Minnesota def. BU (7-3) UMD def. ME (5-2)	BC def. UMD (4-0) Union def. UML (4-2)	BC def. UND (6-1)	BC def. Ferris State (4-1)
2013	UML def. Wisconsin (6-1) Union def. BC (5-1)	UML def. UNH (2-0)	Yale def. UML (3-2 OT)	-
2014	UML def. Minnesota State (2-1) BC def. Denver (6-2) PC def. Quinnipiac (4-0) Union def. UVM (5-2) St. Cloud State def. ND (4-3 OT)	BC def. UML (4-3) Union def. PC (3-1)	Union def. BC (5-4)	
2015	BU def. Yale (3-2 OT) PC def. Miami (7-5) Denver def. BC (5-2)	BU def. UMD (3-2) PC def. Denver (4-1)	BU def. UND (5-3) PC def. Omaha (4-1)	PC def. BU (4-3)
2016	UML def. Yale (2-1) BC def. Harvard (4-1) Denver def. BU (7-2) UND def. NU (6-2) Michigan def. Notre Dame (3-2 O'UMD def. PC (2-1 2OT)	BC def. UMD (3-2) Quinnipiac def. UML (4-1)	Quinnipiac def. BC (3-2)	
2017	UML def. Cornell (5-0) BU def. North Dakota (4-3 2OT) ND def. Minnesota (3-2) Harvard def. PC (3-0)	ND def. UML (3-2 OT) UMD def. BU (3-2 OT)	Denver def. ND (6-1)	
2018	BU def. Cornell (3-1) Michigan def. NU (3-2) PC def. Clarkson (1-0)	Notre Dame def. PC (2-1) Michigan def. BU (6-3)		
2019	UMA def. Harvard (4-0) PC def. Minn. State (6-3) Cornell def. NU (5-1)	UMA def. Notre Dame (4-0) PC def. Cornell (4-0)	UMA def. Denver (4-3 OT) UMD def. PC (4-1)	UMD def. UMA (3-0)
2020	No Tournament (coronavirus)			

FROZEN FOUR ALL-TOURNAMENT TEAM SELECTIONS

<u>Year</u>	Goalie	Forwards	Defensemen
1985	Chris Terreri* - PC*		
1988		David Capuano - Maine	
1991		Tony Amonte -BU	
		Jean Yves-Roy - Maine	
1993	Garth Snow - Maine	Jim Montgomery* - Maine	
		Paul Kariya - Maine	
		Chris Imes - Maine	
1994		Tony Amonte - BU	
		Jean Yves-Roy - Maine	
1995	Blair Allison -Maine	Chris O'Sullivan* - BU	Chris Imes - Maine
		Shawn Bates - BU	Kaj Linna - BU
		Dan Shermerhorn - Maine	
1997		Chris Drury - BU	Tom Poti -BU
1998		Marty Reasoner - BC	Mike Mottau - BU
1999	Alfie Michaud* - Maine	Niko Dimitrakos - Maine	David Cullen - Maine
		Jason Krog - UNH	Jayme Filipowicz - UNH
		Mike Souza - UNH	
2000		Jeff Farkas - BC	Mike Mottau -BC
2001	Scott Clemmensen -BC	Chuck Kobasew* - BC	Rob Scuderi - BC
		Krys Kolanos - BC	
2002		Robert Liscak -Maine	Peter Metcalf - Maine
			Michael Schutte - Maine
2003		Nathan Martz - UNH	
		Steve Saviano -UNH	
2004		Dustin Penner - Maine	Prestin Ryan - Maine
2006		Chris Collins - BC	Brett Motherwell - BC
2007		Brian Boyle - BC	
		Nathan Gerbe - BC	
2008	John Muse - BC	Nathan Gerbe* - BC	Mike Brennan - BC
		Ben Smith - BC	
2009	Kieran Millan -BU	Nick Bonino - BU	Colby Cohen - BU
		Colin Wilson - BU	
2010	John Muse - BC	Ben Smith* - BC	Brian Dumoulin - BC
		Cam Atkinson - BC	
		Joe Whitney - BC	
2012	Parker Milner - BC	Paul Carey - BC	Brian Dumoulin - BC
		Steven Whitney - BC	
2015	Jon Gillies* - PC	Mark Jankowski - PC	Anthony Florentino - PC
		Jack Eichel - BU	Matt Grzelcyk - BU
		Athi Oksanen - BU	
2019			Marc Del Gaizo - UMass

^{*} Frozen Four Most Outstanding Player

ALL-TIME FROZEN FOUR RESULTS

Year	Champion	Runner-up	Third	Fourth	Site
1948	Michigan	Dartmouth	Boston College	Colorado College	Col. Springs, Colo.
1949	Boston College	Dartmouth	Michigan	Colorado College	Col. Springs, Colo.
1950	Colorado College		Michigan	Boston College	Col. Springs, Colo.
		Boston University			
1951	Michigan	Brown	Boston University	Colorado College	Col. Springs, Colo.
1952	Michigan	Colorado College	Yale	St. Lawrence	Col. Springs, Colo.
1953	Michigan	Minnesota	Rensselaer	Boston University	Col. Springs, Colo.
1954	Rensselaer	Minnesota	Michigan	Boston College	Col. Springs, Colo.
1955	Michigan	Colorado College	Harvard	St. Lawrence	Col. Springs, Colo.
1956	Michigan	Michigan Tech	St. Lawrence	Boston College	Col. Springs, Colo.
1957	Colorado College	Michigan	Clarkson	Harvard	Col. Springs, Colo.
1958	Denver	North Dakota	Clarkson	Harvard	Minneapolis, Minn.
1959	North Dakota	Michigan State	Boston College	St. Lawrence	Troy, N.Y.
1960	Denver	Michigan Tech	Boston University	St. Lawrence	Boston, Mass.
1961	Denver	St. Lawrence	Minnesota	Rensselaer	Denver, Colo.
1962		Clarkson		St. Lawrence	
	Michigan Tech	_	Michigan		Utica, N.Y.
1963	North Dakota	Denver	Clarkson	Boston College	Chestnut Hill, Mass
1964	Michigan	Denver	Rensselaer	Providence	Denver, Colo.
1965	Michigan Tech	Boston College	North Dakota	Brown	Providence, R.I.
1966	Michigan State	Clarkson	Denver	Boston University	Minneapolis, Minn.
1967	Cornell	Boston University	Michigan State	North Dakota	Syracuse, N.Y.
1968	Denver	North Dakota	Cornell	Boston College	Duluth, Minn.
1969	Denver	Cornell	Harvard	Michigan Tech	Col. Springs, Colo.
1970	Cornell	Clarkson	Wisconsin	Michigan Tech	Lake Placid, N.Y.
1971	Boston University	Minnesota	Denver	Harvard	Syracuse, N.Y.
1972	Boston University	Cornell	Wisconsin	Denver	Boston, Mass.
1973	Wisconsin	Denver	Boston College	Cornell	Boston, Mass.
1973	Minnesota	Michigan Tech	Boston University	Harvard	Boston, Mass.
1974			Boston University		
	Michigan Tech	Minnesota		Harvard	St. Louis, Mo.
1976	Minnesota	Michigan Tech	Brown	Boston University	Denver, Colo.
1977	Wisconsin	Michigan	Boston University	New Hampshire	Detroit, Mich.
1978	Boston University	Boston College	Bowling Green	Wisconsin	Providence, R.I.
1979	Minnesota	North Dakota	Dartmouth	New Hampshire	Detroit, Mich.
1980	North Dakota	Northern Michigan	Dartmouth	Cornell	Providence, R.I.
1981	Wisconsin	Minnesota	Michigan Tech	Northern Michigan	Duluth, Minn.
1982	North Dakota	Wisconsin	Northeastern	New Hampshire	Providence, R.I.
1983	Wisconsin	Harvard	Providence	Minnesota	Grand Forks, ND
1984	Bowling Green	Minnesota Duluth	North Dakota	Michigan State	Lake Placid, N.Y.
1985	Rensselaer	Providence	Minnesota Duluth	Boston College	Detroit, Mich.
1986	Michigan State	Harvard	Minnesota	Denver	Providence, R.I.
1987				Harvard	
	North Dakota	Michigan State	Minnesota		Detroit, Mich.
1988	Lake Superior State	St. Lawrence	Maine	Minnesota	Lake Placid, N.Y.
1989	Harvard	Minnesota	Michigan State	Maine	St. Paul, Minn.
<u>Year</u>	<u>Champion</u>	Runner-up	Other Semifinalists		Site
1990	Wisconsin	Colgate	Boston College	Boston University	Detroit, Mich.
1991	Northern Michigan	Boston University	Maine	Clarkson	St. Paul, Minn.
1992	Lake Superior State	Wisconsin	Michigan	Michigan State	Albany, N.Y.
1993	Maine	Lake Superior State	Boston University	Michigan	Milwaukee, Wis.
1994	Lake Superior State	Boston University	Harvard	Minnesota	St. Paul, Minn.
1995	Boston University	Maine	Michigan	Minnesota	Providence, R.I.
1996	Michigan	Colorado College	Boston University	Vermont	Cincinnati, Óhio
1997	North Dakota	Boston University	Colorado College	Michigan	Milwaukee, Wis.
1998	Michigan	Boston College	New Hampshire	Ohio State	Boston, Mass.
1999	Maine	New Hampshire	Boston College	Michigan State	Anaheim, Calif.
2000	North Dakota	Boston College	Maine	St. Lawrence	Providence, R.I.
2001	Boston College	North Dakota	Michigan	Michigan State	Albany, N.Y.
2002		Maine			
	Minnesota Minnesota		New Hampshire	Michigan Michigan	St. Paul, Minn.
2003	Minnesota	New Hampshire	Cornell	Michigan	Buffalo, N.Y.
2004	Denver	Maine	Boston College	Minnesota Duluth	Boston, Mass.
2005	Denver	North Dakota	Colorado College	Minnesota	Columbus, Ohio
2006	Wisconsin	Boston College	Maine	North Dakota	Milwaukee, Wis.
2007	Michigan State	Boston College	Maine	North Dakota	St. Louis, Mo.
2008	Boston College	Notre Dame	Michigan	North Dakota	Denver, Colo.
2009	Boston University	Miami	Bemidji State	Vermont	Washington, D.C.
2010	Boston College 2	Wisconsin	Miami	RIT	Detroit, Mich.
2011	Minnesota-Duluth	Michigan	Notre Dame	North Dakota	St. Paul, Minn.
2012	Boston College	Ferris State	Minnesota	Union	Tampa, Fla.
2013	Yale	Quinnipiac	UMass Lowell	St. Cloud State	Pittsburgh, Pa.
2014	Union	Minnesota	Boston College	North Dakota	Philadelphia, Pa.
2015	Providence	Boston University	North Dakota	Omaha	Boston, Mass.
2016	North Dakota	Quinnipiac	Boston College	Denver	Tampa, Fla.
2017	Denver	Minnesota Duluth	Notre Dame	Harvard	Chicago, III.
2017	Minnesota Duluth	Notre Dame	Ohio State		
				Michigan	St. Paul, Minn.
2019	Minnesota Duluth	Massachusetts	Providence	Denver	Buffalo, N.Y.
2020	NO NCAA TOURNAMEN	t (COVID-19 Pandemic)			Detroit, Mich.

1993 NCAA CHAMPIONSHIP GAME

April 3, 1993 · Bradley Center · Milwaukee, Wis.

	1	2	3	F
Maine	2	0	3	5
Lake Superior State	1	3	0	4

First Period:

Maine – Patrice Tardif (Latendresse), 0:03 Maine – Chris Ferraro (Imes, P. Ferraro), 7:10 LSSU – Mike Bachusz (Angelelli, Ness), 17:02

Second Period:

LSSU – Clayton Beddoes (unassisted), 7:01 (PP) LSSU – John Hendry (Beddoes), 15:46 LSSU – Wayne Strachan (Hullett), 18:42

Third Period:

Maine – Jim Montgomery (Kariya), 4:19 Maine – Jim Montgomery (Imes, Kariya), 7:40 Maine – Jim Montgomery (Kariya), 8:54 (PP)

Shots on Goal: Saves:

Maine – 11-10-8 – 29 Maine – Dunham 12, Snow 8 LSSU – 6-10-8 – 24 LSSU – Blaine Lacher 24

Penalties: Maine 5-10; LSSU 6-12 Power Plays: Maine 1 for 3; LSSU 1 for 2

Most Outstanding Player: Jim Montgomery (Maine)

1995 NCAA CHAMPIONSHIP GAME

April 1, 1995 · Providence Civic Center · Providence, R.I.

	1	2	3	<u> </u>
Boston University	1	2	3	6
Maine	0	1	1	2

First Period:

BU – Steve Thornton (unassisted), 14:57 (PP)

Second Period:

BU – Chris O'Sullivan (Thornton, Grier), 7:27 BU – Jacques Joubert (Linna, Prendergast), 9:15 (PP) Maine – Tim Lovell (Frenette, Thompson), 14:51

Third Period:

Maine – Trevor Roenick (Rodrigue, Tory), 0:31 (PP) BU – Mike Sylvia (Bates, Pandolfo), 5:23 BU – Chris O'Sullivan (Brennan, Grier), 8:30 (PP) BU – Bob Lachance (Thornton), 18:47 (SH)

Shots on Goal: Saves:

BU - 11-14-14 - 39 BU - Tom Noble 21 Maine - 9-5-9 - 23 Maine - Blair Allison 33

Penalties: BU 10-20; Maine 6-12 Power Plays: BU 3 for 4; Maine 1 for 8

Most Outstanding Player: Chris O'Sullivan (BU)

1999 NCAA CHAMPIONSHIP GAME

April 3, 1999 · Arrowhead Pond · Anaheim, Calif.

	1_	2	3	ОТ	_ F
Maine	1	1	0	1	3
New Hampshire	0	1	1	0	2

First Period:

Maine – Ben Guite (Vitorino, Kerluke), 15:47 (PP)

Second Period:

Maine – Niko Dimitrakos (Cullen, Metcalf), 4:10 UNH – Darren Haydar (Souza, Conklin), 15:58

Third Period:

UNH - Mike Souza (Krog, Haydar), 3:33

Overtime:

Maine - Marcus Gustafsson (Larose), 10:50

Shots on Goal: Saves:

Maine – 12-11-7-9 – 36 Maine – Alfie Michaud 46 UNH – 16-19-8-5 – 48 UNH – Ty Conklin 36

Penalties: Maine 8-16; UNH 9-26 Power Plays: Maine 1 for 7; UNH 0 for 7

Most Outstanding Player: Alfie Michaud (Maine)

2001 NCAA CHAMPIONSHIP GAME

April 7, 2001 · Pepsi Arena · Albany, NY

	<u>1</u>	2	<u>3</u>	<u> </u>	<u>_</u> F	
Boston College	0	2	0	1	3	
North Dakota	0	0	2	0	2	

First Period:

No scoring

Second Period:

BC – Chuck Kobasew (Giuliano), 5:26 (PP) BC – Mike Lephart (Forrest, Allen), 8:50

Third Period:

UND – Tim Skarperud (Roche, Lundbohm), 16:18 (PP) UND – Wes Dorey (Schneekloth, Lundbohm), 19:24

Overtime:

BC - Krys Kolanos (Voce, Kobasew), 4:43

Shots on Goal: Saves:

BC – 9-12-7-3 – 31 BC – Scott Clemmensen 35 UND – 9-9-16-3 – 37 UND – Karl Goehring 28

Penalties: BC 7-14; UND 7-14 Power Plays: BC 1 for 7; UND 1 for 7

Most Outstanding Player: Chuck Kobasew (BC)

2008 NCAA CHAMPIONSHIP GAME

APRIL 12, 2008 · PEPSI CENTER · DENVER, COLO.

	1	2	3	F
Boston College	0	3	1	4
Notre Dame	0	1	0	1

First Period:

No Goals

Second Period:

BC - Nathan Gerbe (Gibbons, Smith), 2:23 BC - Nathan Gerbe (Smith, Bertram), 5:37 BC - Joe Whitney (Gerbe, Ferriero), 8:11 ND - Kevin Deeth (Lawson, Cole), 9:07

Third Period:

BC - Ben Smith (Gerbe, Gibbons), 5:31

Shots on Goal: Saves:

BC - 7-11-5 - 23 BC - John Muse 20 ND - 5-8-8 - 21 ND - Jordan Pearce 19

Penalties: BC 8-16; ND 5-10 Power Plays: BC 2 for 5; ND 0 for 8

Most Outstanding Player: Nathan Gerbe (BC)

2009 NCAA CHAMPIONSHIP GAME

April 11, 2009 · Verizon Center · Washington, D.C.

	1_	2	3	ОТ	F
Miami	1	2	0	0	3
Boston Univeristy	1	0	2	1	4

First Period:

BU -- Chris Connolly (Warsofsky, Gryba), 15:15

Second Period:

MIA -- Gary Steffes (Miele, Palmer), 2:01

Third Period:

MIA -- Tommy Wingels (Camper), 12:31 MIA -- Trent Vogelhuber (Kaufman), 15:52 BU -- Zach Cohen (Bonino, Brandon Yip), 19:00 BU -- Nick Bonino (Gilroy, Higgins), 19:42

Overtime:

BU -- Colby Cohen (Shattenkirk, Connolly), 11:47

Shots on Goal: Saves:

MIA – 10-9-9-4 – 32 MIA – Cody Reichard- 28 BU – 9-7-7-9 – 32 BU – Kieran Millan- 29

Penalties: Miami 3-6; BU 8-16 Power Plays: Miami 0-7; BU 0-2

Most Outstanding Player: Colby Cohen (BU)

2010 NCAA CHAMPIONSHIP GAME April 10, 2010 • Ford Field • Detroit, Mich.

	1_	2	3	F
Boston College	1	0	4	5
Wisconsin	0	0	0	0

First Period:

BC - Ben Smith (S. Whitney, J. Whitney), 12:57

Second Period:

No Scoring

Third Period:

BC - Cam Atkinson (J. Whitney, Gibbons), 1:38 BC - Jimmy Hayes (Hayes, Samuelsson), 3:40 BC - Cam Atkinson (Gibbons, J. Whitney), 7:20 BC - Matt Price (unassisted), 15:29

Shots on Goal: Saves:

BC - 12-6-8 - 26 BC - John Muse 20

WIS - 5-9-6 - 20 WIS - Scott Gudmandson 21

Penalties: BC 4-8; WIS 6-12 Power Plays: BC 2-5; WIS 0-3

Most Outstanding Player: Ben Smith (BC)

2012 NCAA CHAMPIONSHIP GAME

April 7, 2012 · Tampa Bay Times Forum · Tampa, Fla.

	<u>1</u>	2	3	F
Ferris State	1	0	0	1
Boston College	2	0	2	4

First Period:

BC - Steven Whitney - 15 (Almeida), 3:18 FSU- Garrett Thompson - 11 (Huff, Ouellette), 5:19 BC- Paul Carey - 18 (Dumoulin, Mullane), 10:33 (PP)

Second Period:

No Scoring

Third Period:

BC- Johnny Gaudreau - 21 (Hayes, Wey), 16:58 BC- Steven Whitney- 16 (Arnold), 18:57

Shots on Goal: Saves:

FSU - 7-15-6 - 28 FSU - Taylor Nelson 33 BC - 8-14-15 - 37 BC - Parker Milner 27

Penalties: FSU 4-8; BC 5-10 Power Plays: FSU 0-4; BC 1-3

Most Outstanding Player: Parker Milner (BC)

2015 NCAA CHAMPIONSHIP GAME

April 11, 2015 • TD Garden • Boston, Mass.

	1	2	3	<u> </u>
Providence	1	1	2	4
Boston University	2	1	0	3

First Period:

PC - Anthony Florentino (Acciari, Luke), 9:25

BU - Ahti Oksanen, 12:50

BU - Danny O'Regan (Eichel), 12:54

Second Period:

PC - Mark Jankowski (Mingoia, Mauermann), 4:29 (PP)

BU - Cason Hohmann (Oksanen), 11:36

Third Period:

PC - Tom Parisi, 11:24

PC - Brandon Tanev (Rooney), 13:43

Shots on Goal: Saves:

Penalties: Providence 1-2; BU 3-6

Power Plays: Providence 1 for 3; BU 0 for 1

Most Outstanding Player: Jon Gillies (Providence)